18. TEST PHOTOGRAPHS

See following Attached Pages for setup photographs.

FCC ID: ZNFX220PM	HAC (RF EMISSIONS) TEST REPORT		Approved by: Quality Manager	
Filename:	Test Dates:	DUT Type:		Page 82 of 84
1M1809240182-01.ZNF	10/01/2018 - 10/05/2018	Portable Handset		Page 62 01 64




Figure 18-1
Ear Reference Point HAC Phantom Alignment



Figure 18-2 HAC Phantom Plane Alignment

FCC ID: ZNFX220PM	HAC (RF EMISSIONS) TEST REPORT		① LG	Approved by: Quality Manager
Filename:	Test Dates:	DUT Type:		Page 83 of 84
1M1809240182-01.ZNF	10/01/2018 - 10/05/2018	Portable Handset		Fage 63 01 64

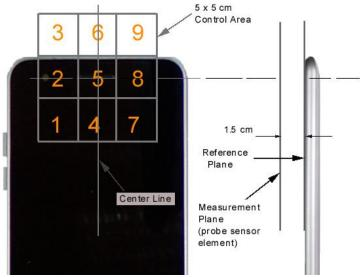


Figure 18-3 5x5 Scan grid above WD (Acoustic Centered Scan area pictured)




Figure 18-4 E-Field WD Scan overlay (T-Coil Centered Scan area pictured)

FCC ID: ZNFX220PM	HAC (RF EMISSIONS) TEST REPORT		LG	Approved by: Quality Manager
Filename:	Test Dates:	DUT Type:		Page 84 of 84
1M1809240182-01.ZNF	10/01/2018 - 10/05/2018	Portable Handset		Fage 64 01 64