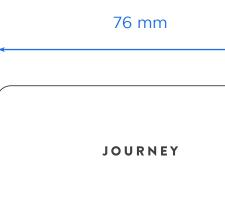
FRONT PAGE

LAST PAGE

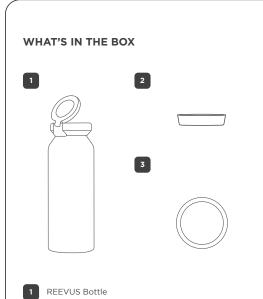


Meet your REEVUS

journeyofficial.com

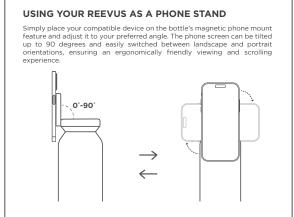
ШШ

38

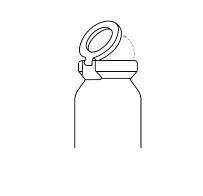




SPECIFICATIONS Diameter: 80mm (3.15in) Height: 206mm (8.11in) Volume: 700ml (24oz) Material: Stainless steel bottle, ABS + zinc alloy lid

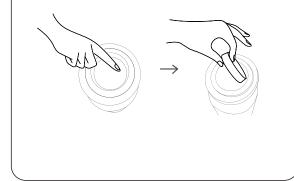


CARRY LOOP Conveniently carry your REEVUS anywhere using the magnetic phone mount which doubles as a carry loop.





Detach your bottle's LOC8 Finder by pressing down on the indicated point. The LOC8 Finder will lift, allowing it to be removed from the lid. Simply place the LOC8 Finder back into the lid's LOC8 Finder pocket and it will magnetically snap back into place.



CHARGING YOUR DETACHABLE LOC8 FINDER

To charge your REEVUS's detachable LOC8 Finder, place the LOC8 Finder on a wireless charging pad. The detachable LOC8 Finder is compatible with most wireless chargers that deliver 2.5W or more.



Your detachable LOC8 Finder includes a long-life rechargeable battery, lasting up to 2 months on a full charge.

USING YOUR REEVUS WATER BOTTLE

Do not microwave or expose the bottle to high levels of heat.

Do not overfill when storing hot beverages.

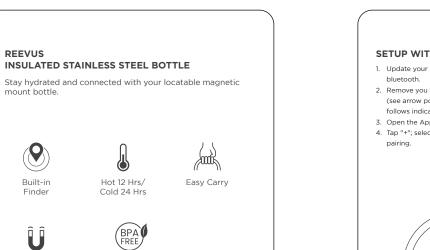
Ensure components are dry before storage.


Clean before use.

To avoid pressure build up and potential injury or damage to the bottle, do not store acidic or carbonated drinks.

Do not store perishable food for long periods of time before consumption.

The REEVUS bottle is dishwasher safe. Remove the detachable LOC8 Finder and hand wash the lid in soapy water after use.





n "Find M	y" app, tap "Ite	ms".		
	Items			+
	λλ		::	٢
	People	Devices	Items	Me

4. To find a nearby item, tap "Play Sound" and listen for a chime. 5. For distant items, click "Directions". Open Maps to navigate to the last-known location.

REEVUS	8
Now	-

USE LOST MODE

1. If you can't find your Bottle, enable Lost Mode. This will trigger Find My App notifications when your Bottle is nearby. 2. Tap "Continue".


3. Follow the on-screen steps to finish setting up Lost Mode.

'Your detachable LOC8 Finder will stay linked to your Apple ID, unless you unpair it. 'If someone finds your item while it is in Lost Mode, they can use their iPhone or any NFC-capable device to reach you.

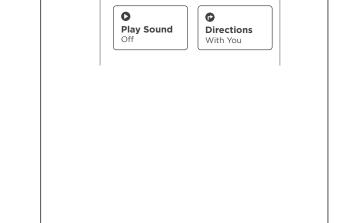
TROUBLESHOOTING


This device can be reset if you have trouble pairing the detachable LOC8 Finder with your iPhone, or if you want to unpair it and give it to someone else.

- To reset:
- 1. Hold down the button for 10 seconds. 2. Release the button when you hear the ringtone sound five times. 3. You can repeat this step in "SETUP WITH APPLE'S FIND MY APP" to
- pair the detachable tracker with your iPhone.



BPA Free





COMPLIANCE STATEMENTS

AU COMPLIANCE

WARNINGS

FCC Compliance Statement

Adjustable

Magnetic

This device complies with Part 15 of the FCC Rules. Operation is subject to the following two conditions: (1) this device may not cause harmful interference, and (2) this device must accept any interference received, including interference that may cause undesired operation. Changes or modifications not expressly approved by the party responsible for compliance could void the user's authority to operate the equipment. This equipment has been tested and found to comply with the limits for a Class B digital device, pursuant to Part 15 of the FCC Rules. These limits are designed to provide reasonable protection against harmful interference in a residential installation. This equipment generates, uses and can radiate radio frequency energy and, if not installed and used in accordance with the instructions, may cause harmful interference to radio communications. However, there is no guarantee that interference will not occur in a particular installation. undesired operation. installation. If this equipment does cause harmful interference to radio or television

reception, which can be determined by turning the equipment of and on, the user is encouraged to try to correct the interference by one or more of the following measures: · Reorient or relocate the receiving antenna.

Increase the separation between the equipment and receiver.
Connect the equipment into an outlet on a circuit different from that to which the receiver is connected. • Consult the dealer or an experienced radio/TV technician for help.

FCC Radiation Exposure statement

The device has been evaluated to meet general RF exposure requirement. The device can be used in portable exposure condition without restriction.

Responsible Party - U.S. Contact Information ALOGIC USA LLC 37524 Marsten DR, Newark CA 94560, USA

EU Declaration of Conformity

Hereby, ALOGIC Corporation declares that this product is in compliance with Directive 2014/53/EU. The full text of the EU declaration of conformity is available at the following Internet address by clicking on the Compliance Documentation link: journeyofficial.com

Innovation, Science and Economic Development Canada Statement (ISED)

This device complies with RSS-216 of the Industry Canada Rules. Operation is subject to the following two conditions:

1) This device may not cause interference.

This device must accept any interference, including interference that may cause undesired operation of the device.

Radiation Exposure Statement: The product complies with the Canada portable RF Exposure limit set forth for an uncontrolled environment and is safe for intended operation as described in this manual. Further RF exposure reduction can be achieved if the product can be kept as far as possible from the user's body or the device is set to a lower output power if such a function is available.

This digital apparatus complies with CAN ICES-003(B)/NMB-003 (B).

Declaration d'Innovation, Sciences et Developpement economique Canada (ISDE)

L'emetteur/recepteur exempt de licence contenu dans le present appareil est conforme aux CNR d'Innovation, Sciences et Developpement economique Canada applicables aux appareils radio exempts de licence. L'exploitation est autorisee aux deux conditions suivantes:

1) L'appareil ne doit pas produire de brouillage;

L'appareil doit accepter tout brouillage radioelectrique subi, meme si le brouillage est susceptible d'en compromettre le fonctionnement.

Déclaration d'exposition aux radiations: Le produit est conforme a la limite d'exposition aux RF portables au Canada établie pour un environnement non controle et est sans danger pour le fonctionnement prevu tel que decrit dans ce manuel. Une reduction supplementaire de l'exposition aux RF peut etre obtenue si le produit peut etre maintenu aussi loin que possible du corps de l'utilisateur ou si l'appareil est regle sur une valeur inferieure, puissance de sortie si une telle fonction est disponible.

Ce peripherique numerique est conforme a la norme CAN ICES-003(B)/NMB-003 (B).

AUSTRALIAN WARRANTY

Warranty Period 12 Months

Warranty Terms ALOGIC Corporation Pty Ltd warrants this product to be free from defects in materia workmanship for the warranty period stated above from the date of purchase, pro-product is used in accordance with the accompanying recommendations and ins

Exclusions This warranty no longer applies where any defect results from alteration, accident, misuse, abuse or neglect of the product.

How to Make a Claim Please retain your receipt as proof of purchase and return the product with the receipt to your place of purchase to make a warranty claim.

This warranty is in addition to your rights under the Australian Consumer Law.

Our goods come with guarantees that cannot be excluded under the Australian Consumer Law. Over goods come with guarantees that cannot be excluded under the Australian Consumer Law. You are entitled to a replacement or refund for a major failure and compensation for any other reasonably foreseeable loss or damage. You are also entitled to have the goods repaired or replaced if the goods fail to be of acceptable quality and the failure does not amount to a major failure.

For New Zealand customers, this warranty is in addition to statutory rights under New Zealand legislation.

ALOGIC Corporation Pty Ltd Level 14, 140 William St Melbourne VIC Australia 3000 1300 760 989

WARNINGS

Avoid exposing the detachable LOC8 Finder to extreme conditions that may affect its functionality.

Keep your wallet away from all heat and fire sources, including heating equipment, heaters, ovens, open flames, and direct sunlight.

Do not attempt to repair or disassemble the detachable LOC8 Finder yourself. Any unauthorized modification may result in damage or malfunction.

Avoid using or storing the detachable LOC8 Finder in environments with high humidity or temperatures exceeding 60°C (140°C). This helps prevent potential failures.

Minimise environmental harm by disposing of detachable LOC8 Finder in adherence with your local government's regulations on waste disposal.

To use the Apple Find My app to locate this item, the latest version of iOS, iPadOS, or macOS is recommended. The Find items app on Apple Watch requires the latest version of watchOS.

Use of the Works with Apple badge means that a product has been designed to work specifically with the technology identified in the badge and has been certified by the product manufacturer to meet Apple Find My network product specifications and requirements.

Apple is not responsible for the operation of this device or use of this product or its compliance with safety and regulatory standards.

Apple, Apple Find My, Apple Watch, Find My, iPhone, iPad, iPadOS, Mac, macOS and watchOS are trademarks of Apple Inc. IOS is a trademark or registered trademark of Cisco in the U.S. and other countries and is used under license.