

1. Photographs of Conducted Emissions Test Configuration



FRONT VIEW






2. Photographs of Radiated Emissions Test Configuration

Test Configuration: 30MHz~1GHz / Test Mode: Mode 1




FRONT VIEW






Test Configuration: Above 1GHz

Test Mode: Mode 1




FRONT VIEW





Test Mode: Mode 2



FRONT VIEW

