FCC ID: W6UOLRCBRSM2

SOLID CO., LTD



Section 1. Test Setup Photos

1.1 Conducted Antenna Port Test Setup



Figure 1 –Test setup – conducted antenna port tests



1.2 Radiated emissions test setup




Figure 2 - Radiated emissions below 1 GHz (0.03 – 1 GHz), front view.




Figure 3 - Radiated emissions below 1 GHz (0.03 – 1 GHz), rear view.

SOLID O-RAN ORU CBRS

FCC ID: W6UOLRCBRSM2

SOLID CO., LTD






Figure 4 - Radiated emissions above 1 GHz, front view.




Figure 5 - Radiated emissions above 1 GHz, rear view.