


JQA File No. : KL80140820R Issue Date : April 14, 2015 Model No. : SH-03G FCC ID : APYHRO00217

Standard : CFR 47 FCC Rules and Regulations Part 15


Page 157 of 161

## 7.8 Test Setup Photograph

## 7.8.1 Unwanted Radiated Emission



 $- Front \, View-$ 




-Rear View -

Photograph present configuration with maximum emission




Standard : CFR 47 FCC Rules and Regulations Part 15

Page 158 of 161



-X axis -




-Y axis -



Standard : CFR 47 FCC Rules and Regulations Part 15

Page 159 of 161



-Z axis-




JQA File No. : KL80140820R Issue Date : April 14, 2015 Model No. : SH-03G FCC ID : APYHRO00217

Standard : CFR 47 FCC Rules and Regulations Part 15

Page 160 of 161

## 7.8.2 AC Powerline Conducted Emission



- Front View -



-Side View-

Photograph present configuration with maximum emission



JQA File No. : KL80140820R Issue Date : April 14, 2015 Model No. : SH-03G FCC ID : APYHRO00217

Standard : CFR 47 FCC Rules and Regulations Part 15

Page 161 of 161

## 7.8.3 Dynamic Frequency Selection

