

Part 15E Test Setup Photographs

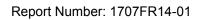
Conducted Emissions Test Configuration:





Rear View _ AC Adapter : WA-12M12R








Front View _ PoE Adapter : ZZU1588-040480



Rear View _PoE Adapter : ZZU1588-040480









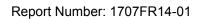
Radiated Emissions Test Configuration:

Below 1GHz _ Front View

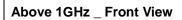



Below 1GHz _ Rear View











Above 1GHz _ Rear View

