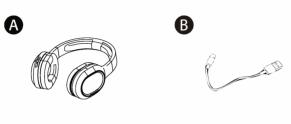


WIRELESS HEADPHONES



USER GUIDE

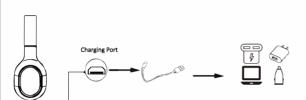
What's in the box?

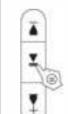


- Quick Start warranty card Guide
- A. 1 pair wireless headphones
- B. 1 micro USB charging cable
- C. 1 quick start quide & warranty card

Initial Setup

1. Use the included micro USB charging cable to connect your headphones to a power source and charge your device for 1-2 hours.





- 2. Once your headphones are fully charged, press and hold the POWER button for 2 seconds until the indicator light blinks red and blue. Your headphones are now in pairing mode.
- 3. On your smartphone or tablet, search for the Bluetooth® device named "INHP1447" and tap to connect. A blinking blue indicator light will confirm successful pairing.

Press & Hold to Power On

Button Functions



PREVIOUS/VOLUME-

Press once to play the previous track. Press and hold for 2 seconds to decrease volume.



Press and hold for 2 seconds to turn on your device. Press and hold for 2 seconds to turn off your device. Press once to PLAY. Press again to PAUSE.



NEXT/VOLUME+ Press once to play the next track. Press and hold for 2 seconds to increase volume.

Answering Phone Calls

PREVIOUS/VOLUME-Press once to play the previous track.

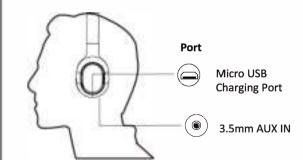


Press once to answer a call. Press again to hang up Press and hold to reject a call. Press 2X to call back the last call.



NEXT/VOLUME+

Press once to play the next track.







Bluetooth® Pairing After initial Bluetooth® pairing, your headphones will automatically connect to the previously paired device when turned on. To pair your headphones to a new device: 1. Disable Bluetooth ® on your previously connected device. 2. Press the POWER button on your headphones for 2 seconds to enter Bluetooth® pairing mode. The LED light on your headphones will blink red and blue, indicating that pairing mode is active. 3. On the new device you wish to pair search for the Bluetooth® device named"INHP1447" and tap to connect. A blinking blue light will confirm Press & hold successful pairing. for Bluetooth® Pairing

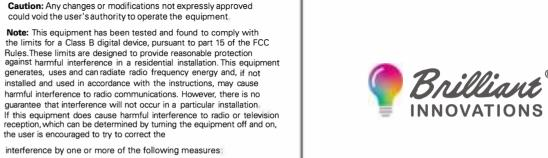
INHP1447GR Bluetooth® Bluetooth® 5.3 **Speaker Rated Output Power** 15 mW 16 ohms Impedance Sensitivity 100 dB+/-3 dB Frequency Response 20 Hz-20 kHz Play Time 10 hours (50% volume) Power Charge 2 hours Battery Rechargeable Lithium-ion 3.7 V. 200 mAh Microphone Built-in Transmission Distance 32.8 ft (10 meters) WARNING: Listening to loud audio for extended periods of time may damage your hearing permanently.

The Specs

Territory: United States/Canada LIMITED WARRANTY TO ORIGINAL CONSUMER This product (including any accessories included in the original packaging) as supplied and distributed new by an authorized retailer is warranted by MCG Innovation Inc. to the original consumer purchaser against defects in materials and workmanship ("Warranty") as follows: To obtain warranty service: Visit our website at WWW.MCGINNOVATIONS.COM Click on Product Support Select the **Brand** of your device • Select **Service Request** and fill out the form to begin vour inquiry Your product will be repaired or replaced, at our option, for the same or similar model of equa value if examination by the service center determines this product is defective. Products received damaged as a result of shipping will require you to file a claim with the carrier. Warranty service not provided This warranty does not cover damage resulting from accident, misuse, abuse, improper installation or operation, lack of reasonable care, unauthorized modification including software modifications such as the installation of custom firmware. This warranty is voided in the even any unauthorized person opens, alters or repairs this product. All products being returned to the authorized service center for repair must be suitably packaged.

Warranty Information

90-day Limited Warranty



FCC Information

This device complies with Part 15 of the FCC Rules...

- Regrient or relocate the receiving antenna.

to which the receiver is connected.

Radiation Exposure Information

- Increase the separation between the equipment and receiver.

- Connect the equipment into an outlet on a circuit different from that

This device complies with Part 15 of the FCC Rules. Operation is subject

to the following two conditions: (1) This device may not cause harmful

interference, and (2) this device must accept any interference received,

This device has been evaluated to meet general RF exposure requirements.

The device can be used in portable exposure conditions without restriction

- Consult the dealer or an experienced radio/TV technician for help.

including interference that may cause undesired operation

BRILLIANT INNOVATIONS® NAME AND LOGO ARE REGISTERED TRADEMARKS OF MCG INNOVATIONS INC. MANUFACTURED AND MARKETED UNDER LICENSE

©2023 ALL RIGHTS RESERVED. WWW.MCGINNOVATIONS.COM MADE IN CHINA

MARNING: CANCER AND REPRODUCTIVE HARM -

WWW P65WARNINGS CA GOV