

## PHOTOGRAPHS OF THE TEST CONFIGURATION

Radiated Emission Test (Above 1GHz)

























Conducted Emission Test (Test Mode A)





Conducted Emission Test (Test Mode B)






## **DFS** Test


Test results demonstrating Master links with Client on a test frequency.

For Master setup





## For Slave without radar detection setup





## Multi-Antenna Systems Directional Gain Measurement

