16. TEST SETUP PHOTOGRAPHS

FCC ID: ZNFX510WM	POTEST.	HAC (T-COIL) TEST REPORT	LG	Approved by: Quality Manager
Filename:	Test Dates:	DUT Type:		Page 65 of 67
1M1805100104-09-R1.ZNF	06/02/2018 - 06/06/2018	Portable Handset		




Figure 16-1
Test Setup for Wireless Device





Figure 16-2
Test Setup for Wireless Device

FCC ID: ZNFX510WM	POTEST VENCINEERING LADRATORY, INC.	HAC (T-COIL) TEST REPORT	C LG	Approved by: Quality Manager
Filename:	Test Dates:	DUT Type:		Page 66 of 67
1M1805100104-09-R1.ZNF	06/02/2018 - 06/06/2018	Portable Handset		



Axial Radial (Transverse) Figure 16-3

T-Coil Scan Overlay Magnetic Field Distributions

Note: Final measurement locations are indicated by a cursor on the contour plots.

FCC ID: ZNFX510WM	POTEST VINCIBLESING LADERTORY, INC.	HAC (T-COIL) TEST REPORT	1 LG	Approved by: Quality Manager
Filename:	Test Dates:	DUT Type:		Page 67 of 67
1M1805100104-09-R1.ZNF	06/02/2018 - 06/06/2018	Portable Handset		

© 2018 PCTEST Engineering Laboratory, Inc.

REV 3.2.M