
EUT Position: X-axis



EUT Position: Y-axis




EUT Position: Z-axis




Test Setup Photo of Radiated Measurement $(0.009 \sim 30 MHz)$



Test Setup Photo of Radiated Measurement (below 1000MHz)



Test Setup Photo of Radiated Measurement (Above 1000MHz)



Test Setup Photo for AC Conducted Emissions



