

JQA File No. : KL80140407 Issue Date : October 22, 2014 Model No. : 402SH FCC ID : APYHRO00213

Standard : CFR 47 FCC Rules and Regulations Part 15


Page 67 of 70

7.10 Test Setup (Photographs)

7.10.1 AC Powerline Conducted Emission



 $- Front \, View -$



 $-\operatorname{Side}\operatorname{View}-$

Photograph present configuration with maximum emission




JQA File No. : KL80140407 Issue Date : October 22, 2014 Model No. : 402SH FCC ID : APYHRO00213


Standard : CFR 47 FCC Rules and Regulations Part 15

Page 68 of 70

7.10.2 Radiated Emission



- Front View-



-Rear View -


Photograph present configuration with maximum emission




JQA File No. : KL80140407 Issue Date : October 22, 2014 Model No. : 402SH FCC ID : APYHRO00213

Standard : CFR 47 FCC Rules and Regulations Part 15

Page 69 of 70



-Xaxis-




-Yaxis-



JQA File No. : KL80140407 Issue Date : October 22, 2014 Model No. : 402SH FCC ID : APYHRO00213

Standard : CFR 47 FCC Rules and Regulations Part 15

Page 70 of 70



-Z axis-