


Standard : CFR 47 FCC Rules and Regulations Part 24


Page 44 of 45

7.9 Test Setup (Photographs)

Radiated Emission



-X-axis-




-Y-axis-



JQA File No. : KL80160047R Issue Date : June 8, 2016 Model No. : 507SH FCC ID : APYHRO00237

Standard : CFR 47 FCC Rules and Regulations Part 24

Page 45 of 45



-Z-axis-

Photograph present configuration with maximum emission

The EUT position of the maximum emission at Horizontal Polarization is X-axis. The EUT position of the maximum emission at Vertical Polarization is Y-axis.