### **EXHIBIT D - TEST SETUP PHOTOGRAPHS**

For Adapter 1

**Conducted Emissions - Front View** 



**Conducted Emissions - Side View** 



# For Adapter 2

### **Conducted Emissions - Front View**



**Conducted Emissions - Side View** 





# For Adapter 3

### **Conducted Emissions - Front View**



**Conducted Emissions - Side View** 






Radiated Emissions View (Below 30MHz)

Radiated Emissions View (Below 1 GHz)





Radiated Emissions View (1-18 GHz)

Radiated Emissions View (18-20 GHz)

