

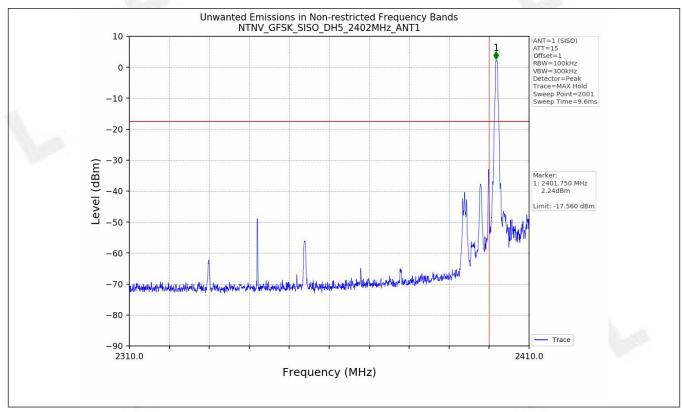
## 6. Unwanted Emissions in Non-restricted Frequency Bands

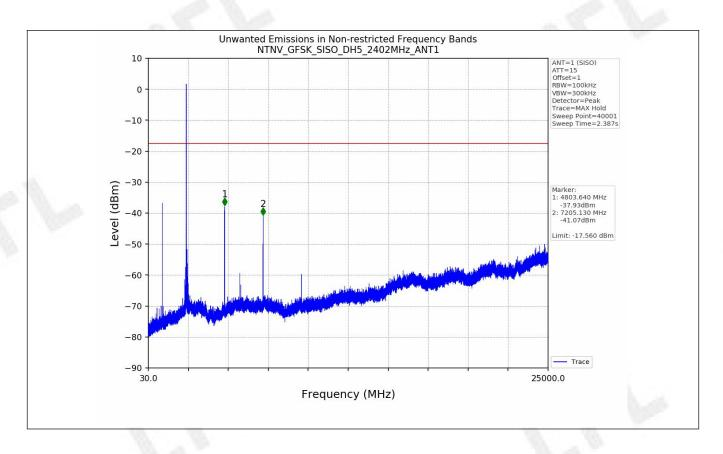
## 6.1 Test Result

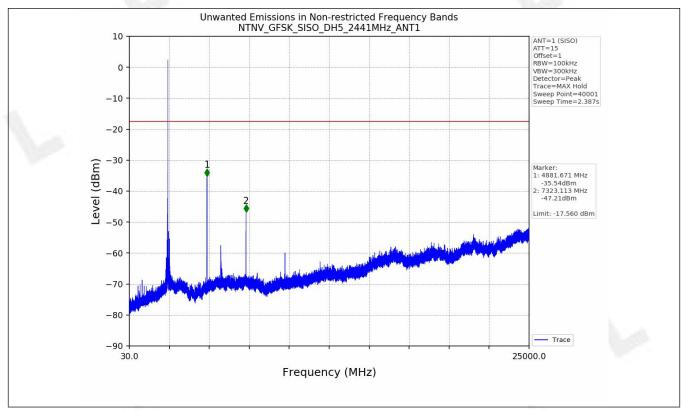
Test Mode	Frequency (MHz)	TX Type	ANT No.	Spurious Conducted Emission (dBm)	Limits (dBm)	Verdict
GFSK	2402	SISO	1	Refer to test graph	-17.56	PASS
	2441	SISO	1	Refer to test graph	-17.56	PASS
	2480	SISO	1	Refer to test graph	-17.56	PASS
	Hopping	SISO	1	Refer to test graph	-17.56	PASS
Pi/4DQPSK	2402	SISO	1	Refer to test graph	-17.44	PASS
	2441	SISO	1	Refer to test graph	-17.44	PASS
	2480	SISO	1	Refer to test graph	-17.44	PASS
	Hopping	SISO	1	Refer to test graph	-17.44	PASS
8DPSK	2402	SISO	1	Refer to test graph	-17.43	PASS
	2441	SISO	1	Refer to test graph	-17.43	PASS
	2480	SISO	1	Refer to test graph	-17.43	PASS
	Hopping	SISO	1	Refer to test graph	-17.43	PASS

## 6.2 Test Graph

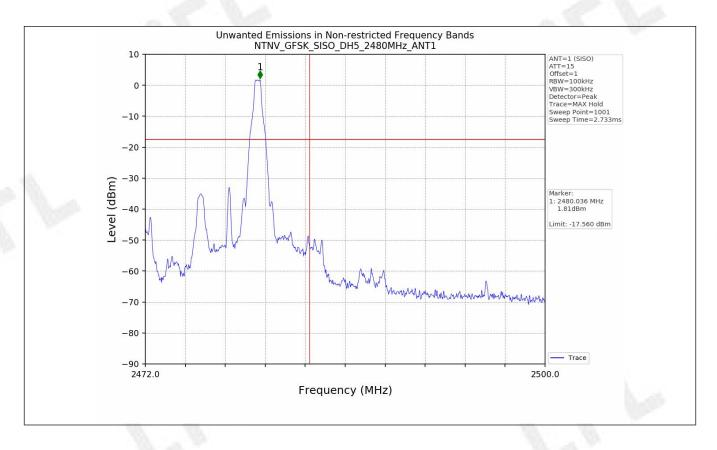


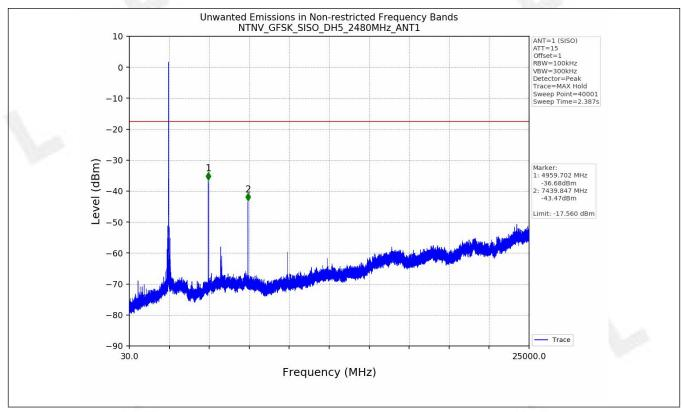


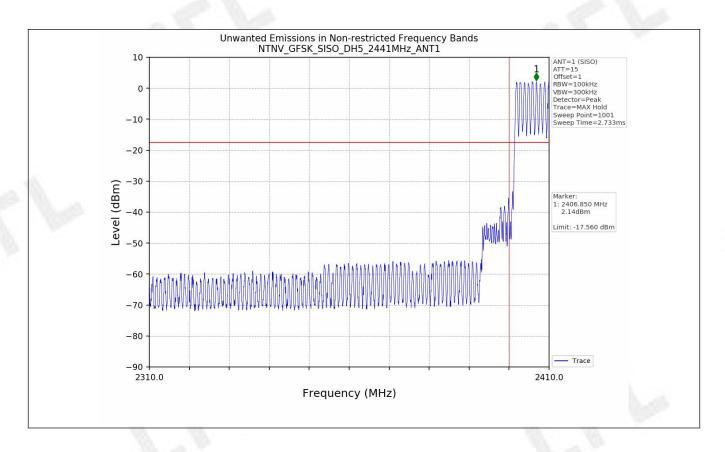


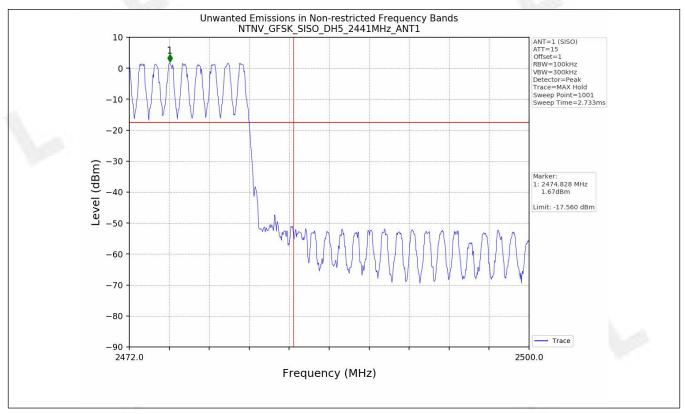


V1.0









Report No.: CTL2107282091-WF

