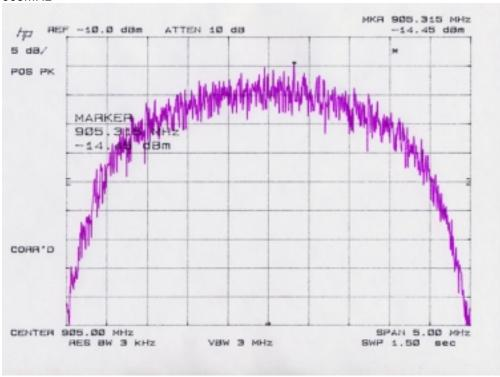


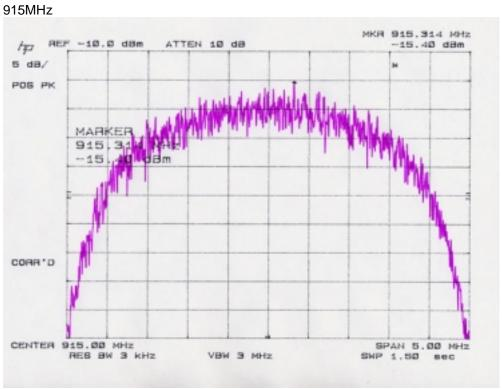
## EUM3005 Power Spectral Density

The following plots show the power spectral density for the EUM3005 on low, mid and high channels measured using average power measurements as described in option 2 of the new DTS guidelines for the power spectral density and RMS Output power.

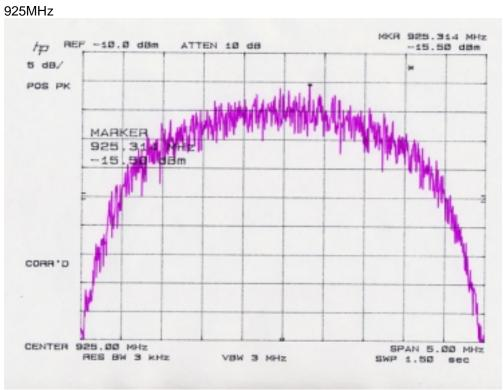
## 905MHz



With 21.4dB cable loss, peak power is 6.95dBm



With 21.4dB cable loss, peak power is 6dBm



With 21.4dB cable loss, peak power is 5.9dBm.