ANTENNA DATA SHEET

Product Name:	2.4GHz Antenna				
Part Number:	LJW01-17091602-R0A				
Write By :	Huxuwen				
Issued Date:	2021-04-08				

REV	MODIFIED DESCRIPTION	DATE	REMARK
V1.0	Initial Draft Release	2021/04/08	

Shenzhen Lejin radio frequency technology Co., LTD

Index

1.	Cover
2.	Index · · · · · · · · · · · · · · · · · · ·
3.	Product Specification • • • • • • • • • • • • • • • • • • •
4.	Test Equipment & Conditions • • • • • • • • • • • • • • • • • • •
5.	Test Report • • • • • • • • • • • • • • • • • • •
6.	Reliability Test • • • • • • • • • • • • • • • • • • •
7.	Assemble type • • • • • • • • • • • • • • • • • • •
8.	Product Drawing • • • • • • • • • • • • • • • • • • •

3. Product Specification

A. Electrical Characteristics					
Frequency	2400MHz ~2500 MHz				
VSWR	<2.0				
Efficiency	>40%				
Impedance	50Ohm				
Polarization	Linear				
Peak Gain	1.79dBi				
B. Material & Mechanical Characteristics					
Material of Radiator Metal					
Cable Type	N/A				
Connector Type	N/A				
Dimension	19.0*3.50*3.75(H)mm				
C. Environmental					
Operation Temperature	- 20 °C ~ + 70 °C				
Storage Temperature	- 30 °C ~ + 85 °C				
Humidity	40%~95%				

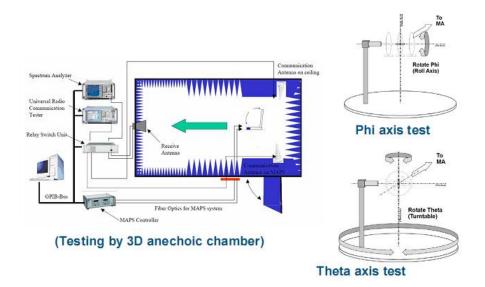
4.Test Equipment & Conditions

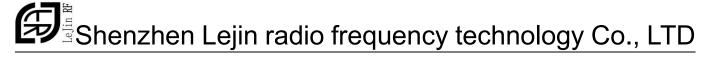
1.Network Analyzers Agilent 8753D/5071C

2.HSPA and LTE protocol test set R&S CMW500 -PT

3.Communications Test Set Agilent 8960

4.3D Chamber Test System





5.Test Report

5.1 Voltage Standing Wave Ratio(VSWR).

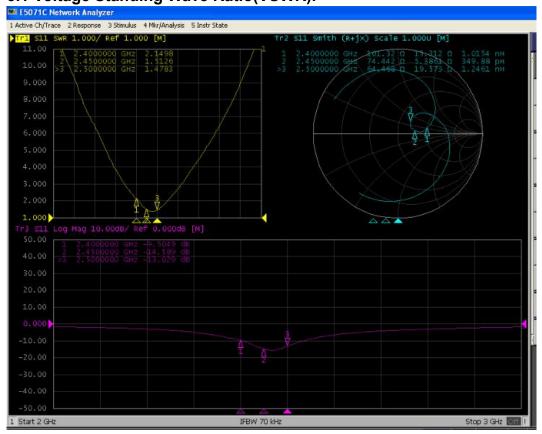
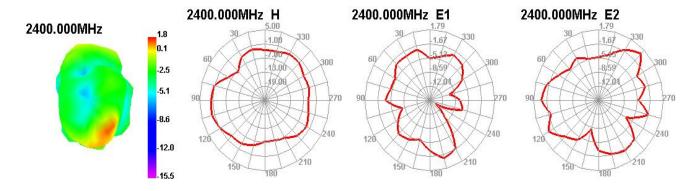


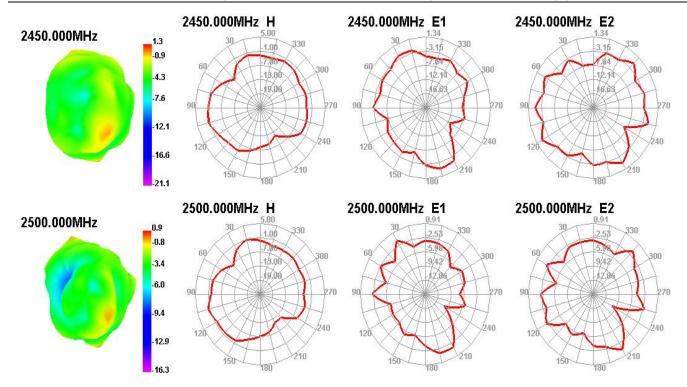
Chart 2 VSWR

5.2 Efficient and gain.

Passive	Freq(MHz)	2400	2410	2420	2430	2440	2450	2460	2470	2480	2490	2500
Test For WIFI	Effi(%)	42.62	46.84	51.47	55.07	53.54	48.06	51.80	49.38	44.21	42.77	40.64
	Gain(dBi)	1.47	1.44	1.56	1.65	1.54	1.79	1.62	1.59	1.62	1.37	0.36

5.3 Radiation pattern.





6.Reliability Test

	Test Item Test condition		Equipment	Specification	Result
1	Lect	Temperature: -30°C , Time:48hrs Test condition: Placing antenna in a Low/High Temperature Chamber, keep the temp is 25 $^{\circ}\text{C}$ and humidity is 65% for one hour, then step-down the temp. to -30°C in one hour, store antenna for44 hours; step-up temp to 25°C ,test antenna after 2 hours.	Temp.&Hu mi. Tester	No material deformation is allowed. Electronic Performance is ok.	PASS
2	Humid Storage	Temperature: 85°C Humidity: 85% RH Time:48hrs Test condition: Placing antenna in a Low/High Temperature Chamber, keep the temp is 25°C and humidity is 65% for one hour, then step-up the temp. to 80°C and the humidity up to 85% in one hour, store antenna for 44 hours; step-down tempto 25°C ,test antenna after 2 hours.	Temp.&Hu mi. Tester	No material deformation is allowed. Electronic Performance is ok.	PASS
3	6 pray Test	Placing antenna in the Salt-Spray Tester ,set the test condition , Temp: $35\pm2^{\circ}$ C Humidity: 85% NaCl salt spray :5 ±1 %.PH value :6.5~7.2 Testtime:24hours	Salt-Spray Tester	No color change No appear rusting	PASS

7.Assemble type(omitted)

8.Product Drawing

