


JQA File No. : KL80160308 Issue Date : August 9, 2016 Model No. : SH-01J FCC ID : APYHRO00240

Standard : CFR 47 FCC Rules and Regulations Part 22


Page 44 of 45

7.9 Test Setup (Photographs)

Radiated Emission



-X-axis-




-Y-axis-



JQA File No. : KL80160308 Issue Date : August 9, 2016 Model No. : SH-01J FCC ID : APYHRO00240

Standard : CFR 47 FCC Rules and Regulations Part 22

Page 45 of 45



-Z-axis-

Photograph present configuration with maximum emission

The EUT position of the maximum emission at Horizontal Polarization is X-axis. The EUT position of the maximum emission at Vertical Polarization is Z-axis.