

Page: 61 / 66 **Report No.:** T180918N02-RP1-2 Rev.: 00

APPENDIX I SETUP PHOTOS

RADIATED EMISSION MEASUREMENT SETUP


Below 1GHz







Page: 62 / 66 **Report No.:** T180918N02-RP1-2 Rev.: 00







Page: 63 / 66 **Report No.:** T180918N02-RP1-2 Rev.: 00

RADIATED RF MEASUREMENT SETUP

Above 1GHz









 Report No.:
 T180918N02-RP1-2
 Page: 64 / 66

 Rev.:
 00



RF CONDUCTED SETUP






Page: 65 / 66 **Report No.:** T180918N02-RP1-2 Rev.: 00

CONDUCTED EMISSION MEASUREMENT SETUP

MODE: LINE







Page: 66 / 66 **Report No.:** T180918N02-RP1-2 Rev.: 00

CONDUCTED EMISSION MEASUREMENT SETUP

MODE: PHONO



