




Photograph 1. Emissions Within the Band $13.553-14.01\,\mathrm{MHz},$ Front View




Photograph 2. Emissions Within the Band 13.553 – 14.01 MHz, Loop Antenna View



Photograph 3. Spurious Emissions, Outside the Bands, Bilog Antenna View



Photograph 4. Spurious Emissions, Outside the Bands, Front View



Photograph 5. Spurious Emissions, Outside the Bands, Loop Antenna View