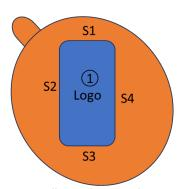


APPENDIX F: DUT ANTENNA DIAGRAM & SAR TEST SETUP PHOTOGRAPHS

FCC ID: BCGA3150	SAR EVALUATION REPORT	Approved by: Technical Manager
DUT Type: Wireless Earbuds		Page 1 of 6





1 BT Antenna Tx/Rx 1. 2.4 GHz BT/BT LE

Right Ear Bud

Head Positions:


- Opposite of Logo Body Worn Positions:
- S1
- S2
- S3
- S4
- Logo

Note: Exact antenna dimensions and separation distances are shown in the Technical Descriptions in the FCC Filing.


Figure F-1
DUT Antenna Locations

FCC ID: BCGA3150	SAR EVALUATION REPORT	Approved by: Technical Manager
DUT Type: Wireless Earbuds		Page 2 of 6






SAR Test Setup Photo 1: Head, Right Earbud, 2 Point, 0 mm




SAR Test Setup Photo 2: Head, Right Earbud, 3 Point, 0 mm

FCC ID: BCGA3150	SAR EVALUATION REPORT	Approved by: Technical Manager
DUT Type: Wireless Earbuds		Page 3 of 6






SAR Test Setup Photo 3: Body-Worn, Right Earbud, Logo, 0 mm




SAR Test Setup Photo 4: Body-Worn, Right Earbud, S1, 0 mm

FCC ID: BCGA3150	SAR EVALUATION REPORT	Approved by: Technical Manager
DUT Type: Wireless Earbuds		Page 4 of 6






SAR Test Setup Photo 5: Body-Worn, Right Earbud, S2, 0 mm



SAR Test Setup Photo 6: Body-Worn, Right Earbud, S3, 0 mm

FCC ID: BCGA3150	SAR EVALUATION REPORT	Approved by: Technical Manager
DUT Type: Wireless Earbuds		Page 5 of 6





SAR Test Setup Photo 7: Body-Worn, Right Earbud, S4, 0 mm

FCC ID: BCGA3150	SAR EVALUATION REPORT	Approved by: Technical Manager
DUT Type: Wireless Earbuds		Page 6 of 6