
## **Photographs of EUT Setup and Antenna Location**

The photographs of EUT and setup for SAR testing are shown as follows.

Report No.: SFBFOK-WTW-P22010278

## <Front Face View>Cell Phone






**Bottom Side** 


| Antenna    | To Top<br>Side<br>(mm) | To Bottom<br>Side<br>(mm) | To Left<br>Side<br>(mm) | To Right<br>Side<br>(mm) |
|------------|------------------------|---------------------------|-------------------------|--------------------------|
| WWAN Ant 0 | 152.00                 | 0.00                      | 0.00                    | 8.40                     |
| WLAN Ant 0 | 0.00                   | 153.25                    | 61.48                   | 0.00                     |

Left Side


<Photographs of Head SAR Test Setup>



<Photographs of Body-worn SAR Test Setup>



<Photographs of Hotspot SAR Test Setup>



<Photographs of Product Specific SAR Test Setup>

