

Antenna Datasheet - RFM010 and RFM011

1 Information

Antenna Type	PCB – Internal Antenna		
Frequency (MHz)	2402	2440	2480
Conducted Power (dBm)	-1.1	-0.1	-0.8
Radiated Power (dBm)	-1.3	0.1	-1.5
Gain (dBi)	-0.2	0.2	-0.7


Where Gain = Radiated Power - Conducted Power

2 Antenna Location

The BLE Antenna is integrated into the PCB of the hearing aid as shown in the photo below:

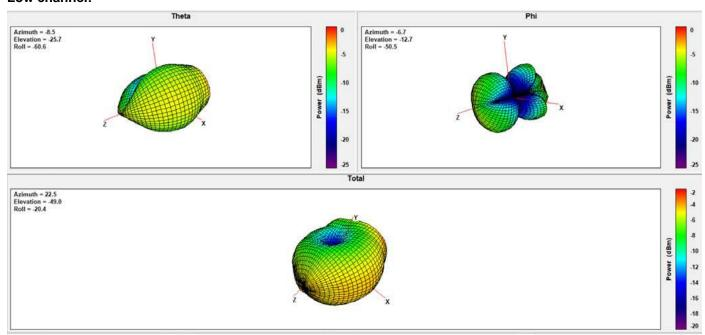


WSAudiology



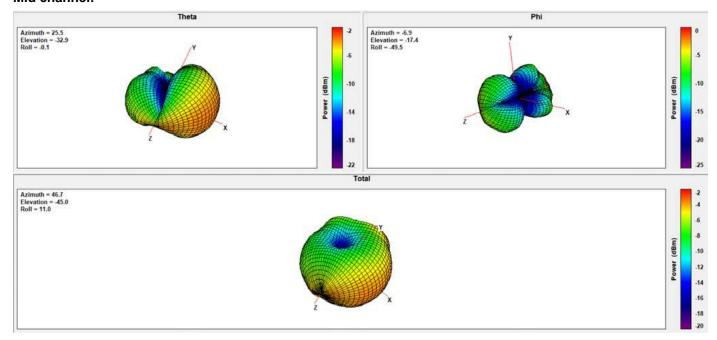
3 Antenna Radiation Pattern

Low channel:



WSAudiology

Mid channel:



High channel:

