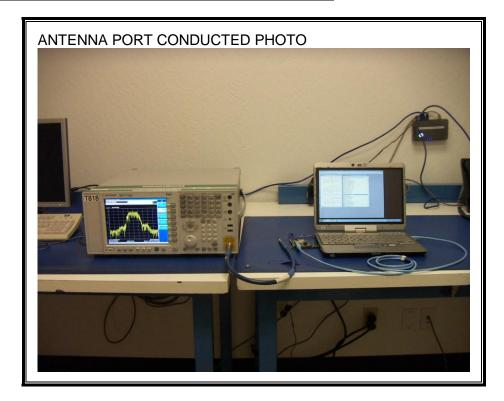
10. SETUP PHOTOS


ANTENNA PORT CONDUCTED RF MEASUREMENT SETUP




DATE: JUNE 12, 2014 IC: 4324A-BRCM1080


RADIATED RF MEASUREMENT SETUP


ABOVE 1GHz






BELOW 1GHz





POWERLINE CONDUCTED EMISSIONS MEASUREMENT SETUP





END OF REPORT

Page 88 of 88