


## 8. SETUP PHOTOS


## ANTENNA PORT CONDUCTED RF MEASUREMENT SETUP





## **RADIATED RF MEASUREMENT SETUP**

















## POWERLINE CONDUCTED EMISSIONS MEASUREMENT SETUP





**END OF REPORT**