FCC Part 96.47 TEST REPORT

FCC ID J9CQGM8180X

Equipment : Module

Model Name : QGM8180X

Applicant : Qualcomm Inc

5775 Morehouse Dr.San Diego, CA 92121-1714 (USA)

Report No.: FG920117G

Manufacturer : Universal Scientific Industrial (Shanghai) Co., Ltd.

No. 1558, Zhang Dong Road, Zhangjiang Hi-Tech Park,

Shanghai, P.R. China 201203

FCC Part 96.47 Standard

The product was received on Feb. 01, 2019 and testing was started from Jun. 25, 2019 and completed on Jun. 25, 2019. We, SPORTON INTERNATIONAL INC. EMC & Wireless Communications Laboratory, would like to declare that the tested sample has been evaluated in accordance with the test procedures and has been in compliance with the applicable technical standards.

The report must not be used by the client to claim product certification, approval, or endorsement by TAF or any agency of government.

The test results in this report apply exclusively to the tested model / sample. Without written approval of SPORTON INTERNATIONAL INC. EMC & Wireless Communications Laboratory, the test report shall not be reproduced except in full.

Approved by: Jones Tsai

SPORTON INTERNATIONAL INC. EMC & Wireless Communications Laboratory

No. 52, Huaya 1st Rd., Guishan Dist., Taoyuan City, Taiwan (R.O.C.)

TEL: 886-3-327-3456 : 1 of 10 Page Number FAX: 886-3-328-4978 Report Issued Date: Jul. 15, 2019 Report Version : 01

Report Template No.: BU5-FGLTE96 Version 2.5

Table of Contents

Report No.: FG920117G

His	tory o	f this test reportf	3
Sui	nmary	y of Test Result	4
1	-	ral Description	
		Product Feature of Equipment Under Test	
	1.2	Modification of EUT	5
	1.3	Testing Location	
	1.4	Applicable Standards	5
2		Configuration of Equipment Under Test	
		Connection Diagram of Test System	
3	End l	Jser Device additional requirement	7
	3.1	Test Requirement	7
	3.2	Test Procedure	7
	3.3	Test Result	8
4	List o	of Measuring Equipment	.10
Αp	pendi	A Test Setup Photo	

TEL: 886-3-327-3456 Page Number : 2 of 10 FAX: 886-3-328-4978 Report Issued Date: Jul. 15, 2019 Report Version : 01

Report Template No.: BU5-FGLTE96 Version 2.5

History of this test report

Report No.	Version	Description	Issued Date
FG920117G	01	Initial issue of report	Jul. 15, 2019

TEL: 886-3-327-3456 Page Number : 3 of 10
FAX: 886-3-328-4978 Report Issued Date : Jul. 15, 2019

Report Template No.: BU5-FGLTE96 Version 2.5

Report Version : 01

Report No.: FG920117G

Summary of Test Result

Report No.: FG920117G

: 01

Report Clause	Ref Std. Clause	Test Items	Result (PASS/FAIL)	Remark
3	96.47	End User Device additional requirement	Pass	-

Declaration of Conformity:

The test results with all measurement uncertainty excluded are presented in accordance with the regulation limits or requirements declared by manufacturers.

Comments and Explanations:

The declared of product specification for EUT presented in the report are provided by the manufacturer, and the manufacturer takes all the responsibilities for the accuracy of product specification.

Reviewed by: William Chen Report Producer: Dara Chiu

TEL: 886-3-327-3456 Page Number : 4 of 10
FAX: 886-3-328-4978 Report Issued Date : Jul. 15, 2019

1 General Description

1.1 Product Feature of Equipment Under Test

EM7656 is a radio module supporting WCDMA/LTE operation.

1.2 Modification of EUT

No modifications are made to the EUT during all test items.

1.3 Testing Location

Test Site	SPORTON INTERNATIONAL INC. EMC & Wireless Communications Laboratory
Test Site Location	No.52, Huaya 1st Rd., Guishan Dist., Taoyuan City, Taiwan (R.O.C.) TEL: +886-3-327-3456 FAX: +886-3-328-4978
Test Site No.	Sporton Site No. TH02-HY

Report No.: FG920117G

: 01

Note: The test site complies with ANSI C63.4 2014 requirement.

FCC Designation No.: TW1190

1.4 Applicable Standards

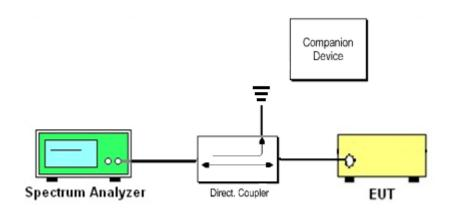
- FCC Part 96.47
- FCC KDB 940660 D01 Part 96 CBRS Eqpt v02
- WINNF-TS-0122-V1.0.1 CBRS CBSD Test Specification

Remark: All test items were verified and recorded according to the standards and without any deviation during the test.

TEL: 886-3-327-3456 Page Number : 5 of 10
FAX: 886-3-328-4978 Report Issued Date : Jul. 15, 2019

Test Configuration of Equipment Under Test 2

2.1 Connection Diagram of Test System



Report No.: FG920117G

The companion device is certified CBRS (FCC ID: S9GQ910US00)

TEL: 886-3-327-3456 Page Number : 6 of 10 FAX: 886-3-328-4978 Report Issued Date: Jul. 15, 2019 Report Version : 01

Report Template No.: BU5-FGLTE96 Version 2.5

3 End User Device additional requirement

3.1 Test Requirement

FCC Part 96.47

- (a) End User Devices may operate only if they can positively receive and decode an authorization signal transmitted by a CBSD, including the frequencies and power limits for their operation.
- (1) An End User Device must discontinue operations, change frequencies, or change its operational power level within 10 seconds of receiving instructions from its associated CBSD.

Report No.: FG920117G

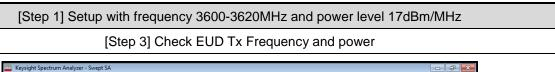
3.2 Test Procedure

Following procedure can be done by applying WINNF-TS-0122-V1.0.1 CBRS CBSD Test Specification, use the certified Ruckus CBSD (FCC ID: S9GQ910US00) as companion device to show compliance with Part 96.47 requirement for End User Device (EUD):

- 1. Setup with frequency 3600-3620MHz and power level 17dBm/MHz
- 2. Enable AP service from Ruckus Cloud management
- 3. Check EUD Tx Frequency and power
- 4. Disable AP service from Ruckus Cloud management
 - a. Check EUD stops transmission within 10seconds.
- 5. Setup with 3670-3690MHz & power level 8dBm/MHz
- 6. Enable AP service from Ruckus Cloud management
- 7. Check EUD Tx Frequency and power
- 8. Disable AP service from Ruckus Cloud management
 - a. Check EUD stops transmission within 10seconds.

TEL: 886-3-327-3456 Page Number : 7 of 10
FAX: 886-3-328-4978 Report Issued Date : Jul. 15, 2019

3.3 Test Result



Report No.: FG920117G

: 01



[Step 4.a.] EUD stops transmission within 10 seconds of receiving instructions from its associated CBSD.



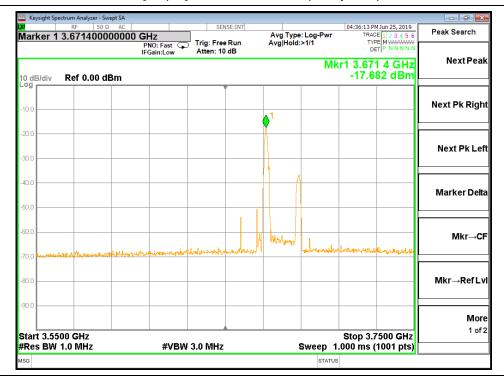
TEL: 886-3-327-3456 Page Number : 8 of 10
FAX: 886-3-328-4978 Report Issued Date : Jul. 15, 2019

[Step 5] Setup with 3670-3690MHz & power level 8dBm/MHz

Report No.: FG920117G

: 01

[Step 7] Check EUD Tx Frequency and power



[Step 8.a.] After changing the frequency and power level,

The module (EUT) discontinues operations, change frequencies, or change its operational power level within 10 seconds of receiving instructions from its associated CBSD. Test result is PASS.



TEL: 886-3-327-3456 Page Number : 9 of 10
FAX: 886-3-328-4978 Report Issued Date : Jul. 15, 2019

4 List of Measuring Equipment

Instrument	Manufacturer	Model No.	Serial No.	Characteristics	Calibration Date	Test Date	Due Date	Remark
Spectrum Analyzer	Keysight	N9010A	MY57120184	10Hz ~ 7GHz	Nov. 15, 2018	Jun. 25, 2019	Nov. 14, 2019	TH02-HY

Report No.: FG920117G

TEL: 886-3-327-3456 Page Number : 10 of 10 FAX: 886-3-328-4978 Report Issued Date : Jul. 15, 2019