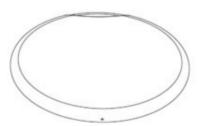
Fast Wireless Charger User Manual

Thanks for choosing us!

This is a smart phone wireless charger that allows you enjoy the fun of digital products easily.

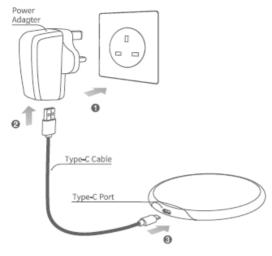
Please kindly read the user manual before using and keep it for future reference.



Specification

Input: DC5V,2.0A DC5V,1.67A Frequency: 115-205KHZ Dimensions: ϕ 100×9mm Conversion: ≥72% NW.: 115g

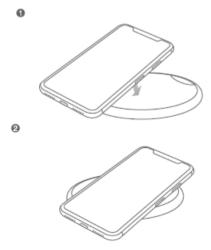
Connect to Power Adapter



- Connect the power adapter to socket.
- ② Connect adapter to the Type-C interface, the other Type-C to pad.
- 3The standby indicator light is green.

Note: this product works with Type-C to Type-C charging cable. Only QC 2.0 or QC3.0 standard power adapter supprt this product's quick charge function. You need to buy power adapter separately. Type-C to Type-C charging cable and power adapter need to buy separately.

Charging Mode



- ① Make sure the wireless charger dock connect to the power supply.
- ② Put the Qi-enabled smart phone properly on the transmitter, the indicator light become blue and start charging. The device enter to standby mode when take away the phone from charging pad.

Note: When Samsung phones which are built-in wireless charging function get fully charged with this product, if don't move the phone in a long time, the battery power keeps in fully charged status(supplementary charge).

Notes

- Do not squeeze or collisions.
- Do not disassemble or throw into fire or water, to avoid causing a short circuit leakage.
- circuit leakage.

 3. Do not use wireless charger in severely hot, humid or corrosive
- environments, to avoid circuit damage and occurs leakage phenomnon.

 4. Do not place too close with magnetic stripe or chip card (ID card, bank cards, etc.) to avoid magnetic failure.
- Please keep the distance at least 20cm between implantable medical devices (pacemakers, implantable cochlear, etc.) and the wireless charger, to avoid potential interference with the medical device.
- 6. To take care of the children, to ensure that they won't play the wireless charger as a toy, to avoid unnecessary accidents.

Federal Communications Commission (FCC) Statement

This device complies with part 15 of the FCC Rules. Operation is subject to the following two conditions:

- (1) This device may not cause harmful interference, and
- (2) this device must accept any interference received, including interference that may cause undesired operation.

Warning: Changes or modifications made to this device not expressly approved by Shenzhen Powerqi Technology Co., Ltd. may void the FCC authorization to operate this device.

Note: The manufacturer is not responsible for any radio or TV interference caused by unauthorized modifications to this equipment. Such modifications could void the user's authority to operate the equipment.

The involved images are sketch maps, the final product as per the material subjects.

Includes: wireless charger, power cable, user's manual.