
## 11. SETUP PHOTOS

#### **ANTENNA PORT CONDUCTED SETUP**



#### **RADIATED RF MEASUREMENT SETUP**





Page 42 of 43

DATE: 2023-03-16


IC: 10161A-PMB2

### **ORIENTATIONS**





A-ORIENTATION



**Z-ORIENTATION (Worst-case)** 

# **END OF TEST REPORT**