
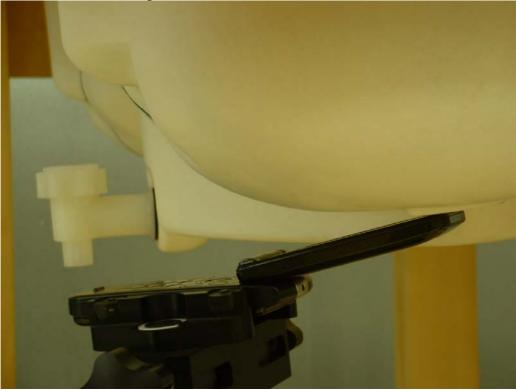


Page 15 of 24

# Configuration 1 (Left Head – Cheek/Touch Position)



Configuration 1 (Left Head – Ear/Tilt Position)






Page 16 of 24

# Configuration 2 (Right Head – Cheek/Touch Position)



Configuration 2 (Right Head – Ear/Tilt Position)





Page 17 of 24

### **Body-worn Configuration** 14.3

For body-worn operating configurations, the device is tested against a flat phantom representing the user body. A headset is connected to the device. Belt-clips or holsters are not supplied with the device as an accessory, then the device is 1.5 cm on distance from the flat phantom. It is recommended for testing body-worn SAR compliance.

# 1.5cm

## Configuration 3 (Flat - Body-worn Position)