


Standard : CFR 47 FCC Rules and Regulations Part 22


Page 41 of 42

7.9 Test Setup (Photographs)

Radiated Emission



-X-axis-




-Y-axis-



JQA File No. : KL80140005 Issue Date : April 25, 2014 Model No. : SH-06F FCC ID : APYHRO00208

Standard : CFR 47 FCC Rules and Regulations Part 22

Page 42 of 42



-Z-axis-

Photograph present configuration with maximum emission

The EUT position of the maximum emission at Horizontal Polarization is X-axis. The EUT position of the maximum emission at Vertical Polarization is Y-axis.