

Test report No.: KES-SR-23T0013 Page (1) of (6)

## **APPENDIX E: DUT ANTENNA DIAGRAM & SAR TEST SETUP PHOTOGRAPHS**



Test report No.: KES-SR-23T0013 Page (2) of (6)

## **DUT Antenna Diagram**

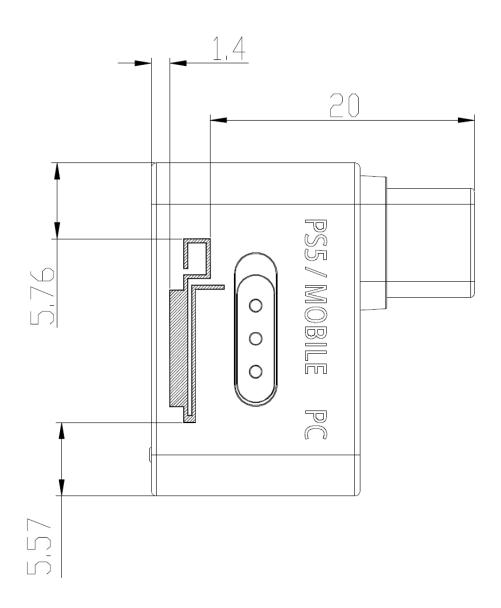


Figure E-1 Antenna Location (Front Side View)




Test report No.: KES-SR-23T0013 Page (3) of (6)

## SAR Test Setup Photographs




Tip of dongle from Flat Phantom (Separation Distance: 0 cm)




Horizontal-Up from Flat Phantom (Separation Distance: 0 cm)



Test report No.: KES-SR-23T0013 Page (4) of (6)



Horizontal-Down from Flat Phantom (Separation Distance: 0 cm)



Vertical-Front from Flat Phantom (Separation Distance: 0 cm)



Test report No.: KES-SR-23T0013 Page (5) of (6)



Vertical-Down from Flat Phantom (Separation Distance: 0 cm)




USB Cable (Cable Length: 15 cm)



Test report No.: KES-SR-23T0013 Page (6) of (6)



Horizontal-Up from Flat Phantom (Separation Distance: 0 cm) - without USB Cable



Horizontal-Down from Flat Phantom (Separation Distance: 0 cm) - without USB Cable