# SGS

ee.shenzhen@sgs.com

Email:

## SGS-CSTC Standards Technical Services Co., Ltd.

No. 1 Workshop, M-10, Middle section, Science & Technology Park, Nanshan District, Shenzhen, Guangdong, China 518057 Telephone: +86 (0) 755 2601 2053 Fax: +86 (0) 755 2671 0594

Report No.: SZEM140400175602 Page: 1 of 14

## **SAR Evaluation Report**

Application No.:	SZEM1404001756RF
Applicant:	Creative Labs Inc.
Manufacturer:	Creative Technology Ltd.
Product Name:	Sound Blaster E3
Model No.(EUT):	SB1610
Trade mark:	Creative
FCC ID:	IBAAVPSB1610
Standards:	47 CFR Part 1.1307(2013)
	47 CFR Part 2.1093 (2013)
	KDB447498D01 General RF Exposure Guidance v05
Date of Receipt:	2014-04-23
Date of Test:	2014-04-28 to 2014-05-09
Date of Issue:	2014-05-16
Test Result :	PASS*

In the configuration tested, the EUT complied with the standards specified above.

#### Authorized Signature:



Jack Zhang EMC Laboratory Manager

The manufacturer should ensure that all products in series production are in conformity with the product sample detailed in this report. If the product in this report is used in any configuration other than that detailed in the report, the manufacturer must ensure the new system complies with all relevant standards. Any mention of SGS International Electrical Approvals or testing done by SGS International Electrical Approvals in connection with, distribution or use of the product described in this report must be approved by SGS International Electrical Approvals in writing.

The report must not be used by the client to claim product certification, approval, or endorsement by NVLAP, NIST, or any agency of the federal government. All test results in this report can be traceable to National or International Standards.



Report No.: SZEM140400175602 Page: 2 of 14

## 2 Contents

1	1 COVER PAGE	1
2	2 CONTENTS	2
3	3 GENERAL INFORMATION	3
	<ul> <li>3.1 CLIENT INFORMATION</li></ul>	
4		-
	<ul> <li>4.1 RF Exposure Compliance Requirement</li></ul>	5 5
5	5 PHOTOGRAPHS - EUT CONSTRUCTIONAL DETAILS	6-14



Report No.: SZEM140400175602 Page: 3 of 14

## **3** General Information

#### 3.1 Client Information

Applicant:	Creative Labs Inc.
Address of Applicant:	1901, McCarthy Boulevard, Milpitas, CA 95035, United States
Manufacturer:	Creative Technology Ltd.
Address of Manufacturer:	31, International Business Park, #03-01 Creative Resource, Singapore 609921

#### 3.2 General Description of EUT

Product Name:	Sound Blaster E3
Model No.:	SB1610
Trade Mark:	Creative
Operation Frequency:	2402MHz~2480MHz
Bluetooth Version:	2.1+EDR
Modulation Technique:	Frequency Hopping Spread Spectrum(FHSS)
Modulation Type:	GFSK, π/4DQPSK, 8DPSK
Number of Channel:	79
Hopping Channel Type:	Adaptive Frequency Hopping systems
Sample Type:	Portable production
Test Power Grade:	255, 41 (manufacturer declare )
Test Software of EUT:	Bluetest3 (manufacturer declare)
Antenna Type:	Integral
Antenna Gain:	-0.8dBi
Power Supply:	Li-Ion battery: DC 3.7V 850mAh;
	USB input: DC 5V 0.5A
Test Voltage:	AC 120V 60Hz
USB cable	100cm (Shielded)
Audio in cable	80cm (Unshielded)

#### 3.3 Test Location

All tests were performed at:

SGS-CSTC Standards Technical Services Co., Ltd. Shenzhen Branch E&E Lab

No. 1 Workshop, M-10, Middle section, Science & Technology Park, Shenzhen, Guangdong, China 518057

Telephone: +86 (0) 755 2601 2053 Fax: +86 (0) 755 2671 0594

No tests were sub-contracted.

<sup>&</sup>quot;This document is issued by the Company subject to its General Conditions of Service printed overleaf, available on request or accessible at <u>www.sgs.com/terms and conditions.htm</u> and, for electronic format documents, subject to Terms and Conditions for Electronic Documents at <u>www.sgs.com/terms e-document.htm</u>. Attention is drawn to the limitation of liability, indemnification and jurisdiction issues defined therein. Any holder of this document is advised that information contained hereon reflects the Company's findings at the time of its intervention only and within the limits of Client's instructions, if any. The Company's one responsibility is to its Client and this document does not exonerate parties to a transaction from exercising all their rights and obligations under the transaction documents. This document cannot be reproduced except in full, without prior written approval of the Company. Any unauthorized alteration, forgery or falsification of the content or appearance of this document is unlawful and offenders may be prosecuted to the fullest extent of the law. Unless otherwise stated the results shown in this test report refer only to the sample(s) tested and such sample(s) are retained for 90 days only."



Report No.: SZEM140400175602 Page: 4 of 14

#### 3.4 Test Facility

The test facility is recognized, certified, or accredited by the following organizations:

#### • CNAS (No. CNAS L2929)

CNAS has accredited SGS-CSTC Standards Technical Services Co., Ltd. Shenzhen Branch EMC Lab to ISO/IEC 17025:2005 General Requirements for the Competence of Testing and Calibration Laboratories (CNAS-CL01 Accreditation Criteria for the Competence of Testing and Calibration Laboratories) for the competence in the field of testing.

VCCI

The 3m Semi-anechoic chamber, Full-anechoic Chamber and Shielded Room (7.5m x 4.0m x 3.0m) of SGS-CSTC Standards Technical Services Co., Ltd. have been registered in accordance with the Regulations for Voluntary Control Measures with Registration No.: R-2197, G-416, T-1153 and C-2383 respectively.

#### • FCC – Registration No.: 556682

SGS-CSTC Standards Technical Services Co., Ltd., Shenzhen EMC Laboratory has been registered and fully described in a report filed with the (FCC) Federal Communications Commission. The acceptance letter from the FCC is maintained in our files. Registration No.: 556682.

#### • Industry Canada (IC)

Two 3m Semi-anechoic chambers of SGS-CSTC Standards Technical Services Co., Ltd. have been registered by Certification and Engineering Bureau of Industry Canada for radio equipment testing with Registration No.: 4620C-1 & 4620C-2.

#### 3.5 Deviation from Standards

None.

## 3.6 Abnormalities from Standard Conditions

None.

#### 3.7 Other Information Requested by the Customer

None.



Report No.: SZEM140400175602 Page: 5 of 14

## 4 SAR Evaluation

#### 4.1 RF Exposure Compliance Requirement

#### 4.1.1 Standard Requirement

According to KDB447498D01 General RF Exposure Guidance v05

4.3.1. Standalone SAR test exclusion considerations

Unless specifically required by the published RF exposure KDB procedures, standalone 1-g head or body and 10-g extremity SAR evaluation for general population exposure conditions, by measurement or numerical simulation, is not required when the corresponding SAR Exclusion Threshold condition, listed below, is satisfied.

#### 4.1.2 Limits

The 1-g and 10-g SAR test exclusion thresholds for 100 MHz to 6 GHz at test separation distances  $\leq$  50 mm are determined by:

[(max. power of channel, including tune-up tolerance, mW)/(min. test separation distance, mm)]  $\cdot$  [ $\sqrt{f}(GHz)$ ]  $\leq$  3.0 for 1-g SAR and  $\leq$  7.5 for 10-g extremity SAR, where

f(GHz) is the RF channel transmit frequency in GHz

Power and distance are rounded to the nearest mW and mm before calculation<sup>17</sup> The result is rounded to one decimal place for comparison

The test exclusions are applicable only when the minimum test separation distance is  $\leq$  50 mm and for transmission frequencies between 100 MHz and 6 GHz. When the minimum test separation distance is < 5 mm, a distance of 5 mm is applied to determine SAR test exclusion

#### 4.1.3 EUT RF Exposure

The Max Conducted Peak Output Power is 1.56dBm in lowest channel(2.402 GHz);

The best case gain of the antenna is -0.8dBi

EIRP= 1.56 dBm +(-0.8) dBi =0.76 dBm

0.76dBm logarithmic terms convert to numeric result is nearly 1.1912 mW

According to the formula. calculate the EIRP test result:

[(max. power of channel, including tune-up tolerance, mW)/(min. test separation distance, mm)]  $\cdot [\sqrt{f(GHz)}]$ 

General RF Exposure = (1.1912 mW / 5 mm ) x  $\sqrt{2.402}$  GHz = 0.3692 1

SAR requirement:

S= 3.0

1<2.

So the SAR report is not required.

2;





Report No.: SZEM140400175602 Page: 6 of 14

## 5 Photographs - EUT Constructional Details







Report No.: SZEM140400175602 Page: 7 of 14








Report No.: SZEM140400175602 Page: 8 of 14








Report No.: SZEM140400175602 Page: 9 of 14









Report No.: SZEM140400175602 Page: 10 of 14








Report No.: SZEM140400175602 Page: 11 of 14









Report No.: SZEM140400175602 Page: 12 of 14







Report No.: SZEM140400175602 Page: 13 of 14





Report No.: SZEM140400175602 Page: 14 of 14

