



RADIATED RF MEASUREMENT SETUP

BELOW 1GHz



1-18Gz

















18-40GHz










BELOW 30MHz



AC POWER-LINE CONDUCTED EMISSION SETUP

