





Photo 8










Photo 10











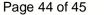


Photo 12














Photo 14





PCB ANT. Photo 15

Report No.: UNIA20060104FR-01



End of Report