


1. Photographs of Conducted Emissions Test Configuration

Test Mode: Mode 3



FRONT VIEW




REAR VIEW

Page No. : 1 of 12 Report No. : FR461102AB



Appendix G





CLOSE-UP VIEW

Page No. : 2 of 12 Report No. : FR461102AB



2. Photographs of Radiated Emissions Test Configuration

Test Configuration: 30MHz~1GHz / Test Mode: Mode 3



FRONT VIEW



REAR VIEW

Page No. : 3 of 12 Report No. : FR461102AB





CLOSE-UP VIEW


Page No. : 4 of 12 Report No. : FR461102AB




Test Configuration: Above 1GHz

Test Mode: Mode 1

Bandedge



FRONT VIEW



REAR VIEW


Sporton International Inc. Hsinchu Laboratory

Page No. : 5 of 12 Report No. : FR461102AB





Harmonic



FRONT VIEW



REAR VIEW

Page No. : 6 of 12 Report No. : FR461102AB






CLOSE-UP VIEW


Page No. : 7 of 12 Report No. : FR461102AB



Test Mode: Mode 2



FRONT VIEW



REAR VIEW

Page No. : 8 of 12 Report No. : FR461102AB






CLOSE-UP VIEW

Page No. : 9 of 12 Report No. : FR461102AB




Test Mode: Mode 3

Bandedge



FRONT VIEW



REAR VIEW


Page No. : 10 of 12 Report No. : FR461102AB



Appendix G

Harmonic

SPORTON LAB.



FRONT VIEW



REAR VIEW

Page No. : 11 of 12 Report No. : FR461102AB





CLOSE-UP VIEW

———THE END———

Page No. : 12 of 12 Report No. : FR461102AB