



TEST SETUP PHOTOS


BT RADIATED EMISSION TEST SETUP BELOW 1GHz WITH BATTERY



RADIATED EMISSION TEST SETUP BELOW 1GHz WITH AC Power








RADIATED EMISSION TEST SETUP ABOVE 1GHz WITH BATTERY





AC POWER LINE CONDUCTED TEST SETUP

RF CONDUCTED TEST SETUP







<image>

WPT RADIATED EMISSION TEST SETUP BELOW 30MHz WITH BATTERY

RADIATED EMISSION TEST SETUP BELOW 30MHz WITH AC Power








RADIATED EMISSION TEST SETUP BELOW 1GHz WITH BATTERY

RADIATED EMISSION TEST SETUP BELOW 1GHz WITH AC Power








AC POWER LINE CONDUCTED TEST SETUP





RF HEALTH ASSESSMENT TEST PHOTOS Position E WITH BATTERY


Position E WITH AC Power



Any report having not been signed by authorized approver, or having been altered without authorization, or having not been stamped by the "Dedicated Testing/Inspection Stamp" is deemed to be invalid. Copying or excerpting portion of, or altering the content of the report is not permitted without the written authorization of AGC. The test results presented in the report apply only to the tested sample. Any objections to report issued by AGC should be submitted to AGC within 15days after the issuance of the test report. Further enquiry of validity or verification of the test report should be addressed to AGC by agc01@agccert.com.

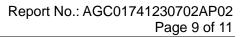


Position A WITH BATTERY



Position A WITH AC Power





Position B WITH BATTERY

R

AGC



Position B WITH AC Power



Position C WITH BATTERY

R

<u>A</u>GC



Position C WITH AC Power



Position D WITH BATTERY

<u>A</u>GC



Position D WITH AC Power

