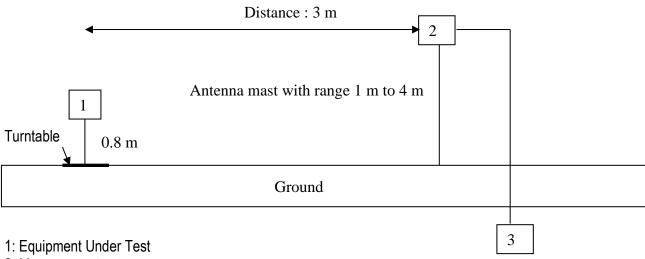
### FCC ID: 2BALKSB7

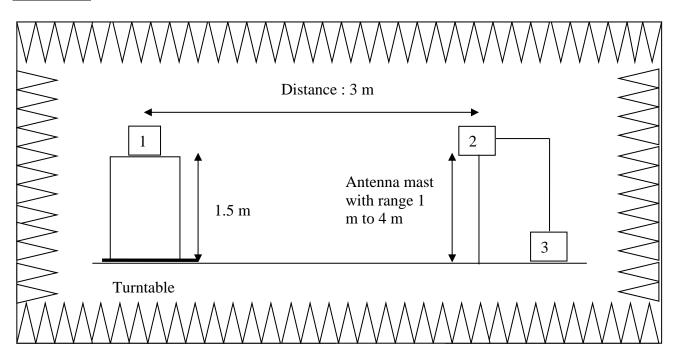
#### Anechoic chamber setup

#### Between 30 MHz and 1 GHz



- 2: Measurement antenna
- 3: Measurement equipment

#### Above 1 GHz




- 1: Equipment Under Test
- 2: Measurement antenna
- 3: Measurement equipment


## Radiated measurement setup between 30 MHz to 200 MHz



Radiated measurement setup between 200 MHz to 1000 MHz



# Radiated measurement setup above 1 GHz




# Installation of Equipment Under Test

### Position 1



Position 2





### Conducted measurement setup



