

Test setup photos of EUT



1. Orthogonal plane of EUT

- The testing was set in the three orthogonal planes and measured for each position (X, Y, Z).

X-axis




Y-axis






Z-axis






2. Photos of Radiated Spurious Emission Test (Below 1 (112))







3. Photo of Radiated Spurious Emission Test (Above 1 (社)



4. Photo of Conducted test





5. Photo of DFS test

