







ISO/IEC17025Accredited Lab.

Report No: FCC 1504058-01 File reference No: 2015-04-10

Applicant: SHENZHEN HARMONY TECHNOLOGY CO., LTD

Product: TABLET PC

Model No: PLT7649G

Trademark: N/A

Test Standards: FCC Part 15 Subpart C, Paragraph 15.247

Test result:

It is herewith confirmed and found to comply with the

requirements set up by ANSI C63.4,FCC Part 15 Subpart C,

Paragraph 15.247 regulations for the evaluation of

electromagnetic compatibility

Approved By

Jack Chung

Jack Chung

Manager

Dated: April 10, 2015

Results appearing herein relate only to the sample tested

The technical reports is issued errors and omissions exempt and is subject to withdrawal at

SHENZHEN TIMEWAY TESTING LABORATORIES

Room 512-519, 5/F., East Tower, Building 4, Anhua Industrial Zone, Futian District, Shenzhen, Guangdong, China

Tel (755) 83448688, Fax (755) 83442996, E-Mail:info@timewaytech.com

Report No: FCC1504058-01 Page 2 of 88

Date: 2015-04-10



Special Statement:

The testing quality ability of our laboratory meet with "Quality Law of People's Republic of China" Clause 19.

The testing quality system of our laboratory meet with ISO/IEC-17025 requirements, which is approved by CNAL. This approval result is accepted by MRA of APLAC.

Our test facility is recognized, certified, or accredited by the following organizations:

CNAL-LAB Code: L2292

The EMC Laboratory has been assessed and in compliance with CNAL/AC01:2002 accreditation criteria for testing Laboratories (identical to ISO/IEC 17025:1999 General Requirements) for the Competence of testing Laboratories.

FCC-Registration No.: 899988

The EMC Laboratory has been registered and fully described in a report filed with the (FCC) Federal Communications commission. The acceptance letter from the FCC is maintained in our files. Registration No.: 899988.

IC- Registration No.: IC5205A-02

The EMC Laboratory has been registered and fully described in a report filed with the (IC) Industry Canada. The acceptance letter from the IC is maintained in our files. Registration IC No.: 5205A-02.

Page 3 of 88

Report No: FCC1504058-01

Date: 2015-04-10



Test Report Conclusion

Content

1.0	General Details	4
1.1	Test Lab Details.	4
1.2	Applicant Details	4
1.3	Description of EUT	4
1.4	Submitted Sample.	5
1.5	Test Duration.	5
1.6	Test Uncertainty.	5
1.7	Test By	5
2.0	List of Measurement Equipment.	6
3.0	Technical Details.	8
3.1	Summary of Test Results	8
3.2	Test Standards.	8
4.0	EUT Modification.	8
5.0	Power Line Conducted Emission Test.	9
5.1	Schematics of the Test.	9
5.2	Test Method and Test Procedure.	9
5.3	Configuration of the EUT.	9
5.4	EUT Operating Condition.	10
5.5	Conducted Emission Limit.	10
5.6	Test Result.	10
6.0	Radiated Emission test.	13
5.1	Test Method and Test Procedure.	13
6.2	Configuration of the EUT.	13
6.3	EUT Operation Condition.	13
5.4	Radiated Emission Limit.	14
7.0	6dB Bandwidth Measurement.	33
8.0	Maximum Peak Output Power.	49
9.0	Power Spectral Density Measurement.	52
10.0	Out of Band Measurement.	67
11.0	Antenna Requirement.	76
12.0	FCC ID Label	77
13.0	Photo of Test Setup and EUT View.	78

Date: 2015-04-10



1.0 General Details

1.1 Test Lab Details

Name: SHENZHEN TIMEWAY TESTING LABORATORIES.

Address: Room 512-519,5/F., East Tower, Building 4, Anhua Industrial Zone, Futian District, Shenzhen,

Guangdong China

Telephone: (755) 83448688 Fax: (755) 83442996

Site on File with the Federal Communications Commission – United Sates

Registration Number: 899988

For 3m & 10 m OATS

Site Listed with Industry Canada of Ottawa, Canada

Registration Number: IC: 5205A-02

For 3m & 10 m OATS

1.2 Applicant Details

Applicant: SHENZHEN HARMONY TECHNOLOGY CO., LTD

Address: Block 2, Jiayuan Industrial Zone, Heping Community high-tech Park, No 2 Fuyuan Road,

Fuyong, Bao'an, Shenzhen, China

Telephone: -Fax: --

1.3 Description of EUT

Product: TABLET PC

Manufacturer: SHENZHEN HARMONY TECHNOLOGY CO., LTD

Address: Block 2, Jiayuan Industrial Zone, Heping Community high-tech Park, No 2

Fuyuan Road, Fuyong, Bao'an, Shenzhen, China

Brand Name: N/A
Additional Brand Name: N/A

Model Number: PLT7649G

Additional Model Number: N/A

Type of Modulation IEEE 802.11b : DSSS (CCK, QPSK, DBPSK)

IEEE 802.11g/n HT20: OFDM(64QAM, 16QAM, QPSK, BPSK)

Frequency range IEEE 802.11b/g/n HT20 : 2412-2462MHz;

Channel Spacing IEEE 802.11b/g/n HT20 : 5MHz

Antenna: Integral antenna used.
Antenna Gain: Maximum 2.0dBi

Air Data Rate IEEE 802.11b: 11, 5.5, 2, 1 Mbps

IEEE 802.11g: 54, 48,36, 24, 18, 12, 9, 6 Mbps

IEEE 802.11n HT20: up to 72Mbps

The report refers only to the sample tested and does not apply to the bulk.

This report is issued in confidence to the client and it will be strictly treated as such by the SHENZHEN TIMEWAY TESTING LABORATORIES. It may not be reproduced rather in its entirety or in part and it may not be used for adverting. The client to whom the report is issued may, however, show or send it . or a certified copy there of prepared by the SHENZHEN TIMEWAY TESTING LABORATORIES. to his customer. Supplier or others persons directly concerned. SHENZHEN TIMEWAY TESTING LABORATORIES. will not, without the consent of the client enter into any discussion of correspondence with any third party concerning the contents of the report.

In the event of the improper use of the report. The SHENZHEN TIMEWAY TESTING LABORATORIES. reserves the rights to withdraw it and to adopt any other remedies which may be appropriate.

Report No: FCC1504058-01 Page 5 of 88

Date: 2015-04-10

Frequency Selection By software

HJ-050200U Input: 100-240V, 50/60Hz, 0.6A; Output: 5V, 2A Power Supply:

IEEE 802.11b/g/n HT20: 11 Channels Channel Number

Submitted Sample: 2 Samples

1.5 **Test Duration**

2015-03-30 to 2015-04-10

Test Uncertainty

Conducted Emissions Uncertainty = 3.6dB Radiated Emissions Uncertainty =4.7dB

1.7 Test Engineer

The sample tested by

Print Name: Terry Tang

Page 6 of 88

Report No: FCC1504058-01

Date: 2015-04-10



2.0	2.0 Test Equipments						
Instrument Type	Manufacturer	Model	Serial No.	Date of Cal.	Due Date		
ESPI Test Receiver	ROHDE&SCHWARZ	ESPI 3	100379	2014-08-22	2015-08-21		
TWO Line-V-NETW	ROHDE&SCHWARZ	EZH3-Z5	100294	2014-08-22	2015-08-21		
TWO Line-V-NETW	ROHDE&SCHWARZ	EZH3-Z5	100253	2014-08-22	2015-08-21		
Ultra Broadband ANT	ROHDE&SCHWARZ	HL562	100157	2014-08-22	2015-08-21		
ESDV Test Receiver	ROHDE&SCHWARZ	ESDV	100008	2014-08-22	2015-08-21		
Impuls-Begrenzer	ROHDE&SCHWARZ	ESH3-Z2	100281	2014-08-22	2015-08-21		
System Controller	CT	SC100	ı				
Loop Antenna	EMCO	6502	00042960	2014-08-22	2015-08-21		
Test Receiver	ROHDE&SCHWARZ	ESI26	838786/013	2014-08-22	2015-08-21		
Horn Antenna	SCHWARZBECK	BBHA 9170	BBHA9170265	2014-08-23	2015-08-21		
Horn Antenna	SCHWARZBECK	BBHA 9120D	9120D-631	2014-08-23	2015-08-21		
Power meter	Anritsu	ML2487A	6K00003613	2014-08-22	2015-08-21		
Power sensor	Anritsu	MA2491A	32263	2014-08-22	2015-08-21		
Bilog Antenna	Schwarebeck	VULB9163	9163/340	2014-08-23	2015-08-21		
LISN	AFJ	LS16C	10010947251	2014-08-22	2015-08-21		
LISN (Three Phase)	Schwarebeck	NSLK 8126	8126453	2014-08-22	2015-08-21		
9*6*6 Anechoic			N/A	2014-08-22	2015-08-21		
EMI Test Receiver	RS	ESCS30	100139	2014-08-22	2015-08-21		

2.1 **Auxiliary Equipment**

Name	Model No.	Serial No.	Manufacturer	Cable	FCC ID/DOC
Passive Earphone					

Report No: FCC1504058-01 Page 7 of 88

Date: 2015-04-10



3. DESCRIPTION OF TEST MODES

IEEE 802.11b, 802.11g, 802.11n (HT20) mode

The EUT had been tested under operating condition. There are three channels have been tested as following:

Channel	Frequency (MHz)
Low	2412
Middle	2437
High	2462

IEEE 802.11b mode: 11Mbps data rate (worst case) was chosen for full testing. IEEE 802.11g mode: 6Mbps data rate (worst case) was chosen for full testing. IEEE 802.11n (HT20) mode: 72Mbps data rate (worst case) were chosen for full testing

Note: EUT Test With 100% Duty cycle.

Date: 2015-04-10



3.0 **Technical Details**

3.1 **Summary of test results**

Standard	Test Type	Result	Notes
CC Part 15, Paragraph 15.107 & 15.207	Conducted Emission Test	PASS	Complies
FCC Part 15 Subpart C Paragraph 15.247(a)(2) Limit	Spectrum bandwidth of a Orthogonal Frequency Division Multiplex System Limit: 6dB bandwidth>500kHz	PASS	Complies
FCC Part 15, Paragraph 15.247(b)	Maximum peak output power Limit: max. 30dBm	PASS	Complies
FCC Part 15, Paragraph 15.109,15.205 & 15.209	Transmitter Radiated Emission Limit: Table 15.209	PASS	Complies
FCC Part 15, Paragraph 15.247(e)	Power Spectral Density Limit: max. 8dBm	PASS	Complies
FCC Part 15, Paragraph 15.247(d)	Out of Band Emission and Restricted Band Radiation Limit: 20dB less than peak value of fundamental frequency Restricted band limit: Table 15.209	PASS	Complies

3.2 **Test Standards**

FCC Part 15 Subpart & Subpart C, Paragraph 15.247

EUT Modification 4.0

No modification by Shenzhen Timeway Technology Consulting Co., Ltd

Page 9 of 88

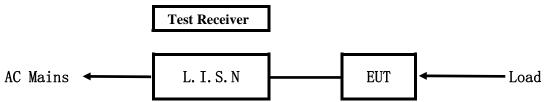
Report No: FCC1504058-01

Date: 2015-04-10



5. Power Line Conducted Emission Test

5.1 Schematics of the test

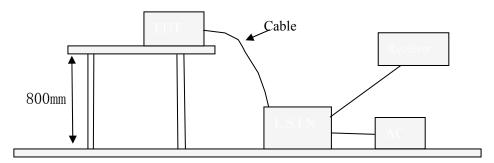


EUT: Equipment Under Test

5.2 Test Method and test Procedure

The EUT was tested according to ANSI C63.10-2013. The Frequency spectrum From 0.15 MHz to 30MHz was investigated. The LISN used was 500 hm/50 uH as specified by section 5.1 of ANSI C63.10 -20013

Test Voltage: 120V~, 60Hz Block diagram of Test setup



5.3 Configuration of The EUT

The EUT was configured according to ANSI C63.4-2009. All interface ports were connected to the appropriate peripherals. All peripherals and cables are listed below.

A. EUT

Device	Manufacturer	Model	FCC ID
TABLET PC	SHENZHEN HARMONY	PLT7649G	2ACJAPLT7649G
IADLETIC	TECHNOLOGY CO., LTD	PL1/0490	

The report refers only to the sample tested and does not apply to the bulk.

This report is issued in confidence to the client and it will be strictly treated as such by the SHENZHEN TIMEWAY TESTING LABORATORIES. It may not be reproduced rather in its entirety or in part and it may not be used for adverting. The client to whom the report is issued may, however, show or send it . or a certified copy there of prepared by the SHENZHEN TIMEWAY TESTING LABORATORIES. to his customer. Supplier or others persons directly concerned. SHENZHEN TIMEWAY TESTING LABORATORIES. will not, without the consent of the client enter into any discussion of correspondence with any third party concerning the contents of the report.

In the event of the improper use of the report. The SHENZHEN TIMEWAY TESTING LABORATORIES. reserves the rights to withdraw it and to adopt any other remedies which may be appropriate.

Report No: FCC1504058-01 Page 10 of 88

Date: 2015-04-10



B. Internal Device

Device	Manufacturer	Model	Rating

C. Peripherals

Device	Manufacturer	Model	Rating

5.4 EUT Operating Condition

Operating condition is according to ANSI C63.10 -2013.

- A Setup the EUT and simulators as shown on follow
- B Enable AF signal and confirm EUT active to normal condition

5.5 Power line conducted Emission Limit according to Paragraph 15.207 and 15.107 and RSS-210

<u> </u>						
Frequen	cy	Class A Lim	its (dB µ V)	Class B Limits (dB µ V)		
(MHz))	Quasi-peak Level	Average Level	Quasi-peak Level	Average Level	
$0.15 \sim 0.5$	50	79.0	66.0	66.0~56.0*	56.0~46.0*	
$0.50 \sim 5.0$	00	73.0	60.0	56.0	46.0	
$5.00 \sim 30$.00	73.0	60.0	60.0	50.0	

Notes:

- 1. *Decreasing linearly with logarithm of frequency.
- 2. The tighter limit shall apply at the transition frequencies

5.6 Test Results

The frequency spectrum from 0.15MHz to 30MHz was investigated. All reading are quasi-peak values with a resolution bandwidth of 9kHz.

Date: 2015-04-10



Conducted Emission on Live Terminal (150kHz to 30MHz) A:

EUT Operating Environment

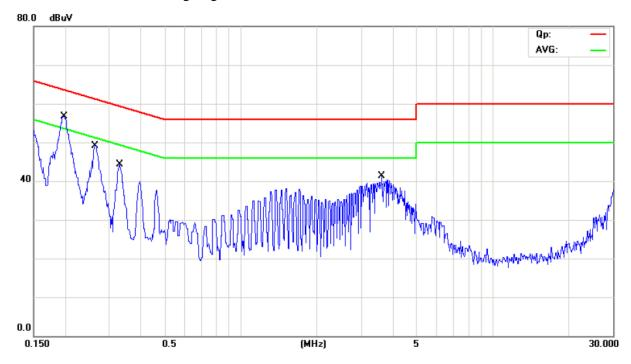
Temperature: 26°C Humidity: 65%RH Atmospheric Pressure: 101 KPa

EUT set Condition: Keeping WIFI Transmitting

Equipment Level: Class B

Results: PASS

Please refer to following diagram for individual



No.	Mk.	Freq.	Reading Level	Correct Factor	Measure- ment	Limit	Over		
		MHz	dBuV	dB	dBuV	dBuV	dB	Detector	Comment
1	*	0.1976	47.80	11.05	58.85	63.71	-4.86	QP	
2		0.1976	24.40	11.05	35.45	53.71	-18.26	AVG	
3		0.2615	43.00	11.12	54.12	61.38	-7.26	QP	
4		0.2615	25.50	11.12	36.62	51.38	-14.76	AVG	
5		0.3291	37.00	11.19	48.19	59.47	-11.28	QP	
6		0.3291	22.40	11.19	33.59	49.47	-15.88	AVG	
7		3.6162	28.40	12.95	41.35	56.00	-14.65	QP	
8		3.6162	18.30	12.95	31.25	46.00	-14.75	AVG	

The report refers only to the sample tested and does not apply to the bulk.

This report is issued in confidence to the client and it will be strictly treated as such by the SHENZHEN TIMEWAY TESTING LABORATORIES. It may not be reproduced rather in its entirety or in part and it may not be used for adverting. The client to whom the report is issued may, however, show or send it or a certified copy there of prepared by the SHENZHEN TIMEWAY TESTING LABORATORIES. to his customer. Supplier or others persons directly concerned. SHENZHEN TIMEWAY TESTING LABORATORIES. will not, without the consent of the client enter into any discussion of correspondence with any third party concerning the contents of the report.

In the event of the improper use of the report. The SHENZHEN TIMEWAY TESTING LABORATORIES, reserves the rights to withdraw it and to

Date: 2015-04-10



Conducted Emission on Neutral Terminal (150kHz to 30MHz) B:

EUT Operating Environment

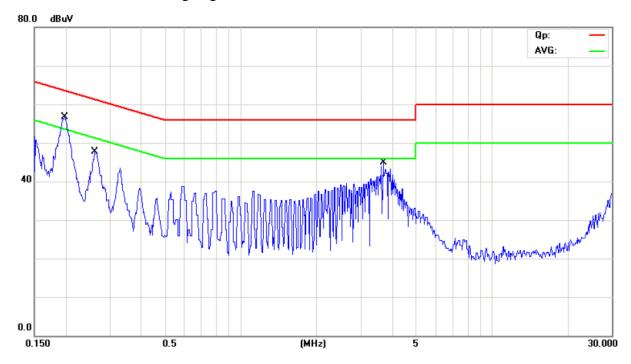
Temperature: 26°C Humidity: 65%RH Atmospheric Pressure: 101 KPa

EUT set Condition: Keeping WIFI Transmitting

Equipment Level: Class B

Results: Pass

Please refer to following diagram for individual



No. Mk.	Freq.	Reading Level	Correct Factor	Measure- ment	Limit	Over		
	MHz	dBuV	dB	dBuV	dBuV	dB	Detector	Comment
1 *	0.1964	48.50	11.05	59.55	63.76	-4.21	QP	
2	0.1964	24.00	11.05	35.05	53.76	-18.71	AVG	
3	0.2623	42.50	11.12	53.62	61.36	-7.74	QP	
4	0.2623	22.70	11.12	33.82	51.36	-17.54	AVG	
5	3.6724	32.00	12.97	44.97	56.00	-11.03	QP	
6	3.6724	15.80	12.97	28.77	46.00	-17.23	AVG	

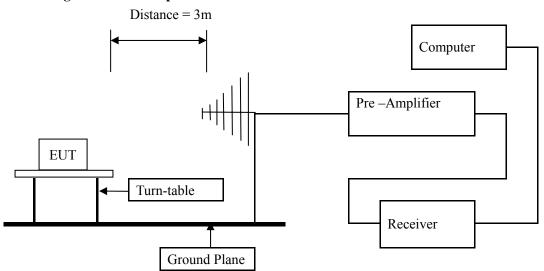
Date: 2015-04-10



6 Radiated Emission Test

- 6.1 Test Method and test Procedure:
- (1) The EUT was tested according to ANSI C63.10 –2013. The radiated test was performed at Timeway Laboratory. This site is on file with the FCC laboratory division, Registration No.899988
- (2) The EUT, peripherals were put on the turntable which table size is 1m x 1.5 m, table high 0.8 m. All set up is according to ANSI C63.10-2013.
- (3) The frequency spectrum from 30 MHz to 25 GHz was investigated. All readings from 30 MHz to 1 GHz are Quasi-peak values with a resolution bandwidth of 120 kHz. For measurement above 1GHz, peak values with RBW=VBW=1MHz and PK detector. AV value with RBW=1MHz, VBW=3MHz and RMS detector. Measurements were made at 3 meters.
- (4) The antenna high is varied from 1 m to 4 m high to find the maximum emission for each frequency.
- (5) Maximizing procedure was performed on the six (6) highest emissions to ensure EUT compliance is with all installation combinations. All data was recorded in the peak detection mode. Quasi-peak readings was performed only when an emission was found to be marginal (within -4 dB of specification limit), and are distinguished with a "QP" in the data table.
- (6) The antenna polarization: Vertical polarization and Horizontal polarization.

Block diagram of Test setup



- 6.2 Configuration of The EUT

 Same as section 5.3 of this report
- 6.3 EUT Operating Condition
 Same as section 5.4 of this report.

The report refers only to the sample tested and does not apply to the bulk.

Report No: FCC1504058-01 Page 14 of 88

Date: 2015-04-10



6.4 Radiated Emission Limit

All emission from a digital device, including any network of conductors and apparatus connected thereto, shall not exceed the level of field strength specified below:

Frequencies in restricted band are complied to limit on Paragraph 15.209 and 15.109 and RSS-210

Frequency Range (MHz)	Distance (m)	Field strength (dB µ V/m)
30-88	3	40.0
88-216	3	43.5
216-960	3	46.0
Above 960	3	54.0

Note:

- 1. RF Voltage (dBuV) = 20 log RF Voltage (uV)
- 2. In the Above Table, the higher limit applies at the band edges.
- 3. Distance refers to the distance in meters between the measuring instrument antenna and the EUT
- 4. This is a handhold device. The radiated emissions should be tested under 3-axes position (Lying, Side, and Stand), After pre-test. It was found that the worse radiated emission was get at the lying position.

Report No: FCC1504058-01 Page 15 of 88

Date: 2015-04-10



Test result

General Radiated Emission Data and Harmonics Radiated Emission Data

Radiated Emission In Horizontal (30MHz----1000MHz)

EUT set Condition: Keeping WIFI Transmitting

Results: Pass

Frequency (MHz)	Level@3m (dB \u03bc V/m)	Antenna Polarity	Limit@3m (dB \(\mu \)V/m)	
396.000	38.31	Н	46.00	
165.000	40.91	Н	43.50	
181.440	39.96	Н	43.50	
132.000	38.82	Н	43.50	
132.000	36.86	V	43.50	
198.000	41.35	V	43.50	
206.280	37.09	V	43.50	
396.000	34.33	V	46.00	

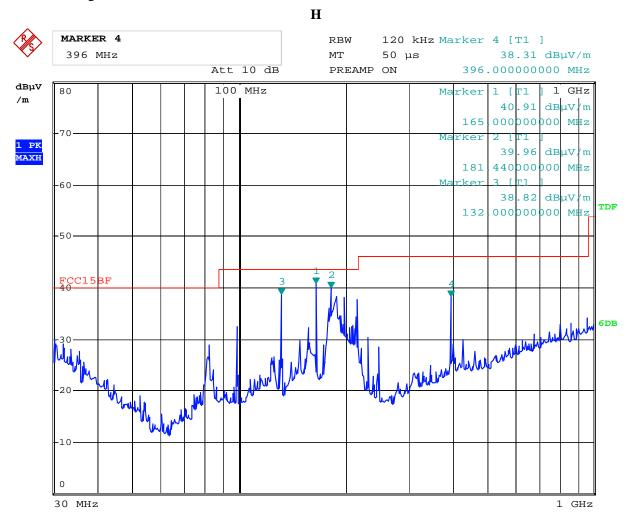
Page 16 of 88

Report No: FCC1504058-01

Date: 2015-04-10



Test Figure:



9.APR.2015 15:52:09 Date:

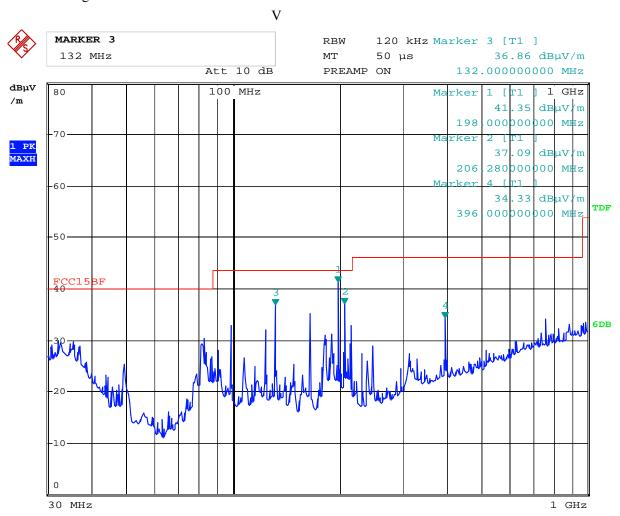
Page 17 of 88

Report No: FCC1504058-01

Date: 2015-04-10



Test Figure:



9.APR.2015 15:55:51 Date:

Report No: FCC1504058-01 Page 18 of 88

Date: 2015-04-10



Operation Mode: Keeping WIFI Transmitting under CH01 for 11g at 6Mbps

	1 0	, 0	<u> </u>
Frequency (MHz)	Level@3m (dB \u03b4 V/m)	Antenna Polarity	Limit@3m (dB \(\mu \)V/m)
4824.00	48.78 (PK)	Н	74(Peak)/ 54(AV)
4824.00	47.82 (PK)	V	74(Peak)/ 54(AV)
7236.00		H/V	74(Peak)/ 54(AV)
9648.00		H/V	74(Peak)/ 54(AV)
12060		H/V	74(Peak)/ 54(AV)
14472		H/V	74(Peak)/ 54(AV)
16884		H/V	74(Peak)/ 54(AV)
19296		H/V	74(Peak)/ 54(AV)
21708		H/V	74(Peak)/ 54(AV)
24120		H/V	74(Peak)/ 54(AV)

Note: 1. Level = Reading + AF + Cable - Preamp + Filter - Dist, Margin = Level - Limit

- 2. Remark "---" means that the emissions level is too low to be measured
- 3. For 802.11g mode 6Mbps

Date: 2015-04-10



Operation Mode: Keeping WIFI Transmitting under CH06 for 11g at 6Mbps

Frequency (MHz)	Level@3m (dB μ V/m)	Antenna Polarity	Limit@3m (dB µ V/m)	
4874.00	47.97 (PK)	Н	74(Peak)/ 54(AV)	
4874.00	48.70 (PK)	V	74(Peak)/ 54(AV)	
7311.00	1	H/V	74(Peak)/ 54(AV)	
9748.00		H/V	74(Peak)/ 54(AV)	
12185		H/V	74(Peak)/ 54(AV)	
14622		H/V	74(Peak)/ 54(AV)	
17059		H/V	74(Peak)/ 54(AV)	
19496	-	H/V	74(Peak)/ 54(AV)	
21933		H/V	74(Peak)/ 54(AV)	
24370		H/V	74(Peak)/ 54(AV)	

Note: 1. Level = Reading + AF + Cable - Preamp + Filter - Dist, Margin = Level - Limit

- 2. Remark "---" means that the emissions level is too low to be measured
- 3. For 802.11g mode 6 Mbps

Operation Mode: Keeping WIFI Transmitting under CH11 for 11g at 6Mbps

Frequency (MHz)	Level@3m (dB \u03bc V/m)	Antenna Polarity	Limit@3m (dB µ V/m)
4924	48.58 (PK)	Н	74(Peak)/ 54(AV)
4924	48.64 (PK)	V	74(Peak)/ 54(AV)
7368		H/V	74(Peak)/ 54(AV)
9848		H/V	74(Peak)/ 54(AV)
12310		H/V	74(Peak)/ 54(AV)
14772		H/V	74(Peak)/ 54(AV)
17234		H/V	74(Peak)/ 54(AV)
19696		H/V	74(Peak)/ 54(AV)
22158		H/V	74(Peak)/ 54(AV)
24620		H/V	74(Peak)/ 54(AV)

Note: 1. Level = Reading + AF + Cable - Preamp + Filter - Dist, Margin = Level - Limit

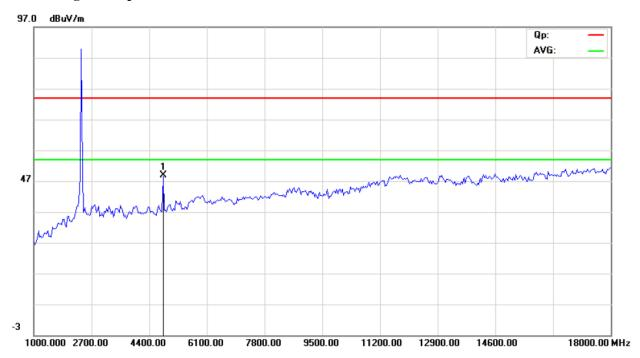
- 2. Remark "---" means that the emissions level is too low to be measured
- 3. For 802.11g mode at 6 Mbps

Date: 2015-04-10

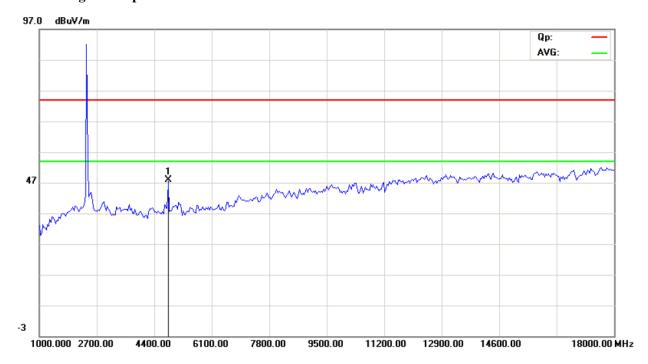


Please refer to the following test plots for details:

CH01 for 11g at 6Mbps: Horizontal



CH01 for 11g at 6Mbps: Vertical



The report refers only to the sample tested and does not apply to the bulk.

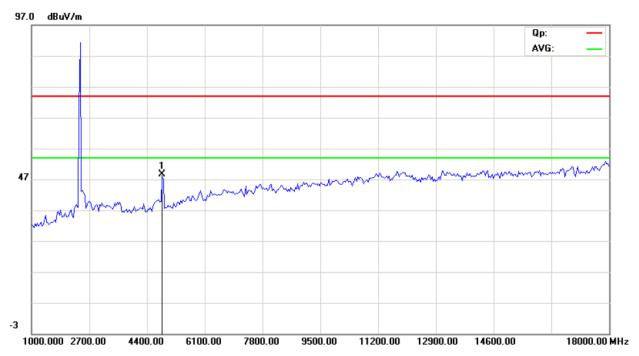
This report is issued in confidence to the client and it will be strictly treated as such by the SHENZHEN TIMEWAY TESTING LABORATORIES. It may not be reproduced rather in its entirety or in part and it may not be used for adverting. The client to whom the report is issued may, however, show or send it . or a certified copy there of prepared by the SHENZHEN TIMEWAY TESTING LABORATORIES. to his customer. Supplier or others persons directly concerned. SHENZHEN TIMEWAY TESTING LABORATORIES. will not, without the consent of the client enter into any discussion of correspondence with any third party concerning the contents of the report.

In the event of the improper use of the report. The SHENZHEN TIMEWAY TESTING LABORATORIES. reserves the rights to withdraw it and to

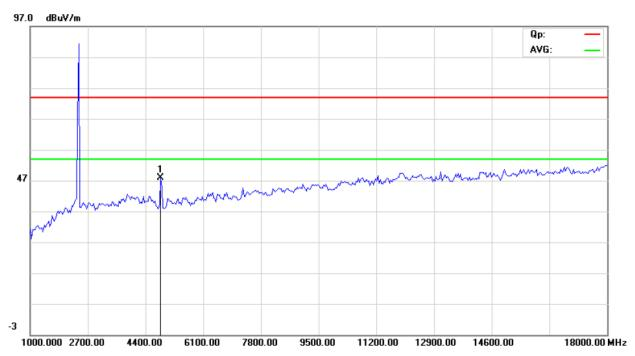
Date: 2015-04-10



CH06 for 11g at 6Mbps: Vertical



CH06 for 11g at 6Mbps: Horizontal



The report refers only to the sample tested and does not apply to the bulk.

This report refers only to the sample tested and does not apply to the bulk.

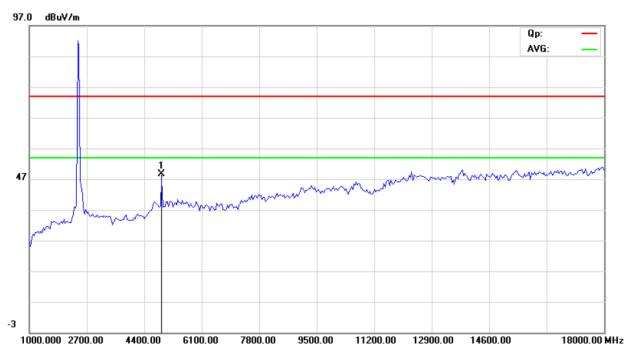
This report is issued in confidence to the client and it will be strictly treated as such by the SHENZHEN TIMEWAY TESTING LABORATORIES. It may not be reproduced rather in its entirety or in part and it may not be used for adverting. The client to whom the report is issued may, however, show or send it. or a certified copy there of prepared by the SHENZHEN TIMEWAY TESTING LABORATORIES. to his customer. Supplier or others persons directly concerned. SHENZHEN TIMEWAY TESTING LABORATORIES. will not, without the consent of the client enter into any discussion of correspondence with any third party concerning the contents of the report.

In the event of the improper use of the report. The SHENZHEN TIMEWAY TESTING LABORATORIES. reserves the rights to withdraw it and to

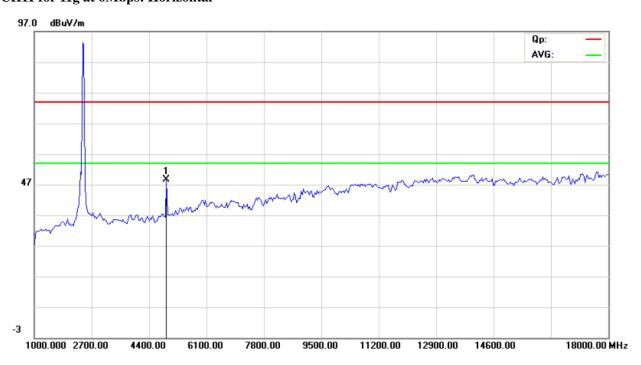
Date: 2015-04-10



CH11 for 11g at 6Mbps: Vertical



CH11 for 11g at 6Mbps: Horizontal



Note: For radiated Emissions from 18-25GHz, it is only the floor noise.

Date: 2015-04-10



Operation Mode: Keeping WIFI Transmitting under CH01 for 11b at 11Mbps

Frequency (MHz)	Level@3m (dB \u03b4 V/m)	Antenna Polarity	Limit@3m (dB µ V/m)
4824.00	47.82 (PK)	Н	74(Peak)/ 54(AV)
4824.00	48.09 (PK)	V	74(Peak)/ 54(AV)
7236.00		H/V	74(Peak)/ 54(AV)
9648.00	-	H/V	74(Peak)/ 54(AV)
12060		H/V	74(Peak)/ 54(AV)
14472		H/V	74(Peak)/ 54(AV)
16684		H/V	74(Peak)/ 54(AV)
19296	-	H/V	74(Peak)/ 54(AV)
21708		H/V	74(Peak)/ 54(AV)
24120	-	H/V	74(Peak)/ 54(AV)

Note: 1. Level = Reading + AF + Cable - Preamp + Filter - Dist, Margin = Level - Limit

- 2. Remark "---" means that the emissions level is too low to be measured
- 3. For 802.11b mode 11Mbps

Operation Mode: Keeping WIFI Transmitting under CH06 for 11b at 11Mbps

Frequency (MHz)	Level@3m (dB \u03b4 V/m)	Antenna Polarity	Limit@3m (dB \u03b4 V/m)
4874.00	47.42 (PK)	Н	74(Peak)/ 54(AV)
4874.00	47.76 (PK)	V	74(Peak)/ 54(AV)
7311.00		H/V	74(Peak)/ 54(AV)
9748.00		H/V	74(Peak)/ 54(AV)
12185		H/V	74(Peak)/ 54(AV)
14622		H/V	74(Peak)/ 54(AV)
17059		H/V	74(Peak)/ 54(AV)
19496		H/V	74(Peak)/ 54(AV)
21933		H/V	74(Peak)/ 54(AV)
24370		H/V	74(Peak)/ 54(AV)

Note: 1. Level = Reading + AF + Cable - Preamp + Filter - Dist, Margin = Level - Limit

- 2. Remark "---" means that the emissions level is too low to be measured
- 3. For 802.11b mode 11Mbps

Report No: FCC1504058-01 Page 24 of 88

Date: 2015-04-10



Operation Mode: Keeping WIFI Transmitting under CH11 for 11b at 11Mbps

Frequency (MHz)	Level@3m (dB μ V/m)	Antenna Polarity	Limit@3m (dB \u03b4 V/m)	
4924	46.79 (PK)	Н	74(Peak)/ 54(AV)	
4924	48.63 (PK)	V	74(Peak)/ 54(AV)	
7368	1	H/V	74(Peak)/ 54(AV)	
9848		H/V	74(Peak)/ 54(AV)	
12310		H/V	74(Peak)/ 54(AV)	
14772		H/V	74(Peak)/ 54(AV)	
17234		H/V	74(Peak)/ 54(AV)	
19696	-	H/V	74(Peak)/ 54(AV)	
22158		H/V	74(Peak)/ 54(AV)	
24620		H/V	74(Peak)/ 54(AV)	

Note: 1. Level = Reading + AF + Cable - Preamp + Filter - Dist, Margin = Level - Limit

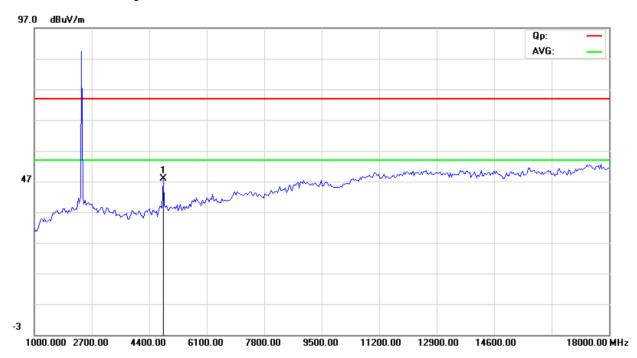
- 2. Remark "---" means that the emissions level is too low to be measured
- 3. For 802.11b mode at 11Mbps

Date: 2015-04-10

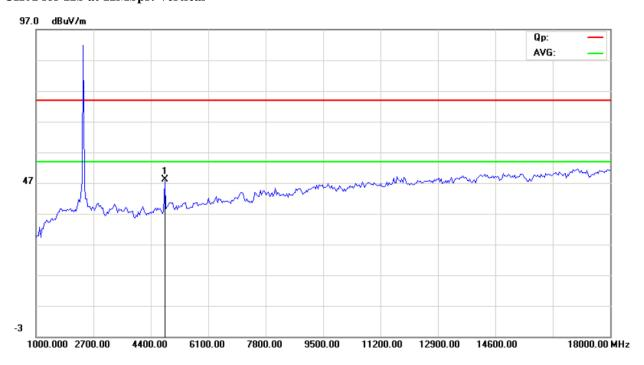


Please refer to the following test plots for details:

CH01 for 11b at 11Mbps: Horizontal



CH01 for 11b at 11Mbps: Vertical



The report refers only to the sample tested and does not apply to the bulk.

This report is issued in confidence to the client and it will be strictly treated as such by the SHENZHEN TIMEWAY TESTING LABORATORIES. It may not be reproduced rather in its entirety or in part and it may not be used for adverting. The client to whom the report is issued may, however, show or send it . or a certified copy there of prepared by the SHENZHEN TIMEWAY TESTING LABORATORIES. to his customer. Supplier or others persons directly concerned. SHENZHEN TIMEWAY TESTING LABORATORIES. will not, without the consent of the client enter into any discussion of correspondence with any third party concerning the contents of the report

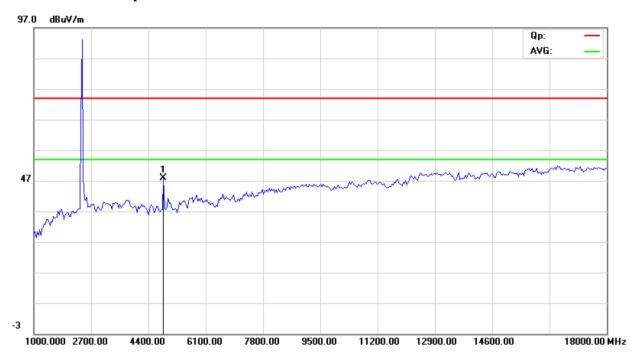
discussion of correspondence with any third party concerning the contents of the report.

In the event of the improper use of the report. The SHENZHEN TIMEWAY TESTING LABORATORIES, reserves the rights to withdraw it and to adopt any other remedies which may be appropriate.

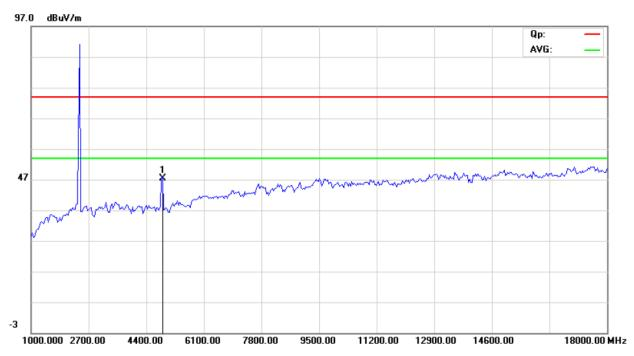
Date: 2015-04-10



CH06 for 11b at 11Mbps: Vertical



CH06 for 11b at 11Mbps: Horizontal



The report refers only to the sample tested and does not apply to the bulk.

This report refers only to the sample tested and does not apply to the bulk.

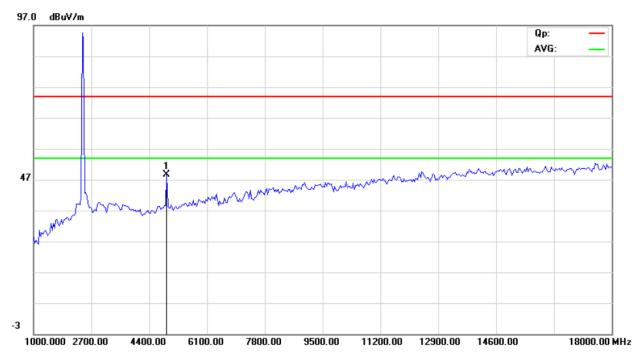
This report is issued in confidence to the client and it will be strictly treated as such by the SHENZHEN TIMEWAY TESTING LABORATORIES. It may not be reproduced rather in its entirety or in part and it may not be used for adverting. The client to whom the report is issued may, however, show or send it. or a certified copy there of prepared by the SHENZHEN TIMEWAY TESTING LABORATORIES. to his customer. Supplier or others persons directly concerned. SHENZHEN TIMEWAY TESTING LABORATORIES. will not, without the consent of the client enter into any discussion of correspondence with any third party concerning the contents of the report.

In the event of the improper use of the report. The SHENZHEN TIMEWAY TESTING LABORATORIES. reserves the rights to withdraw it and to

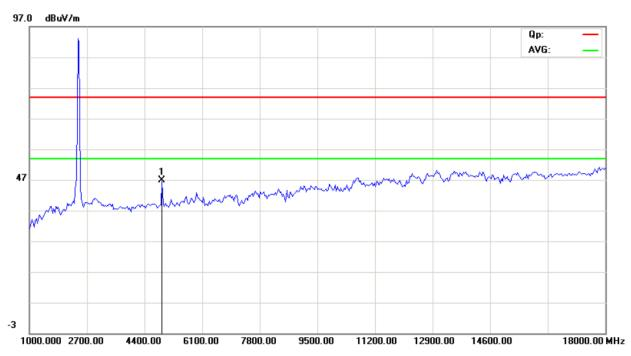
Date: 2015-04-10



CH11 for 11b at 11Mbps: Vertical



CH11 for 11b at 11Mbps: Horizontal



Note: For radiated Emissions from 18-25GHz, it is only the floor noise.

The report refers only to the sample tested and does not apply to the bulk.

This report is issued in confidence to the client and it will be strictly treated as such by the SHENZHEN TIMEWAY TESTING LABORATORIES. It may not be reproduced rather in its entirety or in part and it may not be used for adverting. The client to whom the report is issued may, however, show or send it . or a certified copy there of prepared by the SHENZHEN TIMEWAY TESTING LABORATORIES. to his customer. Supplier or others persons directly concerned. SHENZHEN TIMEWAY TESTING LABORATORIES. will not, without the consent of the client enter into any discussion of correspondence with any third party concerning the contents of the report.

In the event of the improper use of the report. The SHENZHEN TIMEWAY TESTING LABORATORIES, reserves the rights to withdraw it and to

Date: 2015-04-10



Operation Mode: Keeping WIFI Transmitting under CH01 for 11n HT20 at 72Mbps

Frequency (MHz)	Level@3m (dB \u03b4 V/m)	Antenna Polarity	Limit@3m (dB \u03b4 V/m)	
4824.00	49.35 (PK)	Н	74(Peak)/ 54(AV)	
4824.00	49.09 (PK)	V	74(Peak)/ 54(AV)	
7236.00		H/V	74(Peak)/ 54(AV)	
9648.00		H/V	74(Peak)/ 54(AV)	
12060	H/V		74(Peak)/ 54(AV)	
14472		H/V	74(Peak)/ 54(AV)	
16684		H/V	74(Peak)/ 54(AV)	
19296		H/V	74(Peak)/ 54(AV)	
21708		H/V	74(Peak)/ 54(AV)	
24120		H/V	74(Peak)/ 54(AV)	

Note: 1. Level = Reading + AF + Cable - Preamp + Filter - Dist, Margin = Level - Limit

- 2. Remark "---" means that the emissions level is too low to be measured
- 3. For 802.11n (HT20) mode 72Mbps

Operation Mode: Keeping WIFI Transmitting under CH06 for 11n HT20 at 72Mbps

Frequency (MHz)	Level@3m (dB \u03b4 V/m)	Antenna Polarity	Limit@3m (dB \mu V/m)
4874.00	48.04 (PK)	Н	74(Peak)/ 54(AV)
4874.00	50.38 (PK)	V	74(Peak)/ 54(AV)
7311.00		H/V	74(Peak)/ 54(AV)
9748.00		H/V	74(Peak)/ 54(AV)
12185		H/V	74(Peak)/ 54(AV)
14622		H/V	74(Peak)/ 54(AV)
17059		H/V	74(Peak)/ 54(AV)
19496		H/V	74(Peak)/ 54(AV)
21933	H/V		74(Peak)/ 54(AV)
24370		H/V	74(Peak)/ 54(AV)

Note: 1. Level = Reading + AF + Cable - Preamp + Filter - Dist, Margin = Level - Limit

- 2. Remark "---" means that the emissions level is too low to be measured
- 3. For 802.11n (HT20) mode 72Mbps

Report No: FCC1504058-01 Page 29 of 88

Date: 2015-04-10



Operation Mode: Keeping WIFI Transmitting under CH11 for 11n HT20 at 72Mbps

Frequency (MHz)	Level@3m (dB \u03b4 V/m)	Antenna Polarity	Limit@3m (dB µ V/m)
4924	48.69 (PK)	Н	74(Peak)/ 54(AV)
4924	48.64 (PK)	V	74(Peak)/ 54(AV)
7368		H/V	74(Peak)/ 54(AV)
9848		H/V	74(Peak)/ 54(AV)
12310		H/V	74(Peak)/ 54(AV)
14772		H/V	74(Peak)/ 54(AV)
17234		H/V	74(Peak)/ 54(AV)
19696		H/V	74(Peak)/ 54(AV)
22158		H/V	74(Peak)/ 54(AV)
24620		H/V	74(Peak)/ 54(AV)

Note: 1. Level = Reading + AF + Cable - Preamp + Filter - Dist, Margin = Level - Limit

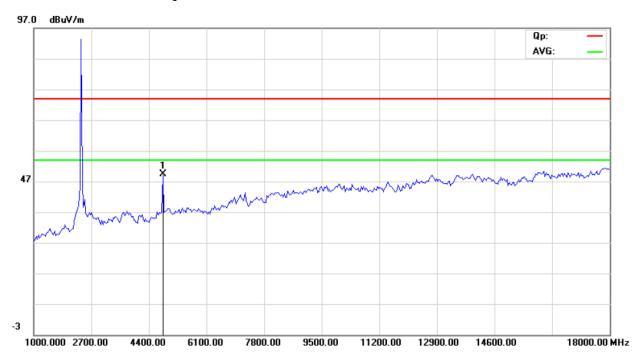
- 2. Remark "---" means that the emissions level is too low to be measured
- 3. For 802.11n (HT20) mode 72Mbps

Date: 2015-04-10

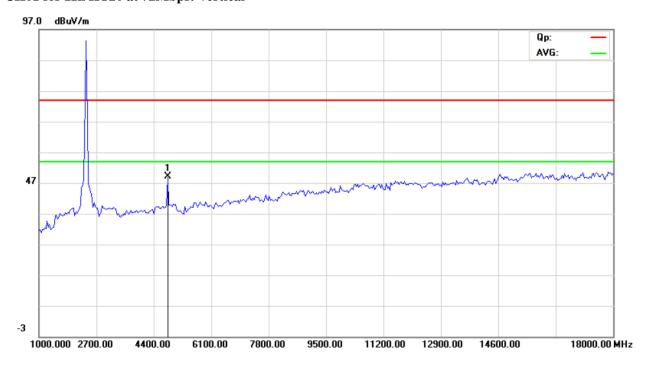


Please refer to the following test plots for details:

CH01 for 11n HT20 at 72Mbps: Horizontal



CH01 for 11n HT20 at 72Mbps: Vertical



The report refers only to the sample tested and does not apply to the bulk.

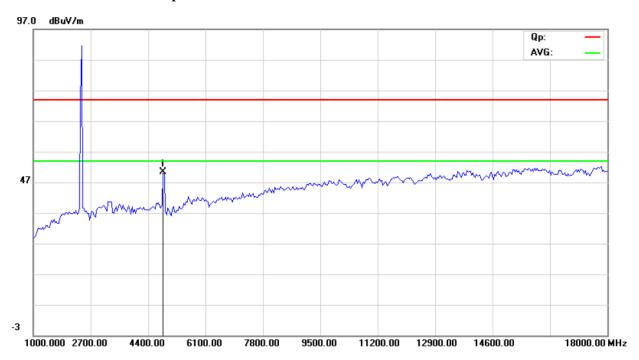
This report is issued in confidence to the client and it will be strictly treated as such by the SHENZHEN TIMEWAY TESTING LABORATORIES. It may not be reproduced rather in its entirety or in part and it may not be used for adverting. The client to whom the report is issued may, however, show or send it or a certified copy there of prepared by the SHENZHEN TIMEWAY TESTING LABORATORIES. to his customer. Supplier or others persons directly concerned. SHENZHEN TIMEWAY TESTING LABORATORIES. will not, without the consent of the client enter into any discussion of correspondence with any third party concerning the contents of the report.

In the event of the improper use of the report. The SHENZHEN TIMEWAY TESTING LABORATORIES. reserves the rights to withdraw it and to

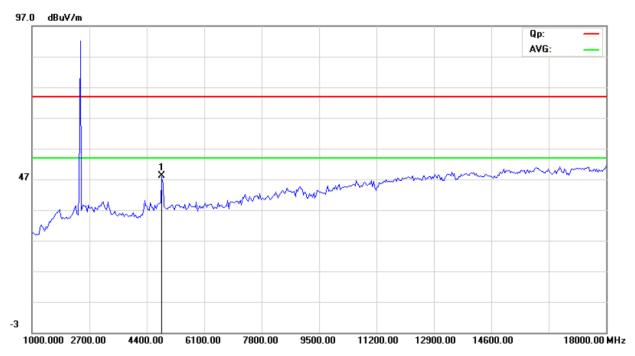
Date: 2015-04-10



CH06 for 11n HT20 at 72Mbps: Vertical



CH06 for 11n HT20 at 72Mbps: Horizontal



The report refers only to the sample tested and does not apply to the bulk.

This report refers only to the sample tested and does not apply to the bulk.

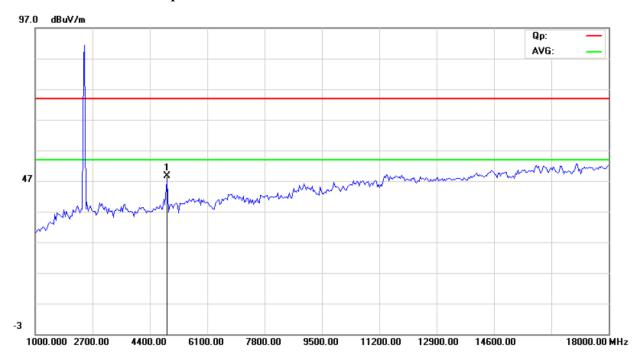
This report is issued in confidence to the client and it will be strictly treated as such by the SHENZHEN TIMEWAY TESTING LABORATORIES. It may not be reproduced rather in its entirety or in part and it may not be used for adverting. The client to whom the report is issued may, however, show or send it. or a certified copy there of prepared by the SHENZHEN TIMEWAY TESTING LABORATORIES. to his customer. Supplier or others persons directly concerned. SHENZHEN TIMEWAY TESTING LABORATORIES. will not, without the consent of the client enter into any discussion of correspondence with any third party concerning the contents of the report.

In the event of the improper use of the report. The SHENZHEN TIMEWAY TESTING LABORATORIES. reserves the rights to withdraw it and to

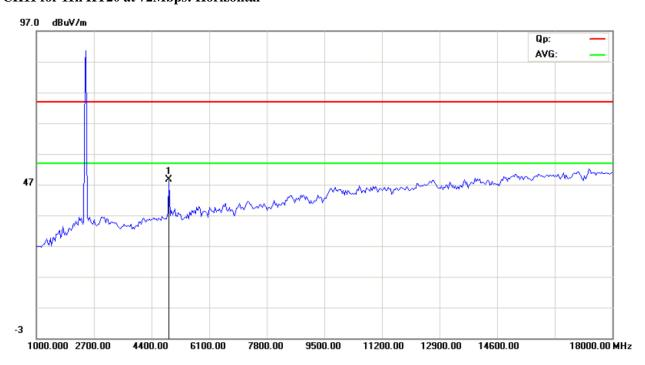
Date: 2015-04-10



CH11 for 11n HT20 at 72Mbps: Vertical



CH11 for 11n HT20 at 72Mbps: Horizontal



Note: For radiated Emissions from 18-25GHz, it is only the floor noise.

The report refers only to the sample tested and does not apply to the bulk.

This report is issued in confidence to the client and it will be strictly treated as such by the SHENZHEN TIMEWAY TESTING LABORATORIES. It may not be reproduced rather in its entirety or in part and it may not be used for adverting. The client to whom the report is issued may, however, show or send it . or a certified copy there of prepared by the SHENZHEN TIMEWAY TESTING LABORATORIES. to his customer. Supplier or others persons directly concerned. SHENZHEN TIMEWAY TESTING LABORATORIES. will not, without the consent of the client enter into any discussion of correspondence with any third party concerning the contents of the report.

In the event of the improper use of the report. The SHENZHEN TIMEWAY TESTING LABORATORIES, reserves the rights to withdraw it and to

Page 33 of 88

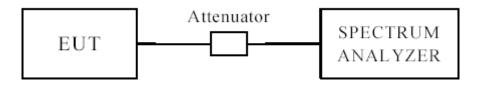
Report No: FCC1504058-01

Date: 2015-04-10



7.0 6dB Bandwidth Measurement

7.1 Test Setup



7.2 Limits of 6dB Bandwidth Measurement

The minimum of 6dB Bandwidth Measurement is >500 kHz

7.3 Test Procedure

- 1. Set resolution bandwidth (RBW) = 100 kHz
- 2. Set the video bandwidth (VBW) \geq 3 x RBW.
- 3. Detector = Peak.
- 4. Trace mode = max hold.
- 5. Sweep = auto couple.
- 6. Allow the trace to stabilize.
- 7. Measure the maximum width of the emission that is constrained by the frequencies associated with the two outermost amplitude points (upper and lower) that are attenuated by 6 dB relative to the maximum level measured in the fundamental emission.

7.4 Test Result

Report No: FCC1504058-01 Page 34 of 88

Date: 2015-04-10



6dB Occupied Bandwidth

EUT		TABLET PC	2	Mod	el	PLT7649		49
Mode		802.11b		Input Voltage			AC120)V
Temperati	ure	24 deg. C,		Humidity			56% R	Н
Channel	Char	nnel Frequency (MHz)	Tra R	ata nsfer ate bps)	6 dB Band (MHz		Minimum Limit (MHz)	Pass/ Fail
1		2412		1	10.04	1	0.5	Pass
6		2437		1	10.04	1	0.5	Pass
11		2462		1	10.04	1	0.5	Pass
1		2412		11	9.32		0.5	Pass
6		2437		11	9.32		0.5	Pass
11		2462		11	9.32		0.5	Pass

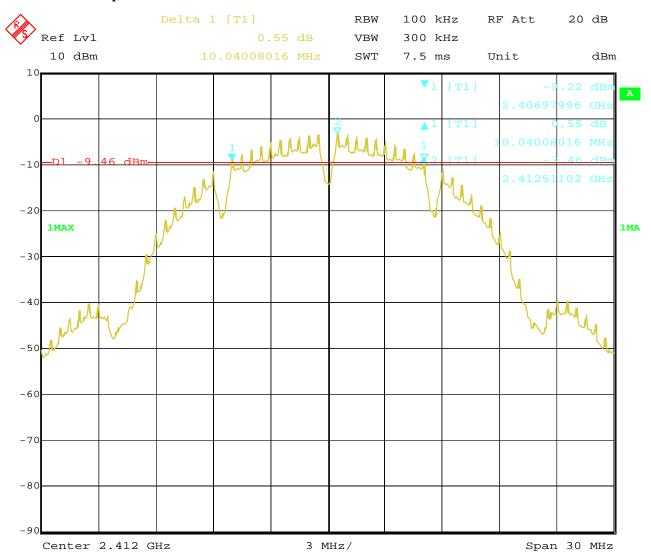
Page 35 of 88

Report No: FCC1504058-01

Date: 2015-04-10



1. 802.11b at 1Mbps of CH01



30.MAR.2015 17:40:29 Date:

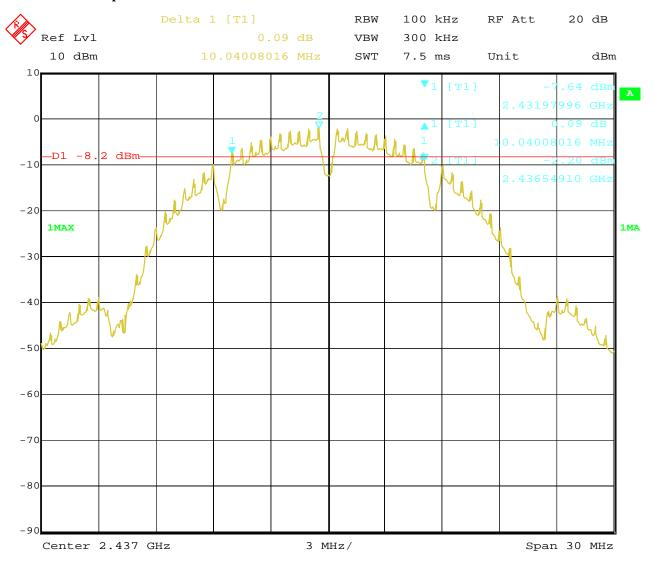
Page 36 of 88

Report No: FCC1504058-01

Date: 2015-04-10



2. 802.11b at 1Mbps of CH06



30.MAR.2015 17:59:47 Date:

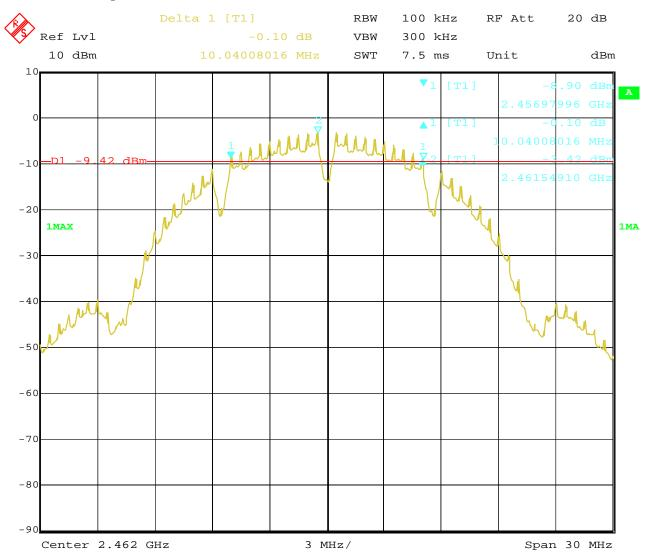
Page 37 of 88

Report No: FCC1504058-01

Date: 2015-04-10



3. 802.11b at 1Mbps of CH11



30.MAR.2015 18:03:06 Date:

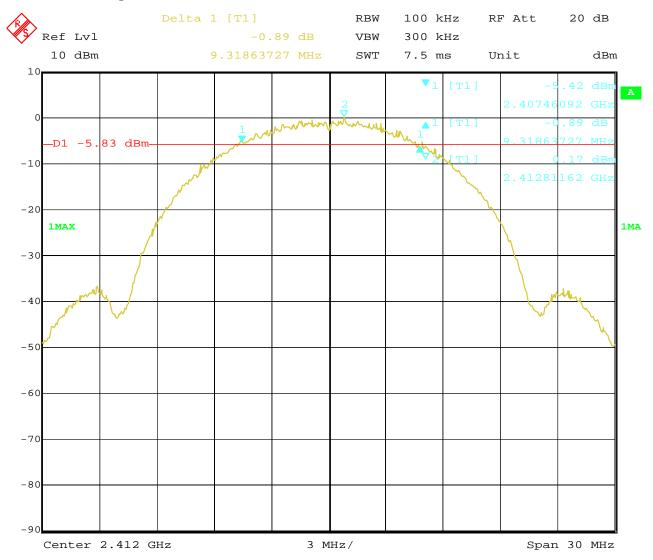
Page 38 of 88

Report No: FCC1504058-01

Date: 2015-04-10



4. 802.11b at 11Mbps of CH01



30.MAR.2015 17:45:59 Date:

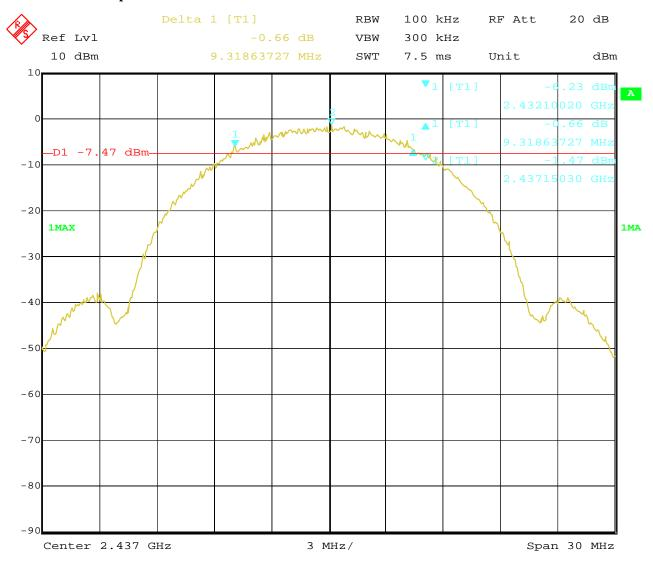
Page 39 of 88

Report No: FCC1504058-01

Date: 2015-04-10



5. 802.11b at 11Mbps of CH06



30.MAR.2015 17:51:53 Date:

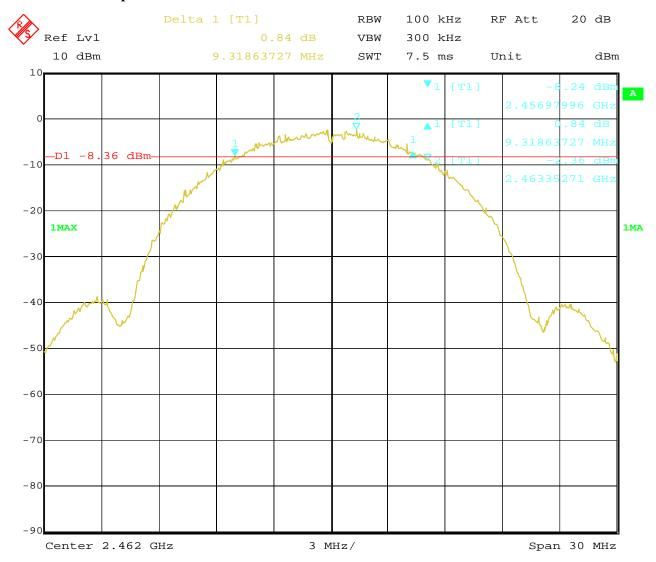
Page 40 of 88

Report No: FCC1504058-01

Date: 2015-04-10



6. 802.11b at 11Mbps of CH11



30.MAR.2015 18:09:51 Date:

Report No: FCC1504058-01 Page 41 of 88

Date: 2015-04-10



6dB Occupied Bandwidth

EUT		TABLET PC	l ,	Model PLT7649		9		
Mode		802.11g		Input Voltage			AC120	V
Temperat	ure	24 deg. C,		Humidity			56% RI	I
Channel	Chai	nnel Frequency (MHz)	Tra R	Oata Insfer Late Ibps)	6 dB Bandwidth (MHz)		ridth Minimum Limit (MHz) Pass/ Fail	
1		2412		6	16.41		0.5	Pass
6		2437		6	16.41		0.5	Pass
11		2462		6	16.41		0.5	Pass

Page 42 of 88

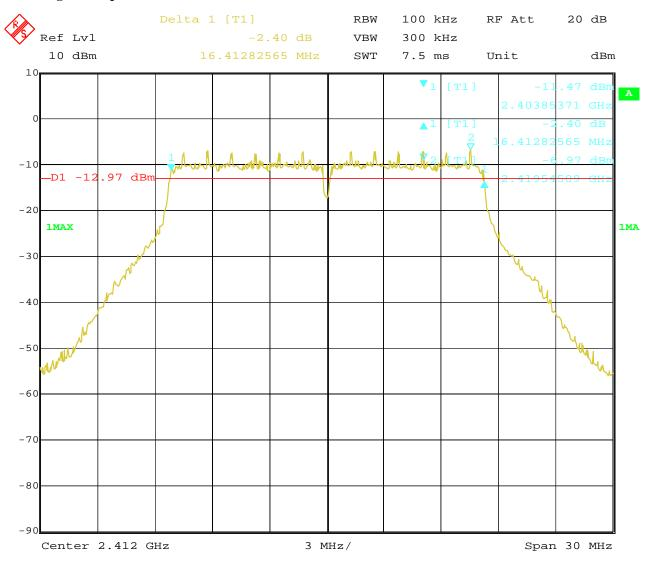
Report No: FCC1504058-01

Date: 2015-04-10



Test Plots:

1. 802.11g at 6Mbps of CH01



30.MAR.2015 17:43:05 Date:

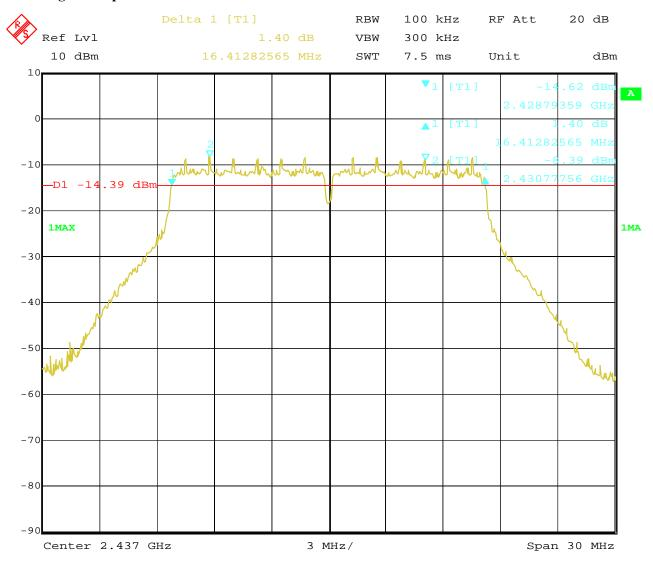
Page 43 of 88

Report No: FCC1504058-01

Date: 2015-04-10



2. 802.11g at 6Mbps of CH06



30.MAR.2015 17:56:19 Date:

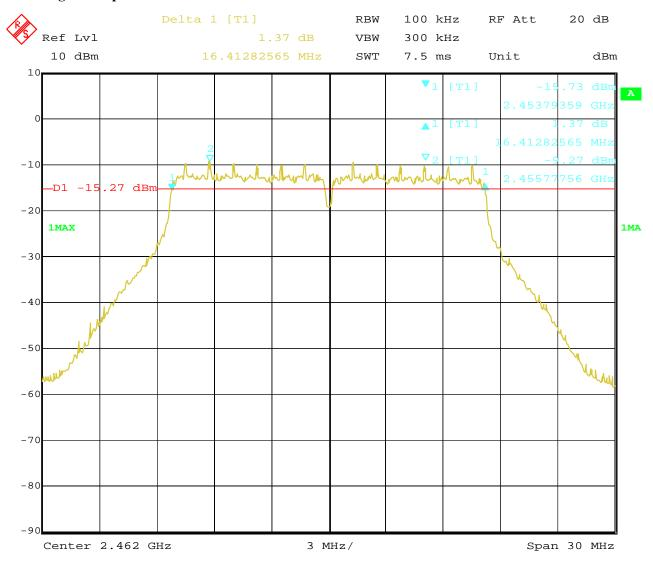
Page 44 of 88

Report No: FCC1504058-01

Date: 2015-04-10



3. 802.11g at 6Mbps of CH11



30.MAR.2015 18:05:46 Date:

Report No: FCC1504058-01 Page 45 of 88

Date: 2015-04-10



6dB Occupied Bandwidth

EUT		TABLET PC Model		odel	PLT7649				
Mode		802.11n HT	20	Input Voltage			AC120V		
Temperati	ure	24 deg. C,		Hu	midity		56% R	tH .	
Channel	Chai	nnel Frequency (MHz)	Trans Rat	Data ransfer 6 dB Bandwidth Rate (MHz) Mbps)		dth Minimum Limit (MHz) Pass/ Fail			
1		2412	412 72		17.50	6	0.5	Pass	
6		2437	72 17.56		6	0.5	Pass		
11		2462	72		17.50	6	0.5	Pass	

Page 46 of 88

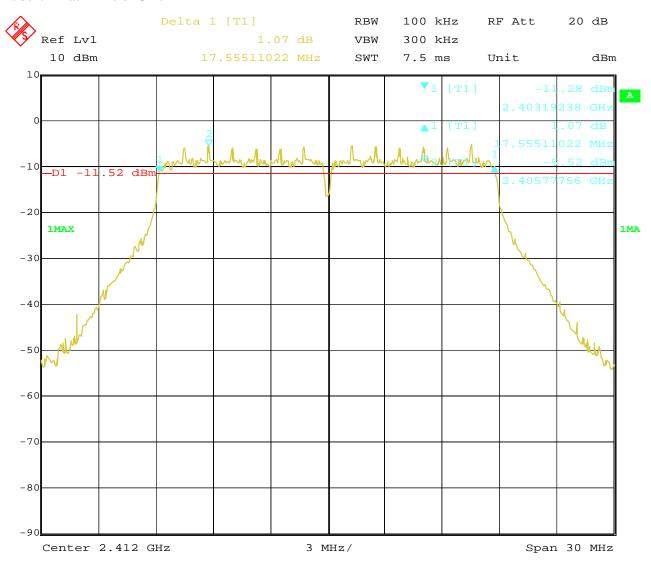
Report No: FCC1504058-01

Date: 2015-04-10



Test Plots:

1. 802.11n at HT20 of CH01



30.MAR.2015 18:18:46 Date:

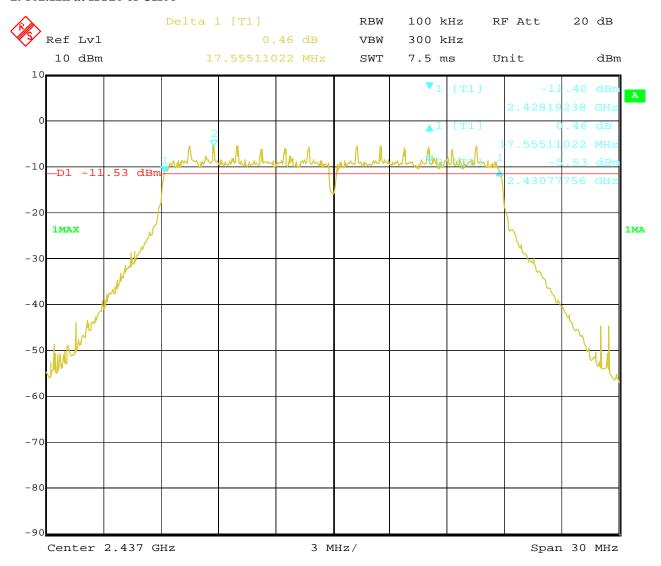
Page 47 of 88

Report No: FCC1504058-01

Date: 2015-04-10



2. 802.11n at HT20 of CH06



30.MAR.2015 18:16:43 Date:

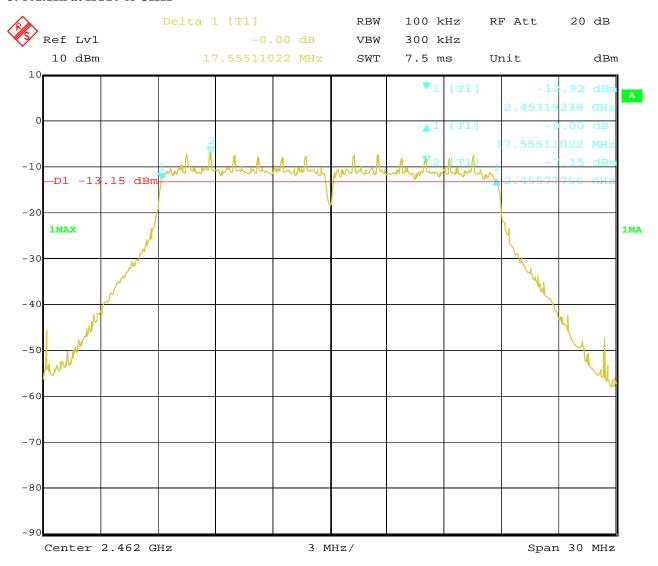
Page 48 of 88

Report No: FCC1504058-01

Date: 2015-04-10



3. 802.11n at HT20 of CH11



30.MAR.2015 18:12:54 Date:

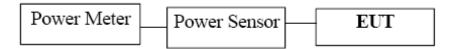
Date: 2015-04-10



Page 49 of 88

8. Maximum Peak Output Power

8.1 Test Setup



8.2 Limits of Maximum Peak Output Power

The Maximum Peak Output Power Measurement is 30dBm.

8.3 Test Procedure

The RF power output was measured with a Power meter connected to the RF Antenna connector (conducted measurement) while EUT was operating in transmit mode at the appropriate centre frequency.

Note: the peak power was measured

Date: 2015-04-10



8.4Test Results

EUT	TABLET PC	Model	PLT7649			
Mode	802.11b	Input Voltage		AC120V		
Temperature	24 deg. C,	Humidity	56% RH			
Channel	Channel Frequency	Max. Power (Output	Power Limit	Pass/ Fail	
Chamie	(MHz)	(dBm)		(dBm)		
1	2412	9.61		30 Pass		
6	2437	9.23	30 Pass		Pass	
11	2462	8.68		30	Pass	

Note: 1. At finial test to get the worst-case emission at 11Mbps for CH01, CH06 and CH11

2. The result basic equation calculation as follow:

Peak Power Output = Peak Power Reading + Cable loss + Attenuator

3. The worse case was recorded

EUT	TABLET PC	Model	PLT7649			
Mode	802.11g	Input Voltage		AC120V		
Temperature	24 deg. C,	Humidity	56% RH			
Channal	Channel Frequency	Max. Powe	r Output	Power Limit	Pass/ Fail	
Channel	(MHz)	(dBn	n)	(dBm)		
1	2412	7.72	2 30 Pass		Pass	
6	2437	7.39	30		Pass	
11	2462	6.86	5 30 Pass		Pass	

Note: 1. At finial test to get the worst-case emission at 6Mbps for CH01, CH06 and CH11

2. The result basic equation calculation as follow:

Peak Power Output = Peak Power Reading + Cable loss + Attenuator

3. The worse case was recorded

Report No: FCC1504058-01 Page 51 of 88

Date: 2015-04-10



EUT	TABLET PC	Model		PLT764	9
Mode	802.11n (HT20)	Input Voltage	AC120V		V
Temperature	24 deg. C,	Humidity		56% RH	
Channel	Channel Frequency (MHz)	Max. Power (dBm	•	Power Limit (dBm)	Pass/ Fail
1	2412	8.02		30	Pass
6	2437	7.85		30	Pass
11	2462	7.16	7.16		Pass

Note: 1. At finial test to get the worst-case emission at 72Mbps 11n HT20 for CH01, CH06 and CH11

2. The result basic equation calculation as follow: Peak Power Output = Peak Power Reading + Cable loss + Attenuator

3. The worse case was recorded

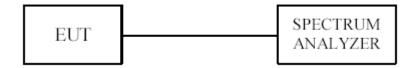
Report No: FCC1504058-01 Page 52 of 88

Date: 2015-04-10



9. Power Spectral Density Measurement

9.1 Test Setup



9.2 Limits of Power Spectral Density Measurement

The Maximum Power Spectral Density Measurement is 8dBm.

9.3 Test Procedure

- 1. Use this procedure when the maximum peak conducted output power in the fundamental emission is used to demonstrate compliance.
- 2. Set the RBW = 10 kHz.
- 3. Set the VBW \geq 30 kHz.
- 4. Set the span to 1.5 times the DTS channel bandwidth.
- 5. Detector = peak.
- 6. Sweep time = auto couple.
- 7. Trace mode = max hold.
- 8. Allow trace to fully stabilize.
- 9. Use the peak marker function to determine the maximum amplitude level.
- 10. If measured value exceeds limit, reduce RBW (no less than 3 kHz) and repeat.
- 11. The resulting peak PSD level must be ≤ 8 dBm.

Report No: FCC1504058-01 Page 53 of 88

Date: 2015-04-10



9.4Test Result

EUT		TABLET PC	Model	PLT7649	
Mode		802.11b 11Mbps	Input Voltage	AC120V	
Temperatur	e	24 deg. C,	Humidity	56% RH	
Channal	Channel Frequency		Final RF Power	Maximum Limit	Pass/ Fail
Channel		(MHz)	Level (dBm)	(dBm)	
			11Mbps		
1		2412	-10.96	8	Pass
6		2437	-12.15	8	Pass
11		2462	-14.01	8	Pass

EUT		TABLET PC	Model	PLT7649	
Mode		802.11b 1Mbps	Input Voltage	AC120V	
Temperatur	e	24 deg. C,	Humidity	56% RH	
Channel	Channel Frequency		Final RF Power	Maximum Limit	Pass/ Fail
Channel		(MHz)	Level (dBm)	(dBm)	
			1Mbps		
1		2412	-10.86	8	Pass
6	5 2437		-12.33	8	Pass
11		2462	-12.54	8	Pass

Report No: FCC1504058-01 Page 54 of 88

Date: 2015-04-10



EUT		TABLET PC	Model	PLT7649		
Mode		802.11g 6Mbps	Input Voltage	AC120V		
Temperatur	e	24 deg. C,	Humidity	56% RH		
Channel	Channel Frequency		Final RF Power	Maximum Limit	Pass/ Fail	
Channel		(MHz)	Level (dBm)	(dBm)		
			6Mbps			
1		2412	-15.46	8	Pass	
6		2437	-15.67	8	Pass	
11		2462	-17.56	8	Pass	

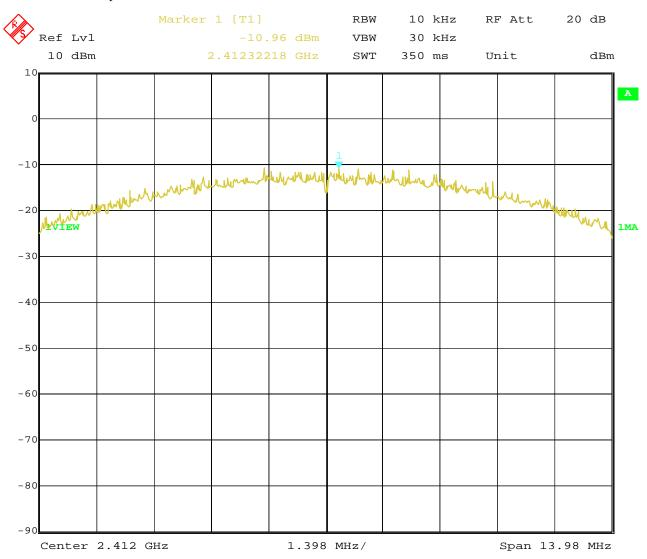
EUT		TABLET PC	Model	PLT7649	
Mode		802.11n HT20 72Mbps	Input Voltage	AC120V	
Temperatur	e	24 deg. C,	Humidity	56% RH	
Channel	Cha	annel Frequency (MHz)	Final RF Power Level (dBm)	Maximum Limit (dBm)	Pass/ Fail
			72Mbps		
1		2412 -14.42		8	Pass
6		2437	-13.61	8	Pass
11		2462	-15.67	8	Pass

Date: 2015-04-10



9.5 Photo of Power Spectral Density Measurement

1.802.11b at 11Mbps of CH01



31.MAR.2015 11:16:22 Date:

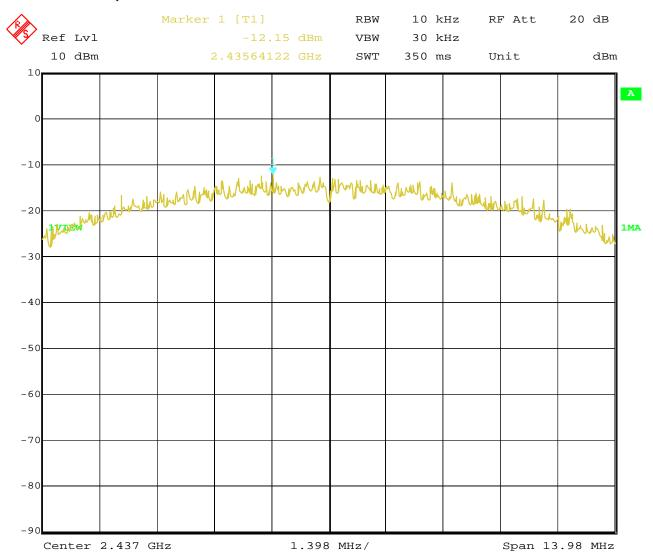
Page 56 of 88

Report No: FCC1504058-01

Date: 2015-04-10



2. 802.11b at 11Mbps at CH06



31.MAR.2015 11:16:59 Date:

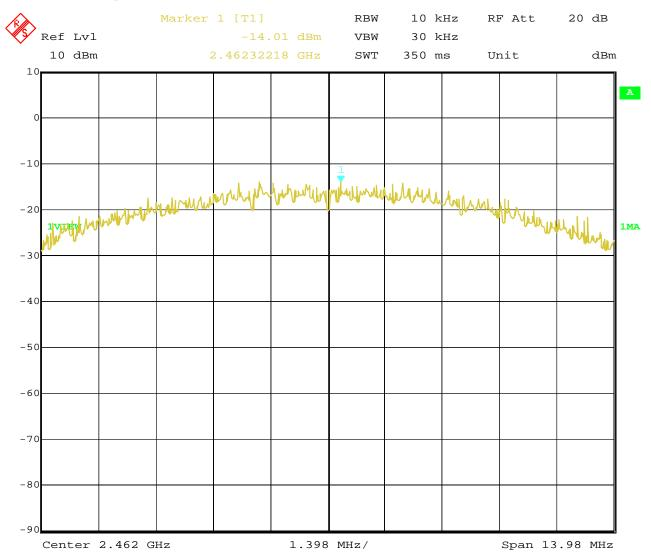
Page 57 of 88

Report No: FCC1504058-01

Date: 2015-04-10



3. 802.11b at 11Mbps of CH11



31.MAR.2015 11:17:40 Date:

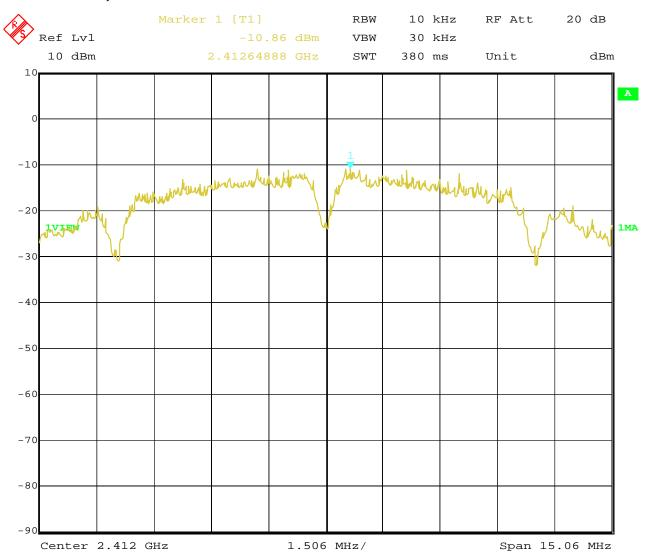
Page 58 of 88

Report No: FCC1504058-01

Date: 2015-04-10



4. 802.11b at 1Mbps of CH1



31.MAR.2015 11:23:07 Date:

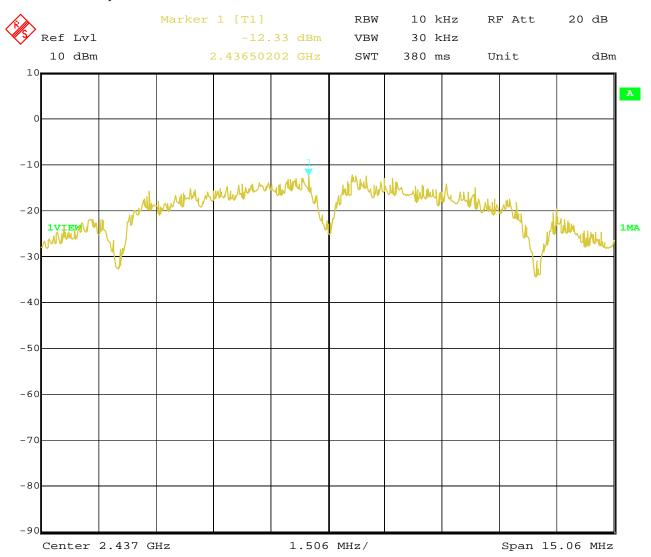
Page 59 of 88

Report No: FCC1504058-01

Date: 2015-04-10



5. 802.11b at 1Mbps of CH6



31.MAR.2015 11:23:33 Date:

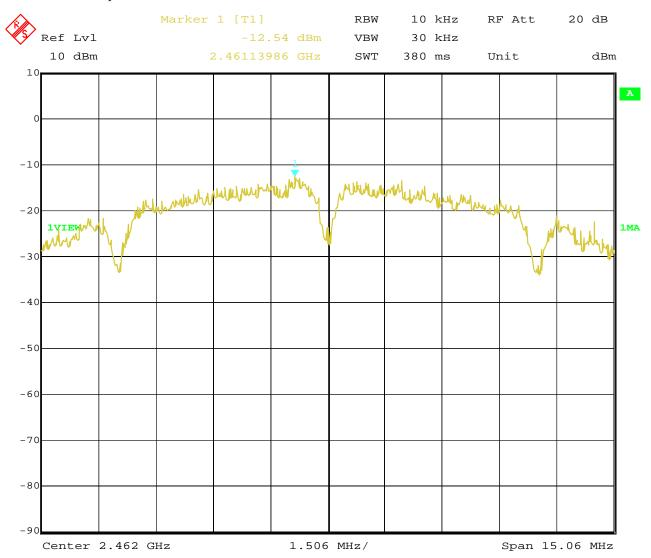
Page 60 of 88

Report No: FCC1504058-01

Date: 2015-04-10



6. 802.11b at 1Mbps of CH11



31.MAR.2015 11:24:02 Date:

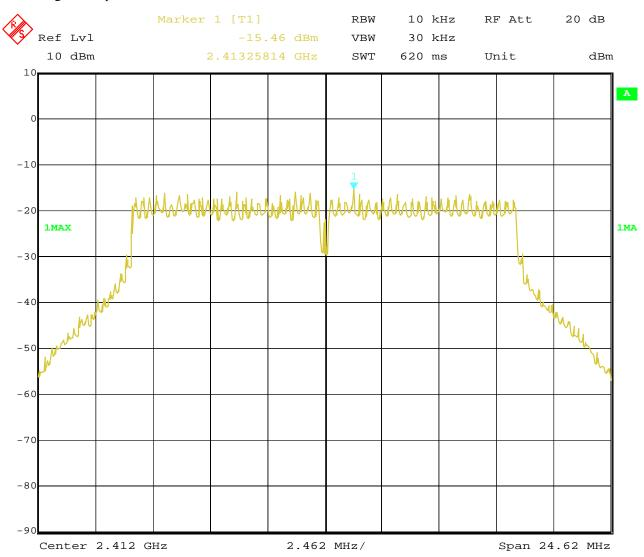
Page 61 of 88

Report No: FCC1504058-01

Date: 2015-04-10



7. 802.11g at 6Mbps of CH1



31.MAR.2015 11:22:31 Date:

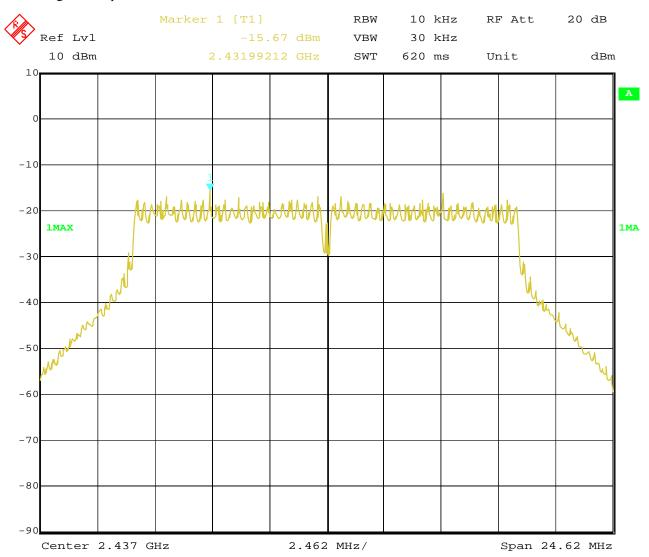
Page 62 of 88

Report No: FCC1504058-01

Date: 2015-04-10



8. 802.11g at 6 Mbps of CH6



31.MAR.2015 11:21:39 Date:

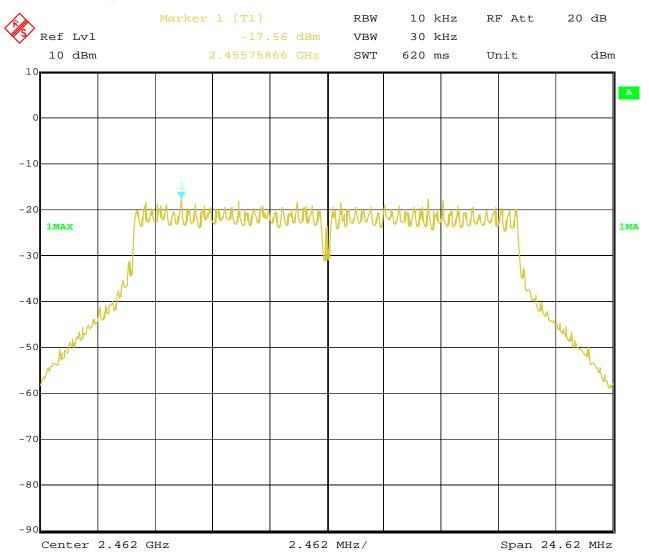
Page 63 of 88

Report No: FCC1504058-01

Date: 2015-04-10



9. 802.11g at 6 Mbps of CH11



31.MAR.2015 11:19:37 Date:

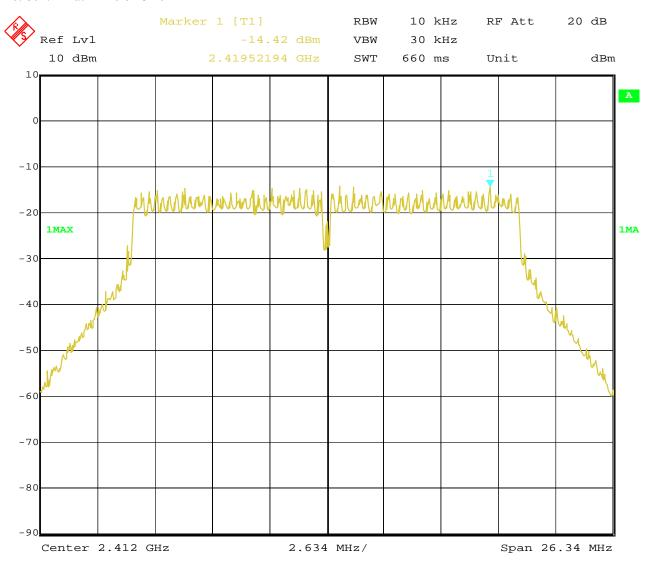
Page 64 of 88

Report No: FCC1504058-01

Date: 2015-04-10



10. 802.11n at HT20 of CH01



31.MAR.2015 11:26:46 Date:

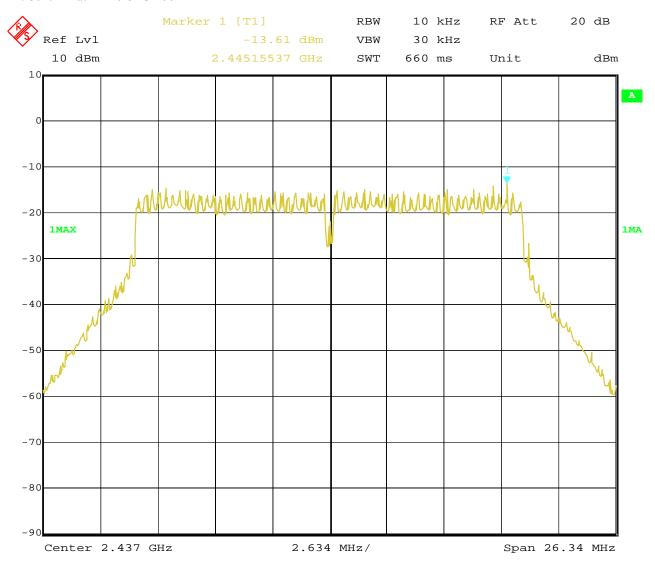
Page 65 of 88

Report No: FCC1504058-01

Date: 2015-04-10



11. 802.11n at HT20 of CH06



31.MAR.2015 11:26:03 Date:

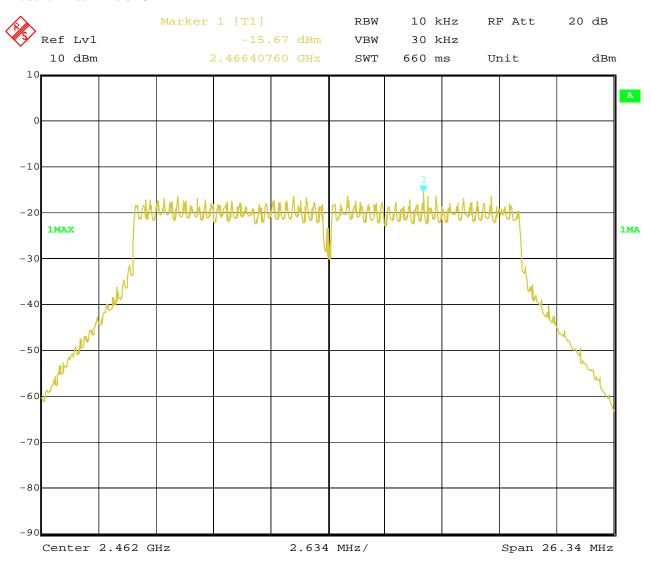
Page 66 of 88

Report No: FCC1504058-01

Date: 2015-04-10



12. 802.11n at HT20 of CH11



31.MAR.2015 11:25:10 Date:

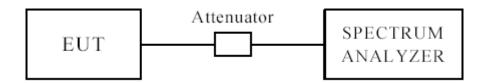
Report No: FCC1504058-01 Page 67 of 88

Date: 2015-04-10



10 Out of Band Measurement

10.1 Test Setup for band edge



The restricted band requirement based on radiated emission test; please see the clause 6 for the test setup

10.2 Limits of Out of Band Emissions Measurement

- 1. Below –20dB of the highest emission level of operating band (in 100kHz Resolution Bandwidth).
- 2. Fall in the restricted bands listed in section 15.205. The maximum permitted average field strength is listed in section 15.209.

10.3 Test Procedure

For signals in the restricted bands above and below the 2.4-2.483GHz allocated band a measurement was made of Radiated emission test. (Peak values with RBW=VBW=1MHz and PK detector. AV value with RBW=1MHz, VBW=3MHz and RMS detector)

For bandage test, the spectrum set as follows: RBW=100 kHz, VBW=300 kHz. A conducted measurement used

10.4 Test Result

Please see next pages

Note: For band-edge measurement, the frequency from 30MHz-25GHz was tested. And It met the FCC rule.

Date: 2015-04-10



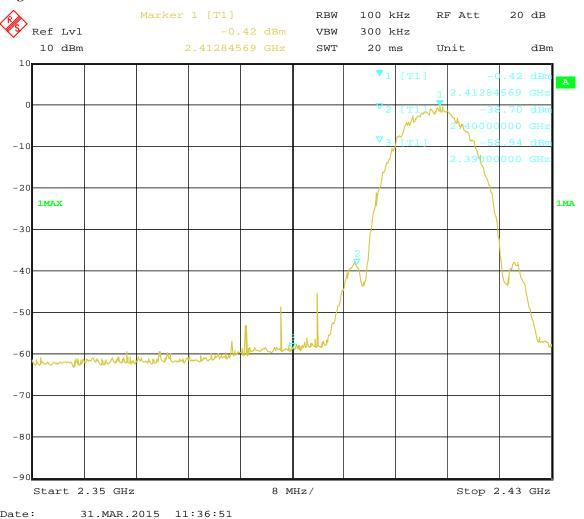
For 802.11b mode

CH01 at 11Mbps

10.4 Band-edge and Restricted band Measurement

200.						
EUT	TABLET PC	Model	lodel PLT7649			
Mode	Keeping Transmittin	g Input Voltage		DC3.7V		
Temperature	24 deg. C,	Humidity		56% RH		
Test Result:	Pass	Detector	PK			
2400	PK (dBμV/m)	57.11	Limit	$74(dB\mu V/m)$		
	AV (dBμV/m)	40.23	Limit	$54(dB\mu V/m)$		
2390	PK (dBμV/m)	41.69	Limit	$74(dB\mu V/m)$		
	AV (dBμV/m)		LIIIII	$54(dB\mu V/m)$		

Test Figure:



Note: The Max. FS in Restrict Band are measured in conventional method.

The report refers only to the sample tested and does not apply to the bulk.

This report is issued in confidence to the client and it will be strictly treated as such by the SHENZHEN TIMEWAY TESTING LABORATORIES. It may not be reproduced rather in its entirety or in part and it may not be used for adverting. The client to whom the report is issued may, however, show or send it . or a certified copy there of prepared by the SHENZHEN TIMEWAY TESTING LABORATORIES. to his customer. Supplier or others persons directly concerned. SHENZHEN TIMEWAY TESTING LABORATORIES. will not, without the consent of the client enter into any discussion of correspondence with any third party concerning the contents of the report.

In the event of the improper use of the report. The SHENZHEN TIMEWAY TESTING LABORATORIES, reserves the rights to withdraw it and to

adopt any other remedies which may be appropriate.

Date: 2015-04-10

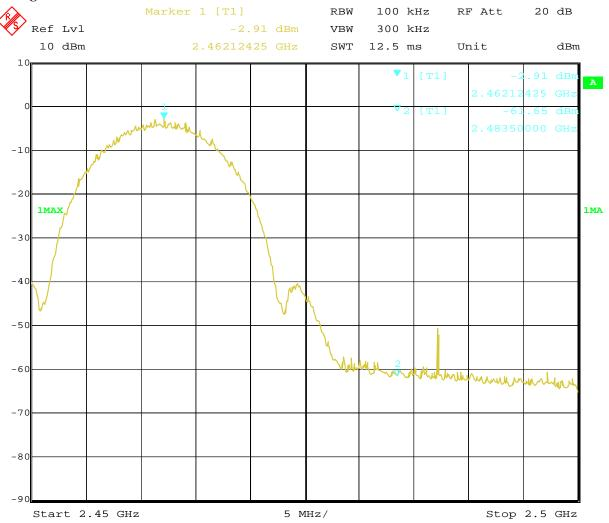


CH11 at 11Mbps

10.4 Band-edge and Restricted band Measurement

EUT	TABLET PC	Model	PLT7649	
Mode	Keeping Transmittin	g Input Voltage	DC3.7V	
Temperature	24 deg. C,	Humidity	56% RH	
Test Result:	Pass	Detector		PK
2483.5	PK (dBμV/m)	43.64	T toota	$74(dB\mu V/m)$
	AV (dBμV/m)		Limit	$54(dB\mu V/m)$

Test Figure:



Date: 31.MAR.2015 11:35:49

Note: The Max. FS in Restrict Band are measured in conventional method.

Date: 2015-04-10



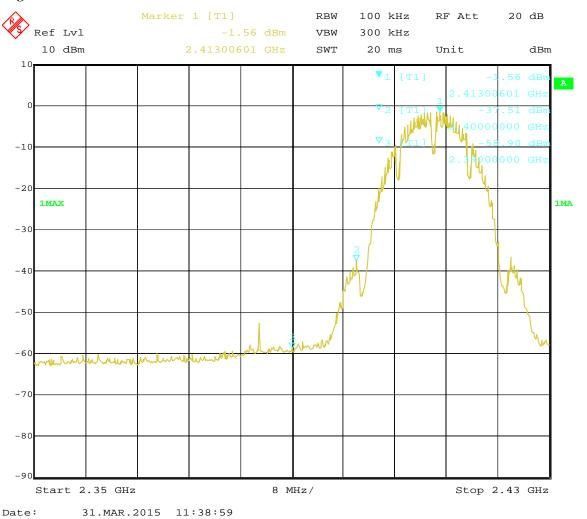
For 802.11b mode

CH01 at 1Mbps

10.4 Band-edge and Restricted band Measurement

2011 — 11-11 1 11-11 1 11-11 1 1 1 1 1 1 1						
EUT	TABLET PC	Model	PLT7649			
Mode	Keeping Transmitting	Input Voltage	I	DC3.7V		
Temperature	24 deg. C,	Humidity	56% RH			
Test Result:	Pass	Detector	PK			
2400	PK (dBμV/m)	56.89	Limit	$74(dB\mu V/m)$		
	AV (dBμV/m)	39.25	Limit	$54(dB\mu V/m)$		
2390	PK (dBμV/m)	41.07	Limit	$74(dB\mu V/m)$		
	AV (dBμV/m)		Lillill	$54(dB\mu V/m)$		

Test Figure:



Note: The Max. FS in Restrict Band are measured in conventional method.

This report is issued in confidence to the client and it will be strictly treated as such by the SHENZHEN TIMEWAY TESTING LABORATORIES. It may not be reproduced rather in its entirety or in part and it may not be used for adverting. The client to whom the report is issued may, however, show or send it . or a certified copy there of prepared by the SHENZHEN TIMEWAY TESTING LABORATORIES. to his customer. Supplier or others persons directly concerned. SHENZHEN TIMEWAY TESTING LABORATORIES. will not, without the consent of the client enter into any discussion of correspondence with any third party concerning the contents of the report.

In the event of the improper use of the report. The SHENZHEN TIMEWAY TESTING LABORATORIES, reserves the rights to withdraw it and to

adopt any other remedies which may be appropriate.

Date: 2015-04-10

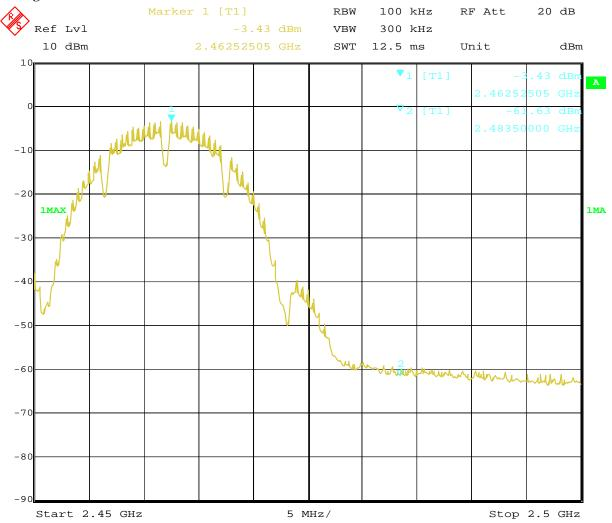


CH11 at 1Mbps

10.4 Band-edge and Restricted band Measurement

EUT	TABLET PC	Model	PLT7649		
Mode	Keeping Transmitting	Input Voltage	DC3.7V		
Temperature	24 deg. C,	Humidity	56% RH		
Test Result:	Pass	Detector	PK		
2483.5	PK (dBµV/m)	42.63	Limit	$74(dB\mu V/m)$	
	AV (dBμV/m)			$54(dB\mu V/m)$	

Test Figure:



Date: 31.MAR.2015 11:33:28

Note: The Max. FS in Restrict Band are measured in conventional method.

Date: 2015-04-10



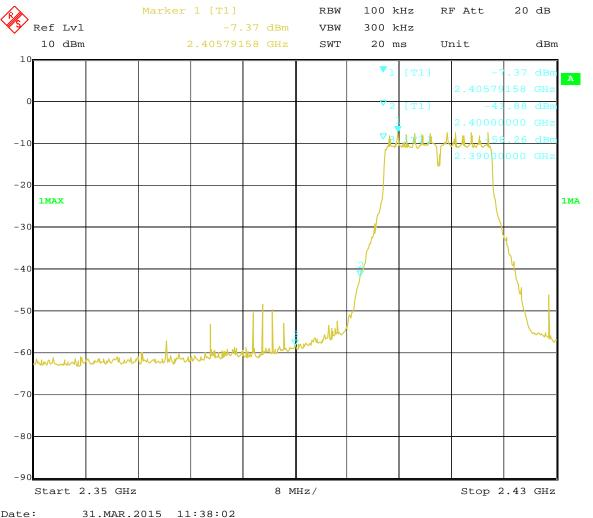
For 802.11g mode

CH01 at 6Mbps

10.4 Band-edge and Restricted band Measurement

EUT	TABLET PC	Model	PLT7649		
Mode	Keeping Transmitting	Input Voltage	DC3.7V		
Temperature	24 deg. C,	Humidity		56% RH	
Test Result:	Pass	Detector	PK		
2400	PK (dBμV/m)	60.26	Limit	$74(dB\mu V/m)$	
	$AV (dB\mu V/m)$	43.72		54(dBµV/m)	
2390	PK (dBμV/m)	43.46	Limit	74(dBμV/m)	
	$AV (dB\mu V/m)$			54(dBµV/m)	

Test Figure:



Note: The Max. FS in Restrict Band are measured in conventional method.

The report refers only to the sample tested and does not apply to the bulk.

This report is issued in confidence to the client and it will be strictly treated as such by the SHENZHEN TIMEWAY TESTING LABORATORIES. It may not be reproduced rather in its entirety or in part and it may not be used for adverting. The client to whom the report is issued may, however, show or send it . or a certified copy there of prepared by the SHENZHEN TIMEWAY TESTING LABORATORIES. to his customer. Supplier or others persons directly concerned. SHENZHEN TIMEWAY TESTING LABORATORIES. will not, without the consent of the client enter into any discussion of correspondence with any third party concerning the contents of the report.

In the event of the improper use of the report. The SHENZHEN TIMEWAY TESTING LABORATORIES, reserves the rights to withdraw it and to

adopt any other remedies which may be appropriate.

Date: 2015-04-10

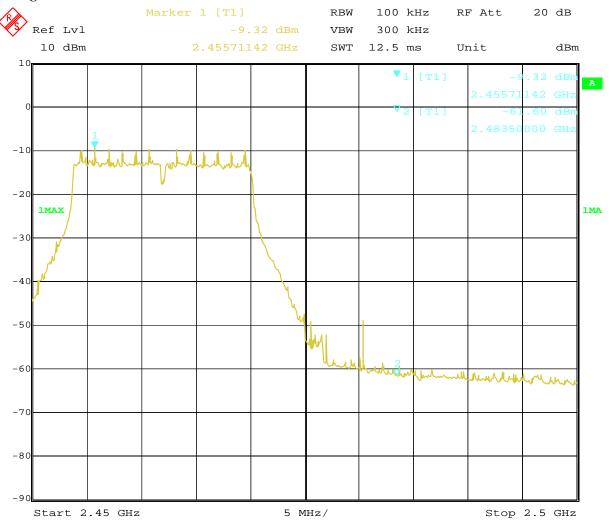


CH11 at 6Mbps

10.4 Band-edge and Restricted band Measurement

EUT	TABLET PC	Model	PLT7649	
Mode	Keeping Transmittin	g Input Voltage	DC3.7V	
Temperature	24 deg. C,	Humidity	56% RH	
Test Result:	Pass	Detector	PK	
2483.5	PK (dBμV/m)	45.60	Limit	$74(dB\mu V/m)$
	AV ($dB\mu V/m$)			$54(dB\mu V/m)$

Test Figure:



Date: 31.MAR.2015 11:34:28

Note: The Max. FS in Restrict Band are measured in conventional method.

Date: 2015-04-10



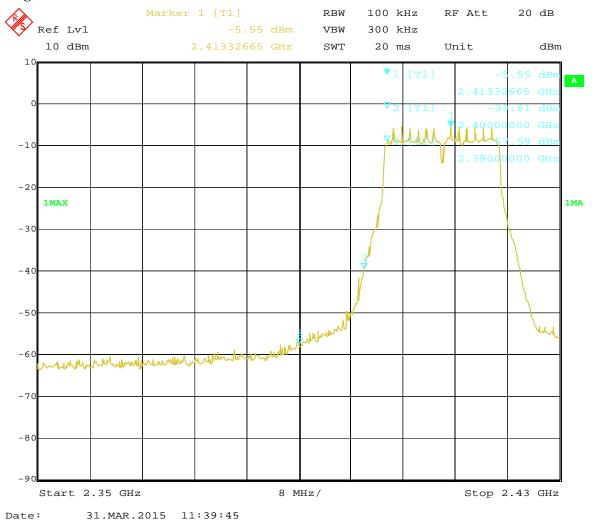
For 802.11n (HT20) mode

CH01 at 72Mbps

10.4 Band-edge and Restricted band Measurement

EUT	TABLET PC	Model	PLT7649	
Mode	Keeping Transmitting	Input Voltage	DC3.7V	
Temperature	24 deg. C,	Humidity	56% RH	
Test Result:	Pass	Detector	PK	
2400	PK (dBµV/m)	61.88	Limit	$74(dB\mu V/m)$
	$AV (dB\mu V/m)$	45.03		$54(dB\mu V/m)$
2390	PK (dBµV/m)	43.92	Limit	$74(dB\mu V/m)$
	AV (dBμV/m)			54(dBμV/m)

Test Figure:



Note: The Max. FS in Restrict Band are measured in conventional method.

The report refers only to the sample tested and does not apply to the bulk.

This report is issued in confidence to the client and it will be strictly treated as such by the SHENZHEN TIMEWAY TESTING LABORATORIES. It may not be reproduced rather in its entirety or in part and it may not be used for adverting. The client to whom the report is issued may, however, show or send it . or a certified copy there of prepared by the SHENZHEN TIMEWAY TESTING LABORATORIES. to his customer. Supplier or others persons directly concerned. SHENZHEN TIMEWAY TESTING LABORATORIES. will not, without the consent of the client enter into any discussion of correspondence with any third party concerning the contents of the report.

In the event of the improper use of the report. The SHENZHEN TIMEWAY TESTING LABORATORIES, reserves the rights to withdraw it and to

Date: 2015-04-10

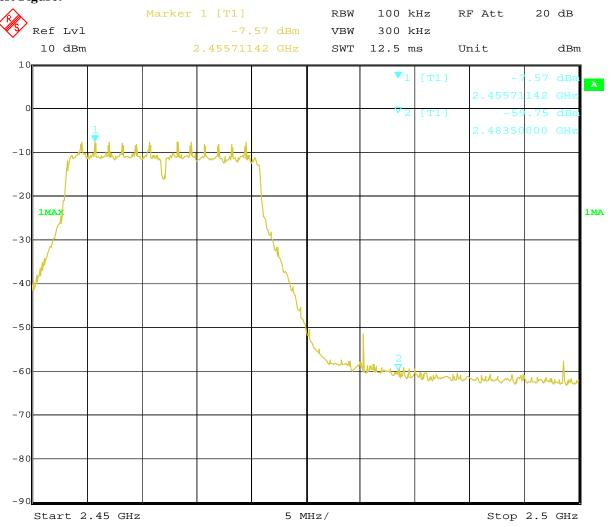


CH11 at 72Mbps

10.4 Band-edge and Restricted band Measurement

E						
EUT	TABLET PC	Model	PLT7649			
Mode	Keeping Transmittin	g Input Voltage	DC3.7V			
Temperature	24 deg. C,	Humidity	56% RH			
Test Result:	Pass	Detector	PK			
2483.5	PK (dBμV/m)	46.35	Limit	$74(dB\mu V/m)$		
	AV (dBμV/m)			$54(dB\mu V/m)$		

Test Figure:



Date: 31.MAR.2015 11:32:30

Note: The Max. FS in Restrict Band are measured in conventional method.

Date: 2015-04-10



Page 76 of 88

11.0 Antenna Requirement

11.1 Standard Applicable

For intentional device, according to FCC 47 CFR Section 15.203, an intentional radiator shall be designed to ensure that no antenna other than that furnished by the responsible party shall be used with the device.

And according to FCC 47 CFR Section 15.247 (b), if transmitter antennas of directional gain greater than 6 dBi are used, the power shall be reduced by the mount in dB that the directional gain of the antenna exceeds 6 dBi.

11.2 Antenna Connected construction

Integral antennas used. The maximum Gain of each antenna is 2.0 dBi.

Page 77 of 88

Report No: FCC1504058-01

Date: 2015-04-10




12.0 FCC Label

FCC ID: 2ACJAPLT7649G

This device complies with part 15 of the FCC rules. Operation is subject to the following two conditions (1) this device may not cause harmful interference, and (2) this device must accept any interference received, including interference that may cause undesired operation.

The label must not be a stick-on paper label. The label on these products must be permanently affixed to the product and readily visible at the time of purchase and must last the expected lifetime of the equipment not be readily detachable.

Mark Location:



Page 78 of 88


Report No: FCC1504058-01

Date: 2015-04-10



13.0 Photo of testing

Conducted Emission Test Setup:



Date: 2015-04-10



Radiated Emission Test Setup:





The report refers only to the sample tested and does not apply to the bulk.

This report released in confidence to the client and it will be strictly treated as such by the SHENZHEN TIMEWAY TESTING LABORATORIES. It may not be reproduced rather in its entirety or in part and it may not be used for adverting. The client to whom the report is issued may, however, show or send it . or a certified copy there of prepared by the SHENZHEN TIMEWAY TESTING LABORATORIES. to his customer. Supplier or others persons directly concerned. SHENZHEN TIMEWAY TESTING LABORATORIES. will not, without the consent of the client enter into any

discussion of correspondence with any third party concerning the contents of the report.

In the event of the improper use of the report. The SHENZHEN TIMEWAY TESTING LABORATORIES. reserves the rights to withdraw it and to adopt any other remedies which may be appropriate.

Date: 2015-04-10



Photos of EUT





The report refers only to the sample tested and does not apply to the bulk.

This report is issued in confidence to the client and it will be strictly treated as such by the SHENZHEN TIMEWAY TESTING LABORATORIES. It may not be reproduced rather in its entirety or in part and it may not be used for adverting. The client to whom the report is issued may, however, show or send it . or a certified copy there of prepared by the SHENZHEN TIMEWAY TESTING LABORATORIES. to his customer. Supplier or others persons directly concerned. SHENZHEN TIMEWAY TESTING LABORATORIES. will not, without the consent of the client enter into any discussion of correspondence with any third party concerning the contents of the report.

In the event of the improper use of the report. The SHENZHEN TIMEWAY TESTING LABORATORIES. reserves the rights to withdraw it and to adopt any other remedies which may be appropriate.

Date: 2015-04-10



Photos of EUT





The report refers only to the sample tested and does not apply to the bulk.

This report is issued in confidence to the client and it will be strictly treated as such by the SHENZHEN TIMEWAY TESTING LABORATORIES. It may not be reproduced rather in its entirety or in part and it may not be used for adverting. The client to whom the report is issued may, however, show or send it . or a certified copy there of prepared by the SHENZHEN TIMEWAY TESTING LABORATORIES. to his customer. Supplier or others persons directly concerned. SHENZHEN TIMEWAY TESTING LABORATORIES. will not, without the consent of the client enter into any discussion of correspondence with any third party concerning the contents of the report.

In the event of the improper use of the report. The SHENZHEN TIMEWAY TESTING LABORATORIES. reserves the rights to withdraw it and to adopt any other remedies which may be appropriate.

Date: 2015-04-10



Photos of EUT





The report refers only to the sample tested and does not apply to the bulk.

This report is issued in confidence to the client and it will be strictly treated as such by the SHENZHEN TIMEWAY TESTING LABORATORIES. It may not be reproduced rather in its entirety or in part and it may not be used for adverting. The client to whom the report is issued may, however, show or send it . or a certified copy there of prepared by the SHENZHEN TIMEWAY TESTING LABORATORIES. to his customer. Supplier or others persons directly concerned. SHENZHEN TIMEWAY TESTING LABORATORIES. will not, without the consent of the client enter into any discussion of correspondence with any third party concerning the contents of the report.

In the event of the improper use of the report. The SHENZHEN TIMEWAY TESTING LABORATORIES. reserves the rights to withdraw it and to adopt any other remedies which may be appropriate.

Date: 2015-04-10



Photos of EUT





The report refers only to the sample tested and does not apply to the bulk.

This report is issued in confidence to the client and it will be strictly treated as such by the SHENZHEN TIMEWAY TESTING LABORATORIES. It may not be reproduced rather in its entirety or in part and it may not be used for adverting. The client to whom the report is issued may, however, show or send it . or a certified copy there of prepared by the SHENZHEN TIMEWAY TESTING LABORATORIES. to his customer. Supplier or others persons directly concerned. SHENZHEN TIMEWAY TESTING LABORATORIES. will not, without the consent of the client enter into any discussion of correspondence with any third party concerning the contents of the report.

In the event of the improper use of the report. The SHENZHEN TIMEWAY TESTING LABORATORIES. reserves the rights to withdraw it and to adopt any other remedies which may be appropriate.

Date: 2015-04-10



Photos of EUT





The report refers only to the sample tested and does not apply to the bulk.

This report released in confidence to the client and it will be strictly treated as such by the SHENZHEN TIMEWAY TESTING LABORATORIES. It may not be reproduced rather in its entirety or in part and it may not be used for adverting. The client to whom the report is issued may, however, show or send it . or a certified copy there of prepared by the SHENZHEN TIMEWAY TESTING LABORATORIES. to his customer. Supplier or others persons directly concerned. SHENZHEN TIMEWAY TESTING LABORATORIES. will not, without the consent of the client enter into any

discussion of correspondence with any third party concerning the contents of the report.

In the event of the improper use of the report. The SHENZHEN TIMEWAY TESTING LABORATORIES. reserves the rights to withdraw it and to adopt any other remedies which may be appropriate.

Date: 2015-04-10



Photos of EUT





The report refers only to the sample tested and does not apply to the bulk.

This report is issued in confidence to the client and it will be strictly treated as such by the SHENZHEN TIMEWAY TESTING LABORATORIES. It may not be reproduced rather in its entirety or in part and it may not be used for adverting. The client to whom the report is issued may, however, show or send it . or a certified copy there of prepared by the SHENZHEN TIMEWAY TESTING LABORATORIES. to his customer. Supplier or others persons directly concerned. SHENZHEN TIMEWAY TESTING LABORATORIES. will not, without the consent of the client enter into any discussion of correspondence with any third party concerning the contents of the report.


In the event of the improper use of the report. The SHENZHEN TIMEWAY TESTING LABORATORIES. reserves the rights to withdraw it and to adopt any other remedies which may be appropriate.

Date: 2015-04-10



Photos of EUT





The report refers only to the sample tested and does not apply to the bulk.

This report is issued in confidence to the client and it will be strictly treated as such by the SHENZHEN TIMEWAY TESTING LABORATORIES. It may not be reproduced rather in its entirety or in part and it may not be used for adverting. The client to whom the report is issued may, however, show or send it . or a certified copy there of prepared by the SHENZHEN TIMEWAY TESTING LABORATORIES. to his customer. Supplier or others persons directly concerned. SHENZHEN TIMEWAY TESTING LABORATORIES. will not, without the consent of the client enter into any discussion of correspondence with any third party concerning the contents of the report.


In the event of the improper use of the report. The SHENZHEN TIMEWAY TESTING LABORATORIES. reserves the rights to withdraw it and to adopt any other remedies which may be appropriate.

Date: 2015-04-10



Photos of EUT





The report refers only to the sample tested and does not apply to the bulk.

This report is issued in confidence to the client and it will be strictly treated as such by the SHENZHEN TIMEWAY TESTING LABORATORIES. It may not be reproduced rather in its entirety or in part and it may not be used for adverting. The client to whom the report is issued may, however, show or send it . or a certified copy there of prepared by the SHENZHEN TIMEWAY TESTING LABORATORIES. to his customer. Supplier or others persons directly concerned. SHENZHEN TIMEWAY TESTING LABORATORIES. will not, without the consent of the client enter into any discussion of correspondence with any third party concerning the contents of the report.

In the event of the improper use of the report. The SHENZHEN TIMEWAY TESTING LABORATORIES. reserves the rights to withdraw it and to adopt any other remedies which may be appropriate.

Date: 2015-04-10



Photos of EUT





End of the report

The report refers only to the sample tested and does not apply to the bulk.

This report is issued in confidence to the client and it will be strictly treated as such by the SHENZHEN TIMEWAY TESTING LABORATORIES. It may not be reproduced rather in its entirety or in part and it may not be used for adverting. The client to whom the report is issued may, however, show or send it . or a certified copy there of prepared by the SHENZHEN TIMEWAY TESTING LABORATORIES. to his customer. Supplier or others persons directly concerned. SHENZHEN TIMEWAY TESTING LABORATORIES. will not, without the consent of the client enter into any discussion of correspondence with any third party concerning the contents of the report.

In the event of the improper use of the report. The SHENZHEN TIMEWAY TESTING LABORATORIES. reserves the rights to withdraw it and to adopt any other remedies which may be appropriate.