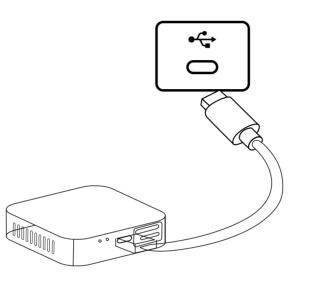
1、Connect 'AI BOX' to the car using a USB cable



USER MANUAL Aibox

> 2. Make sure to turn on Bluetooth on your phone.



3. Open the phone settings, click on the Bluetooth option in the list, click on "AI BOX", and the connection is successful



iPhone Settings Android Settings phone Bluetooth list Aibox Connected

4、Click on CarPlay or Android Auto in the car's built-in display screen

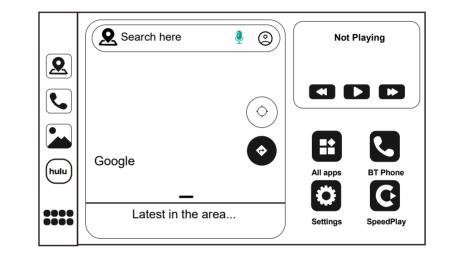


CarPlay



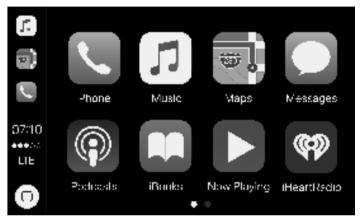
Android Auto

5. After successful connection. the SpeedPlay interface appears on the car's built-in display screen, Click on the SpeedPlay App on the car's built-in display screen





6、iPhone users will automatically connect to the CarPlay on their phone; Users of Android phones automatically connect to Android Auto on their phones.



CarPlay interface



Android Auto



FCC Warnning:

This equipment has been tested and found to comply with the limits for a Class B digital device, pursuant to part 15 of the FCC Rules. These limits are designed to provide reasonable protection againstharmful interference in a residential installation. This equipment generates, uses and can radiateradio frequency energy and, if not installed and used in accordance with the instructions, maycause harmful interference to radio communications. However, there is no guarantee thatinterference will not occur in a particular installation. If this equipment does cause harmfulinterference to radio or television reception, which can be determined by turning the equipmentoff and on, the user is encouraged to try to correct the interference by one or more of thefollowing measures:

- Reorient or relocate the receiving antenna.
- Increase the separation between the equipment and receiver.
- Connect the equipment into an outlet on a circuit different from that to which the receiver is connected.
- Consult the dealer or an experienced radio/TV technician for help.

Caution: Any changes or modifications to this device not explicitly approved by manufacturer could void your authority to operate this equipment.

This device complies with part 15 of the FCC Rules. Operation is subject to the following two conditions:

(1)This device may not cause harmful interference, and (2) this device must accept any interference received, including interference that may cause undesired operation.

This equipment complies with FCC radiation exposure limits set forth for an uncontrolled environment. This equipment should be installed and operated with minimum distance 20cm between the radiator and your body.