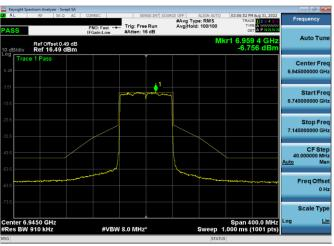
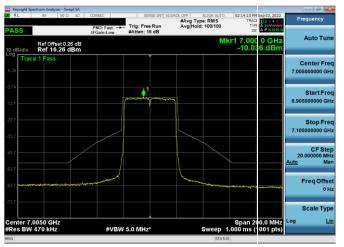


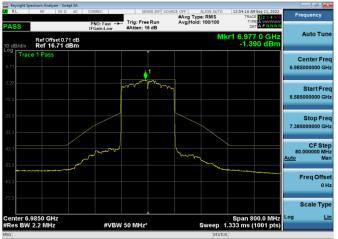
Plot 7-353. In-Band Emission Plot Antenna WF5t (20MHz 802.11ax (UNII Band 8) – Ch. 209, MCS2)



Plot 7-355. In-Band Emission Plot Antenna WF5t (80MHz 802.11ax (UNII Band 8) – Ch. 199, MCS2)



Plot 7-354. In-Band Emission Plot Antenna WF5t (40MHz 802.11ax (UNII Band 8) – Ch. 211, MCS2)

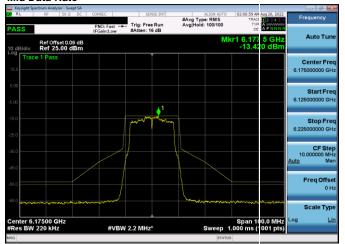


Plot 7-356. In-Band Emission Plot Antenna WF5t (160MHz 802.11ax (UNII Band 8) – Ch. 207, MCS2)

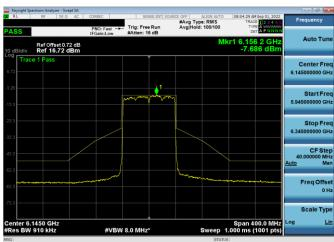
FCC ID: BCGA2759 IC: 579C-A2759	element	MEASUREMENT REPORT (CERTIFICATION)	Approved by: Technical Manager
Test Report S/N:	Test Dates:	EUT Type:	Page 120 of 280
1C2205090024-11-R2.BCG	05/27/2022 - 9/26/2022	Tablet Device	Fage 120 01 280



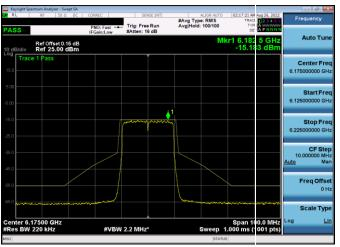
## **Mid Data Rate**



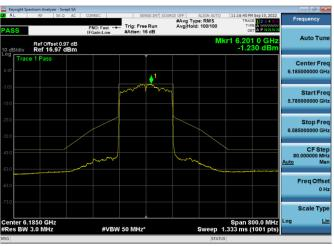
Plot 7-357. In-Band Emission Plot Antenna WF5t (20MHz 802.11a (UNII Band 5) – Ch. 45, MCS4)



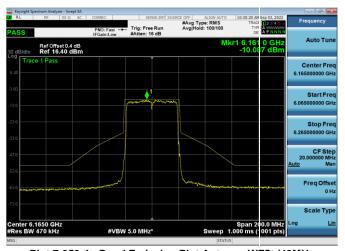
Plot 7-360. In-Band Emission Plot Antenna WF5t (80MHz 802.11ax (UNII Band 5) – Ch. 39, MCS4)



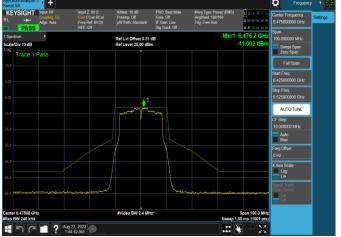
Plot 7-358. In-Band Emission Plot Antenna WF5t (20MHz 802.11ax (UNII Band 5) – Ch. 45, MCS4)



Plot 7-361. In-Band Emission Plot Antenna WF5t (160MHz 802.11ax (UNII Band 5) – Ch. 47, MCS4)



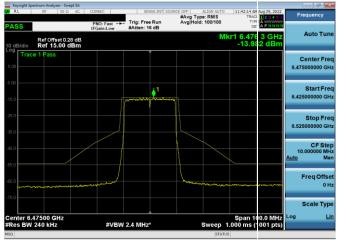
Plot 7-359. In-Band Emission Plot Antenna WF5t (40MHz 802.11ax (UNII Band 5) – Ch. 43, MCS4)



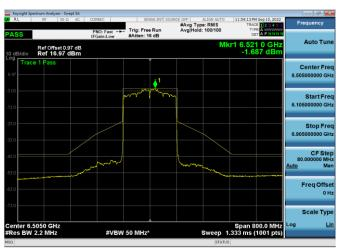
Plot 7-362. In-Band Emission Plot Antenna WF5t (20MHz 802.11a (UNII Band 6) – Ch. 105, MCS4)

FCC ID: BCGA2759 IC: 579C-A2759	element	MEASUREMENT REPORT (CERTIFICATION)	Approved by: Technical Manager
Test Report S/N:	Test Dates:	EUT Type:	Page 121 of 280
1C2205090024-11-R2.BCG	05/27/2022 - 9/26/2022	Tablet Device	Fage 121 01 280

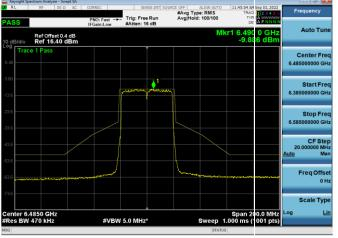




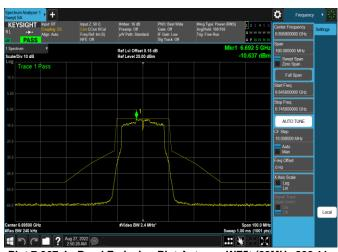
Plot 7-363. In-Band Emission Plot Antenna WF5t (20MHz 802.11ax (UNII Band 6) – Ch. 105, MCS4)



Plot 7-366. In-Band Emission Plot Antenna WF5t (160MHz 802.11ax (UNII Band 6) – Ch. 111, MCS4)



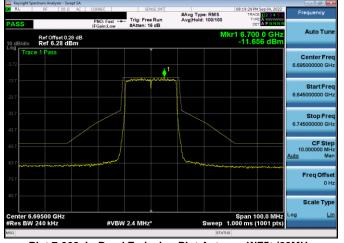
Plot 7-364. In-Band Emission Plot Antenna WF5t (40MHz 802.11ax (UNII Band 6) – Ch. 107, MCS4)



Plot 7-367. In-Band Emission Plot Antenna WF5t (20MHz 802.11a (UNII Band 7) – Ch. 149, MCS4)



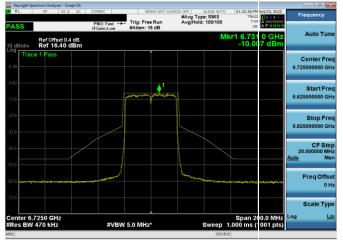
Plot 7-365. In-Band Emission Plot Antenna WF5t (80MHz 802.11ax (UNII Band 6) – Ch. 103, MCS4)



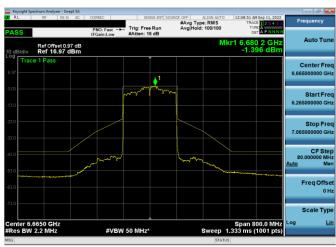
Plot 7-368. In-Band Emission Plot Antenna WF5t (20MHz 802.11ax (UNII Band 7) – Ch. 149, MCS4)

FCC ID: BCGA2759 IC: 579C-A2759	element	MEASUREMENT REPORT (CERTIFICATION)	Approved by: Technical Manager
Test Report S/N:	Test Dates:	EUT Type:	Dogo 122 of 200
1C2205090024-11-R2.BCG	05/27/2022 - 9/26/2022	Tablet Device	Page 122 of 280

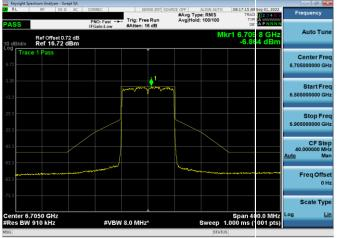




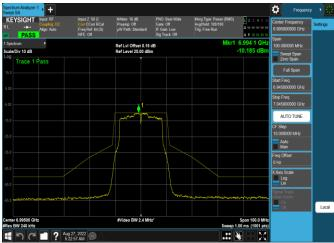
Plot 7-369. In-Band Emission Plot Antenna WF5t (40MHz 802.11ax (UNII Band 7) – Ch. 155, MCS4)



Plot 7-371. In-Band Emission Plot Antenna WF5t (160MHz 802.11ax (UNII Band 7) – Ch. 143, MCS4)



Plot 7-370. In-Band Emission Plot Antenna WF5t (80MHz 802.11ax (UNII Band 7) – Ch. 151, MCS4)

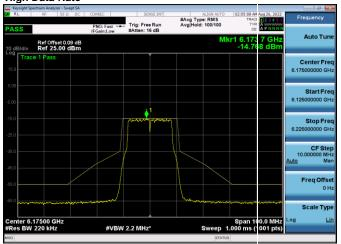


Plot 7-372. In-Band Emission Plot Antenna WF5t (20MHz 802.11a (UNII Band 8) – Ch. 209, MCS4)

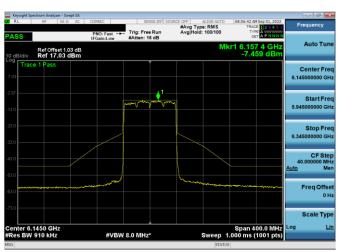
FCC ID: BCGA2759 IC: 579C-A2759	element	MEASUREMENT REPORT (CERTIFICATION)	Approved by: Technical Manager
Test Report S/N:	Test Dates:	EUT Type:	Dogo 122 of 200
1C2205090024-11-R2.BCG	05/27/2022 - 9/26/2022	Tablet Device	Page 123 of 280



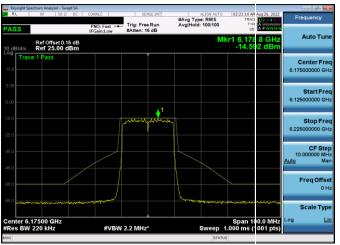




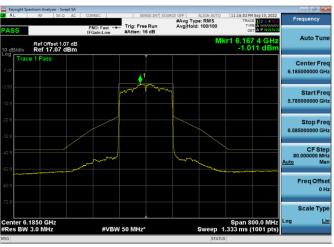
Plot 7-373. In-Band Emission Plot Antenna WF5t (20MHz 802.11a (UNII Band 5) – Ch. 45, MCS11)



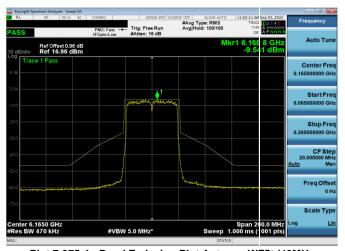
Plot 7-376. In-Band Emission Plot Antenna WF5t (80MHz 802.11ax (UNII Band 5) – Ch. 39, MCS11)



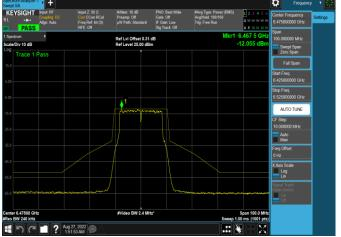
Plot 7-374. In-Band Emission Plot Antenna WF5t (20MHz 802.11ax (UNII Band 5) – Ch. 45, MCS11)



Plot 7-377. In-Band Emission Plot Antenna WF5t (160MHz 802.11ax (UNII Band 5) – Ch. 47, MCS11)



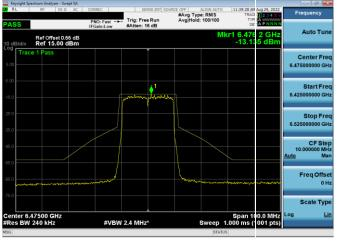
Plot 7-375. In-Band Emission Plot Antenna WF5t (40MHz 802.11ax (UNII Band 5) – Ch. 43, MCS11)



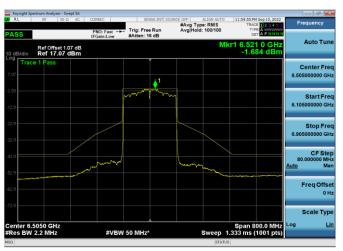
Plot 7-378. In-Band Emission Plot Antenna WF5t (20MHz 802.11a (UNII Band 6) – Ch. 105, MCS11)

FCC ID: BCGA2759 IC: 579C-A2759	element	MEASUREMENT REPORT (CERTIFICATION)	Approved by: Technical Manager
Test Report S/N:	Test Dates:	EUT Type:	Page 124 of 280
1C2205090024-11-R2.BCG	05/27/2022 - 9/26/2022	Tablet Device	Fage 124 01 280

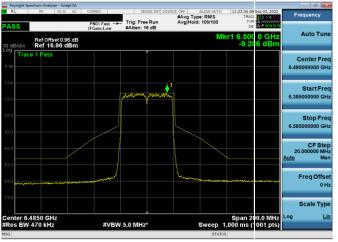




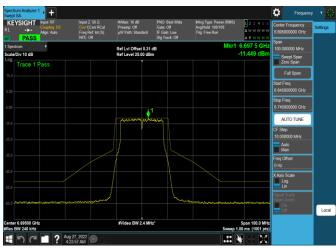
Plot 7-379. In-Band Emission Plot Antenna WF5t (20MHz 802.11ax (UNII Band 6) – Ch. 105, MCS11)



Plot 7-382. In-Band Emission Plot Antenna WF5t (160MHz 802.11ax (UNII Band 6) – Ch. 111, MCS11)



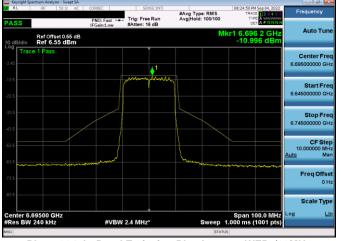
Plot 7-380. In-Band Emission Plot Antenna WF5t (40MHz 802.11ax (UNII Band 6) – Ch. 107, MCS11)



Plot 7-383. In-Band Emission Plot Antenna WF5t (20MHz 802.11a (UNII Band 7) - Ch. 149, MCS11)



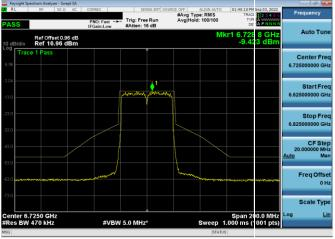
Plot 7-381. In-Band Emission Plot Antenna WF5t (80MHz 802.11ax (UNII Band 6) – Ch. 103, MCS11)



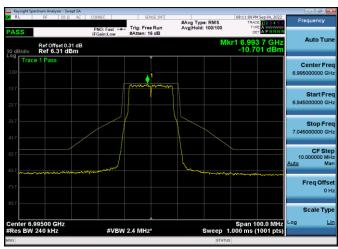
Plot 7-384. In-Band Emission Plot Antenna WF5t (20MHz 802.11ax (UNII Band 7) – Ch. 149, MCS11)

FCC ID: BCGA2759 IC: 579C-A2759	element	MEASUREMENT REPORT (CERTIFICATION)	Approved by: Technical Manager
Test Report S/N:	Test Dates:	EUT Type:	Page 125 of 280
1C2205090024-11-R2.BCG	05/27/2022 - 9/26/2022	Tablet Device	Fage 125 01 260

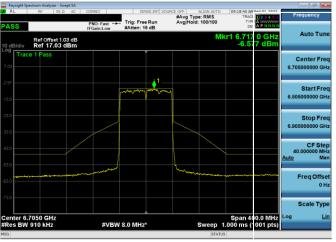




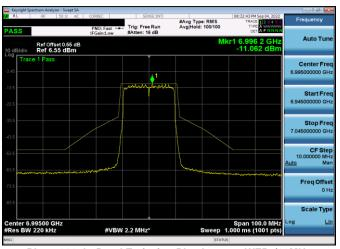
Plot 7-385. In-Band Emission Plot Antenna WF5t (40MHz 802.11ax (UNII Band 7) – Ch. 155, MCS11)



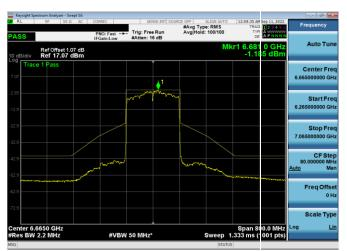
Plot 7-388. In-Band Emission Plot Antenna WF5t (20MHz 802.11a (UNII Band 8) – Ch. 209, MCS11)



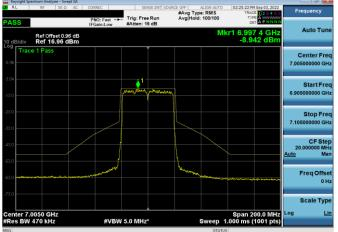
Plot 7-386. In-Band Emission Plot Antenna WF5t (80MHz 802.11ax (UNII Band 7) − Ch. 151, MCS11)



Plot 7-389. In-Band Emission Plot Antenna WF5t (20MHz 802.11ax (UNII Band 8) – Ch. 209, MCS11)



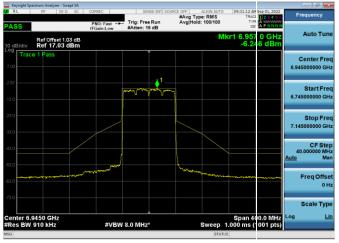
Plot 7-387. In-Band Emission Plot Antenna WF5t (160MHz 802.11ax (UNII Band 7) – Ch. 143, MCS11)



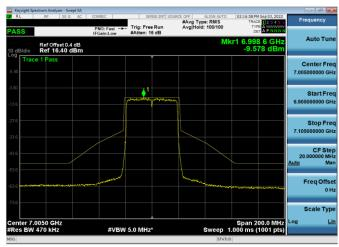
Plot 7-390. In-Band Emission Plot Antenna WF5t (40MHz 802.11ax (UNII Band 8) – Ch. 211, MCS11)

FCC ID: BCGA2759 IC: 579C-A2759	element	MEASUREMENT REPORT (CERTIFICATION)	Approved by: Technical Manager
Test Report S/N:	Test Dates:	EUT Type:	Page 126 of 280
1C2205090024-11-R2.BCG	05/27/2022 - 9/26/2022	Tablet Device	Page 126 01 260





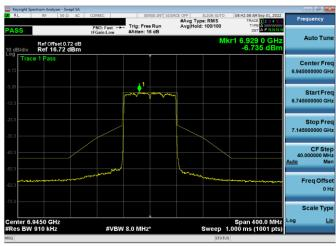
Plot 7-391. In-Band Emission Plot Antenna WF5t (80MHz 802.11ax (UNII Band 8) – Ch. 199, MCS11)



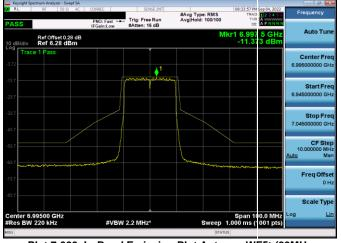
Plot 7-394. In-Band Emission Plot Antenna WF5t (40MHz 802.11ax (UNII Band 8) – Ch. 211, MCS11)



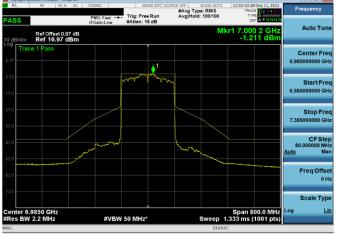
Plot 7-392. In-Band Emission Plot Antenna WF5t (160MHz 802.11ax (UNII Band 8) – Ch. 207, MCS11)



Plot 7-395. In-Band Emission Plot Antenna WF5t (80MHz 802.11ax (UNII Band 8) – Ch. 199, MCS11)



Plot 7-393. In-Band Emission Plot Antenna WF5t (20MHz 802.11ax (UNII Band 8) – Ch. 209, MCS11)



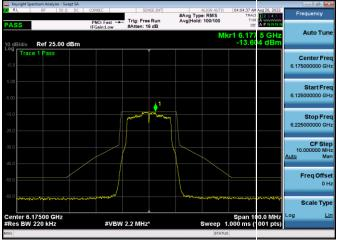
Plot 7-396. In-Band Emission Plot Antenna WF5t (160MHz 802.11ax (UNII Band 8) – Ch. 207, MCS11)

FCC ID: BCGA2759 IC: 579C-A2759	element	MEASUREMENT REPORT (CERTIFICATION)	Approved by: Technical Manager
Test Report S/N:	Test Dates:	EUT Type:	Dogo 127 of 200
1C2205090024-11-R2.BCG	05/27/2022 - 9/26/2022	Tablet Device	Page 127 of 280

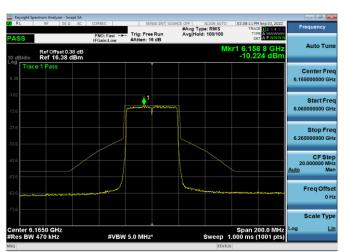


## 7.5.2 Antenna WF5b In-Band Emission Measurements

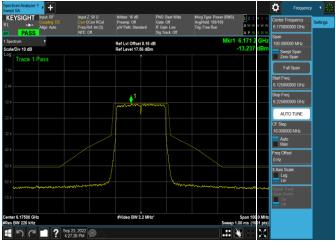
## Low Data Rate



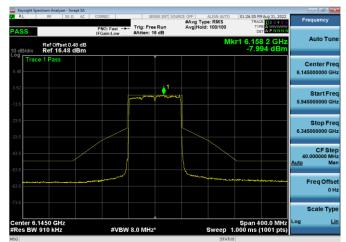
Plot 7-397. In-Band Emission Plot Antenna WF5b (20MHz 802.11a (UNII Band 5) – Ch. 45, MCS2)



Plot 7-399. In-Band Emission Plot Antenna WF5b (40MHz 802.11ax (UNII Band 5) – Ch. 43, MCS2)



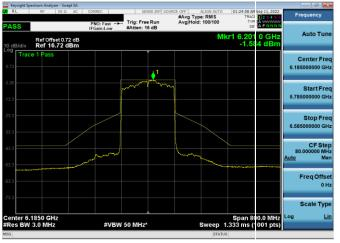
Plot 7-398. In-Band Emission Plot Antenna WF5b (20MHz 802.11ax (UNII Band 5) – Ch. 45, MCS2)



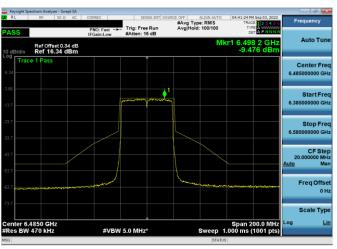
Plot 7-400. In-Band Emission Plot Antenna WF5b (80MHz 802.11ax (UNII Band 5) – Ch. 39, MCS2)

FCC ID: BCGA2759 IC: 579C-A2759	element	MEASUREMENT REPORT (CERTIFICATION)	Approved by: Technical Manager
Test Report S/N:	Test Dates:	EUT Type:	Dogo 129 of 290
1C2205090024-11-R2.BCG	05/27/2022 - 9/26/2022	Tablet Device	Page 128 of 280

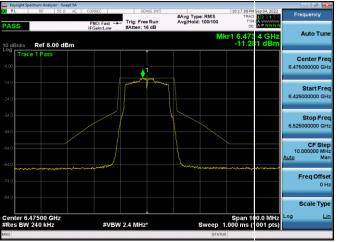




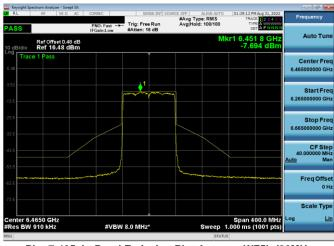
Plot 7-401. In-Band Emission Plot Antenna WF5b (160MHz 802.11ax (UNII Band 5) – Ch. 47, MCS2)



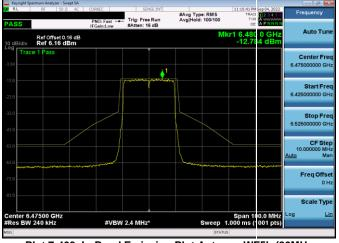
Plot 7-404. In-Band Emission Plot Antenna WF5b (40MHz 802.11ax (UNII Band 6) – Ch. 107, MCS2)



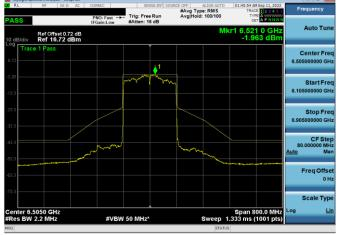
Plot 7-402. In-Band Emission Plot Antenna WF5b (20MHz 802.11a (UNII Band 6) – Ch. 105, MCS2)



Plot 7-405. In-Band Emission Plot Antenna WF5b (80MHz 802.11ax (UNII Band 6) – Ch. 103, MCS2)



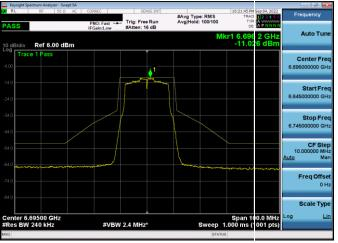
Plot 7-403. In-Band Emission Plot Antenna WF5b (20MHz 802.11ax (UNII Band 6) – Ch. 105, MCS2)



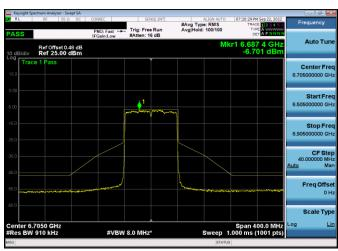
Plot 7-406. In-Band Emission Plot Antenna WF5b (160MHz 802.11ax (UNII Band 6) – Ch. 111, MCS2)

FCC ID: BCGA2759 IC: 579C-A2759	element	MEASUREMENT REPORT (CERTIFICATION)	Approved by: Technical Manager
Test Report S/N:	Test Dates:	EUT Type:	Dogo 120 of 200
1C2205090024-11-R2.BCG	05/27/2022 - 9/26/2022	Tablet Device	Page 129 of 280

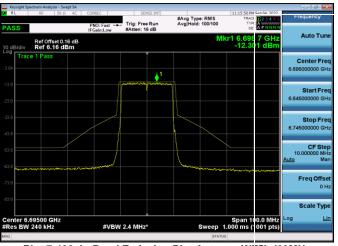




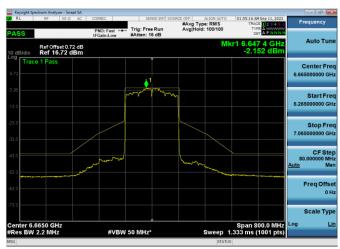
Plot 7-407. In-Band Emission Plot Antenna WF5b (20MHz 802.11a (UNII Band 7) – Ch. 149, MCS2)



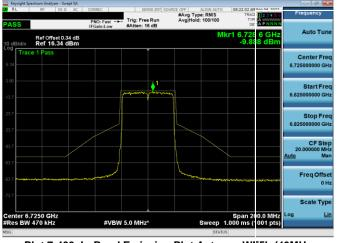
Plot 7-410. In-Band Emission Plot Antenna WF5b (80MHz 802.11ax (UNII Band 7) – Ch. 151, MCS2)



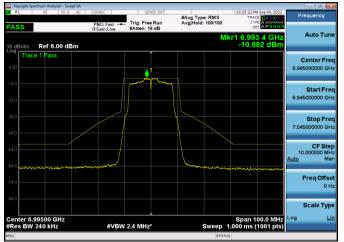
Plot 7-408. In-Band Emission Plot Antenna WI-5b (20MHz 802.11ax (UNII Band 7) – Ch. 149, MCS2)



Plot 7-411. In-Band Emission Plot Antenna WF5b (160MHz 802.11ax (UNII Band 7) – Ch. 143, MCS2)



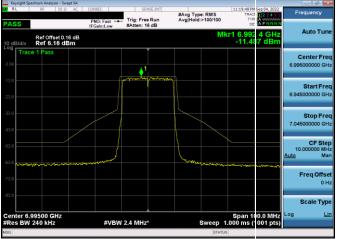
Plot 7-409. In-Band Emission Plot Antenna WI-5b (40MHz 802.11ax (UNII Band 7) – Ch. 155, MCS2)



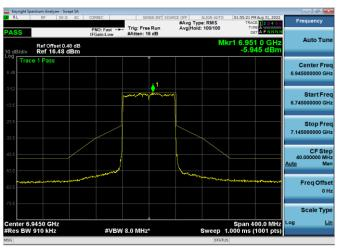
Plot 7-412. In-Band Emission Plot Antenna WF5b (20MHz 802.11a (UNII Band 8) – Ch. 209, MCS2)

FCC ID: BCGA2759 IC: 579C-A2759	element	MEASUREMENT REPORT (CERTIFICATION)	Approved by: Technical Manager
Test Report S/N:	Test Dates:	EUT Type:	Dogg 120 of 200
1C2205090024-11-R2.BCG	05/27/2022 - 9/26/2022	Tablet Device	Page 130 of 280

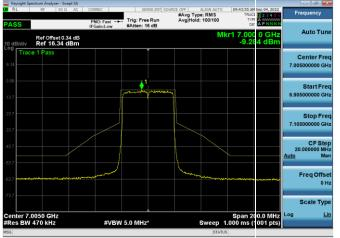




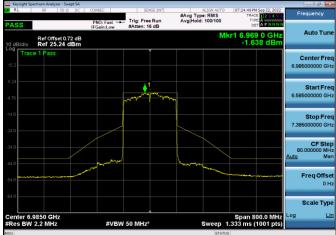
Plot 7-413. In-Band Emission Plot Antenna WF5b (20MHz 802.11ax (UNII Band 8) – Ch. 209, MCS2)



Plot 7-415. In-Band Emission Plot Antenna WF5b (80MHz 802.11ax (UNII Band 8) – Ch. 199, MCS2)



Plot 7-414. In-Band Emission Plot Antenna WF5b (40MHz 802.11ax (UNII Band 8) – Ch. 211, MCS2)

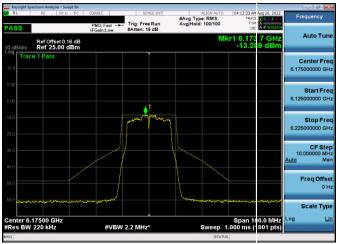


Plot 7-416. In-Band Emission Plot Antenna WF5b (160MHz 802.11ax (UNII Band 8) - Ch. 207, MCS2)

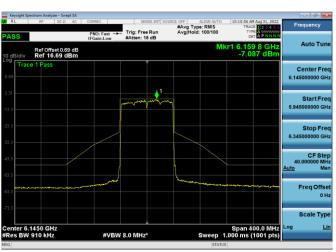
FCC ID: BCGA2759 IC: 579C-A2759	element	MEASUREMENT REPORT (CERTIFICATION)	Approved by: Technical Manager
Test Report S/N:	Test Dates:	EUT Type:	Dogo 121 of 200
1C2205090024-11-R2.BCG	05/27/2022 - 9/26/2022	Tablet Device	Page 131 of 280



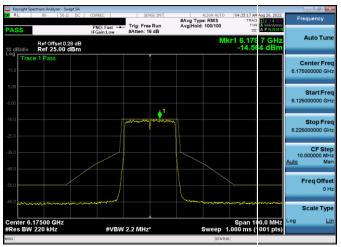
## **Mid Data Rate**



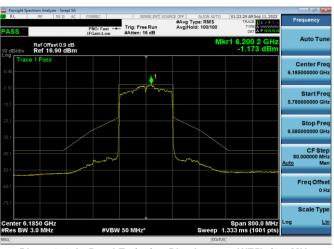
Plot 7-417. In-Band Emission Plot Antenna WF5b (20MHz 802.11a (UNII Band 5) – Ch. 45, MCS4)



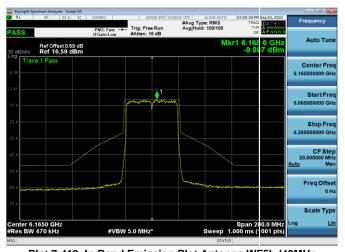
Plot 7-420. In-Band Emission Plot Antenna WF5b (80MHz 802.11ax (UNII Band 5) – Ch. 39, MCS4)



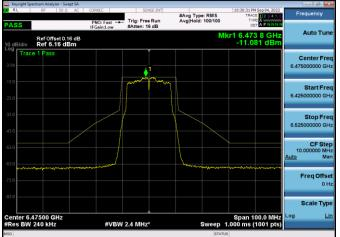
Plot 7-418. In-Band Emission Plot Antenna WF5b (20MHz 802.11ax (UNII Band 5) – Ch. 45, MCS4)



Plot 7-421. In-Band Emission Plot Antenna WF5b (160MHz 802.11ax (UNII Band 5) – Ch. 47, MCS4)



Plot 7-419. In-Band Emission Plot Antenna WF5b (40MHz 802.11ax (UNII Band 5) – Ch. 43, MCS4)



Plot 7-422. In-Band Emission Plot Antenna WF5b (20MHz 802.11a (UNII Band 6) – Ch. 105, MCS4)

FCC ID: BCGA2759 IC: 579C-A2759	element	MEASUREMENT REPORT (CERTIFICATION)	Approved by: Technical Manager
Test Report S/N:	Test Dates:	EUT Type:	Page 132 of 280
1C2205090024-11-R2.BCG	05/27/2022 - 9/26/2022	Tablet Device	Page 132 01 260