


Report No.: TMTN2201000126NR

APPENDIX I SETUP PHOTOS

RADIATED EMISSION MEASUREMENT SETUP

Below 1GHz





Page: 81 / 98 Rev.: 00



Report No.: TMTN2201000126NR

Page: 82 / 98 Rev.: 00






Report No.: TMTN2201000126NR

Page: 83 / 98 Rev.: 00





This document cannot be reproduced except in full, without prior written approval of the Company. 本報告未經本公司書面許可,不可部份複製。




Report No.: TMTN2201000126NR

Page: 84 / 98 Rev.: 00



RF CONDUCTED SETUP






Page: 85 / 98 Rev.: 00

Report No.: TMTN2201000126NR

CONDUCTED EMISSION SUREMENT SETUP

MODE: LINE







Page: 86 / 98 Rev.: 00

Report No.: TMTN2201000126NR

CONDUCTED EMISSION SUREMENT SETUP

MODE: PHONO

