
# 11. Appendixes

#### **11.1.Photos and Ports Location**

Photograph Reference Number	Title
PHT/001	Test configuration for the measurement of SAR Lab
PHT/002	Back Tilt 0mm
PHT/003	Back 0mm
PHT/004	Front 0mm
PHT/005	Edge Right 0mm
PHT/006	Front View of Radiated DUT
PHT/007	Back View of Radiated DUT
PHT/008	Front View of Conducted DUT
PHT/009	Back View of Conducted DUT
PHT/010	Mouse + AC Power Plug + HDMI cable
PHT/011	Antenna Schematics

## PHT/001: Test configuration for the measurement of SAR Lab




Page 33 of 62

## PHT/002: Back Tilt 0mm




PHT/003: Back 0mm



Page 35 of 62

PHT/004: Front 0mm



Page 36 of 62

# PHT/005: Edge Right 0mm



#### PHT/006: Front View of Radiated DUT



Page 38 of 62

## PHT/007: Back View of Radiated DUT



#### PHT/008: Front View of Conducted DUT



#### PHT/009: back View of Conducted DUT



Page 41 of 62

# PHT/010: Mouse + AC Power Plug + HDMI cable



Page 42 of 62

PHT/011: Antenna Schematics

