## **TEST PHOTOGRAPHS** 18.

See following Attached Pages for setup photographs.

FCC ID: ZNFK300TM	HAC (RF EMISSIONS) TEST REPORT		LG	Approved by: Quality Manager	
Filename:	Test Dates:	DUT Type:		Daga 70 of 01	
1M2002250026-09-R1.ZNF	03/09/2020 - 03/12/2020	Portable Handset		Page 79 of 81	




Figure 18-1 Ear Reference Point HAC Phantom Alignment




Figure 18-2 HAC Phantom Plane Alignment

FCC ID: ZNFK300TM	HAC (RF EMISSIONS) TEST REPORT		① LG	Approved by: Quality Manager
Filename:	Test Dates:	DUT Type:		Dags 90 of 94
1M2002250026-09-R1.ZNF	03/09/2020 - 03/12/2020	Portable Handset		Page 80 of 81

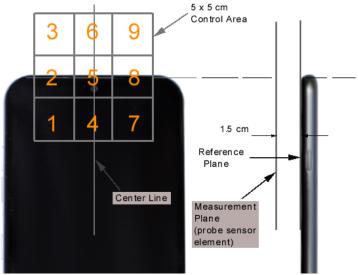


Figure 18-3 5x5 Scan grid above WD (Acoustic-Centered Scan Area pictured)



Figure 18-4 E-Field WD Scan overlay (T-coil Centered Scan Area pictured)

FCC ID: ZNFK300TM	HAC (RF EMISSIONS) TEST REPORT		① LG	Approved by: Quality Manager
Filename:	Test Dates:	DUT Type:		Dags 01 of 01
1M2002250026-09-R1.ZNF	03/09/2020 - 03/12/2020	Portable Handset		Page 81 of 81