


Maximum Peak Output Power Measurement Setup






Conducted Emissions at Antenna Terminal Setup




AC Conducted Emissions Measurement (Front View) Setup




AC Conducted Emissions Measurement (Rear View) Setup



Radiated Emissions Measurement (30-1000 MHz) (Front View) Setup



Radiated Emissions Measurement (30-1000 MHz) (Rear View) Setup



Radiated Emissions Measurement (1-26.5 GHz) (Front View) Setup



Radiated Emissions Measurement (1-26.5 GHz) (Rear View) Setup