

JQA File No. : KL80140007 Issue Date : April 25, 2014 Model No. : SH-06F FCC ID : APYHRO00208

Standard : CFR 47 FCC Rules and Regulations Part 15


Page 29 of 30

7.6 Test Setup (Photographs)


7.6.1 AC Powerline Conducted Emission

Not Applicable

7.6.2 Radiated Emission



-X-axis-






JQA File No. : KL80140007 Issue Date : April 25, 2014 Model No. : SH-06F FCC ID : APYHRO00208

Standard : CFR 47 FCC Rules and Regulations Part 15

Page 30 of 30



-Z-axis-

Photograph present configuration with maximum emission The EUT position of the maximum emission is Y-axis.