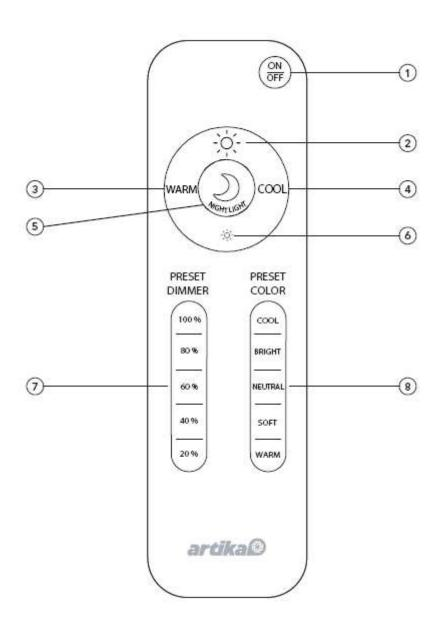
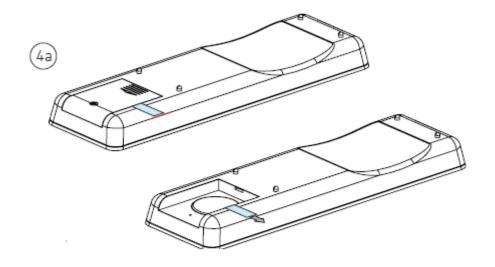
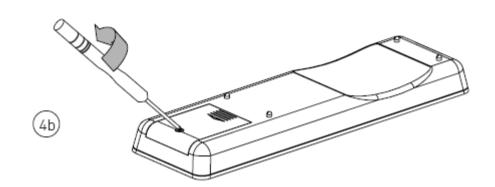
## **Explanatory Memorandum**

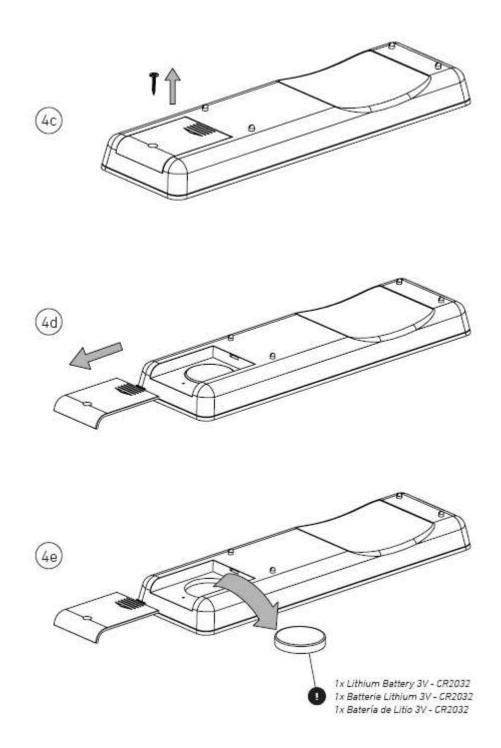
1. Schematic diagram of appearance and keys of remote control











## 2. Description of operation function:

- 1 Turn on and off light
- (2) Increases light intensity
- 3 Gradually reduces light temperature
- 4 Gradually increases the light temperature
- 5 Minimizes light color temperature and intensity
- 6 Decreases light intensity
- Quick adjustment of the light intensity
- 8 Quick adjustment of the light colour temperature

- Allume et éteint la lumière
- 2 Augmente l'intensité lumineuse
- Réduit graduellement la température lumineuse
- 4 Augmente graduellement la température lumineuse
- 5 Réduit au minimum la température et intensité de la couleur de la lumière
- 6 Réduit l'intensité lumineuse
- 7 Ajustement rapide de l'intensité lumineuse
- Ajustement rapide
  de la température de couleur
  de la lumière

- 1) Enciende y apaga la luz
- 2 Aumenta la intensidad luminosa
- Reduce gradualmente la temperatura de la luz
- 4 Aumenta gradualmente la temperatura de la luz
- Minimiza la temperatura e intensidad del color de la luz
- 6 Disminuye la intensidad luminosa
- 7 Ajuste rápido de la intensidad luminosa
- 8 Ajuste rápido de la temperatura del color de la luz

## WARNING / ATTENTION / ADVERTENCIA



Chemical burn hazard. Keep batteries away from children.

Risque de brûlure chimique. Gardez les piles hors de portée des enfants.

Peligro de quemaduras químicas. Mantenga las baterías fuera del alcance de los niños.

## 3. FCC Statement

This equipment has been tested and found to comply with the limits for a Class B digital device, pursuant to part 15 of the FCC Rules. These limits are designed to provide reasonable protection against harmful interference in a residential installation. This equipment generates. uses and can radiate radio frequency energy and, if not installed and used in accordance with the instructions, may cause harmful interference to radio communications. However, there is no guarantee that interference will not occur in a particular installation. If this equipment does cause harmful interference to radio or television reception, which can be determined by turning the equipment off and on, the user is encouraged to try to correct the interference by one or more of the following measures:

- -- Reorient or relocate the receiving antenna.
- -- Increase the separation between the equipment and receiver.
- -- Connect the equipment into an outlet on a circuit different from that to which the receiver is connected.
- -- Consult the dealer or an experienced radio/TV technician for help. Changes or modifications not expressly approved by the party responsible for compliance could void the user's authority to operate the equipment.

This device complies with part 15 of the FCC Rules. Operation is subject to the following two conditions:

(1) This device may not cause harmful interference, and (2) this device must accept any interference received, including interference that may cause undesired operation.