16. TEST SETUP PHOTOGRAPHS

FCC ID: ZNFQ720PS	PCTEST*	HAC (T-COIL) TEST REPORT	(LG	Approved by: Quality Manager
Filename:	Test Dates:	DUT Type:		Page 86 of 88
1M1903140039-11-R1.ZNF	04/03/2019 - 04/17/2019	Portable Handset		

© 2019 PCTEST Engineering Laboratory, Inc.




Figure 16-1 Test Setup for Wireless Device




Figure 16-2 Test Setup for Wireless Device

FCC ID: ZNFQ720PS	PCTEST	HAC (T-COIL) TEST REPORT	LG	Approved by: Quality Manager
Filename:	Test Dates:	DUT Type:		Page 87 of 88
1M1903140039-11-R1.ZNF	04/03/2019 - 04/17/2019	Portable Handset		rage of 01 00

© 2019 PCTEST Engineering Laboratory, Inc.




Figure 16-3
T-Coil Scan Overlay Magnetic Field Distributions

Note: Final measurement locations are indicated by a cursor on the contour plots. The LTE TDD for VoLTE over IMS axial measurement location is indicated by a blue cursor.

FCC ID: ZNFQ720PS	PCTEST*	HAC (T-COIL) TEST REPORT	(LG	Approved by: Quality Manager
Filename:	Test Dates:	DUT Type:		Page 88 of 88
1M1903140039-11-R1.ZNF	04/03/2019 - 04/17/2019	Portable Handset		

© 2019 PCTEST Engineering Laboratory, Inc.