Exhibit 12


Test Setup Photos

SECTION 2.1033(c) (21) Test Setup Photographs

Contain at least one drawing or photograph showing the test set-up for each of the required types of tests applicable to the device for which certification is requested. These drawings or photographs must show enough detail to confirm other information contained in the test report. Any photographs used must be focused originals without glare or dark spots and must clearly show the test configuration used.

Response:

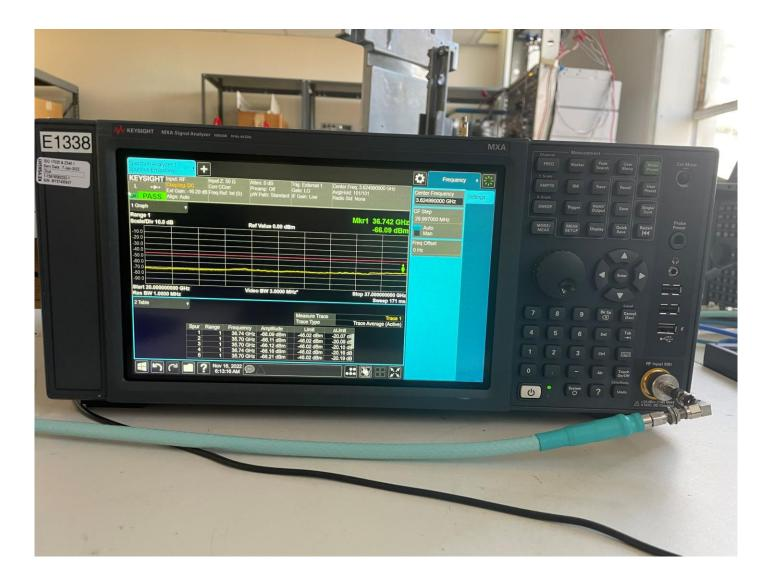
The following Photos show the test setup for the measurements in the Test Report.




PHOTOGRAPH(S) OF EUT ARRANGEMENT DURING OCCUPIED BANDWIDTH/SPURIOUS EMISSIONS TESTING




PHOTOGRAPH(S) OF EUT ARRANGEMENT DURING OCCUPIED BANDWIDTH/SPURIOUS EMISSIONS TESTING



PHOTOGRAPH(S) OF EUT ARRANGEMENT DURING SPURIOUS RADIATED EMISSIONS TESTING



PHOTOGRAPH(S) OF EUT ARRANGEMENT DURING SPURIOUS RADIATED EMISSIONS TESTING



PHOTOGRAPH(S) OF EUT ARRANGEMENT DURING SPURIOUS RADIATED EMISSIONS TESTING

