FCC Part15C & 15E Test Setup Photo


Description: Front View of Conducted Emission Test Setup




Description: Back View of Conducted Emission Test Setup




Description: Radiated Spurious Emission Test Setup for 9kHz ~ 30MHz




Description: Radiated Spurious Emission Test Setup for 30MHz ~ 1GHz



Description: Radiated Spurious Emission Test Setup for 1GHz ~ 18GHz




Description: Radiated Spurious Emission Test Setup for 18GHz ~ 40GHz




ANNEX E SAR TEST SETUP PHOTOS

Right Head Cheek




Right Head Tilt (15°)




Left Head Cheek




Left Head Tilt (15°)




Back Side (0mm)




Back Side (10mm)




Front Side (0mm)



Front Side (10mm)



Left Edge (0mm)



Top Edge (0mm)

