
11. SETUP PHOTOS


ANTENNA PORT CONDUCTED RF MEASUREMENT SETUP

ANTENNA PORT CONDUCTED PHOTO




Page 50 of 56

RADIATED RF MEASUREMENT SETUP (BELOW 1 GHz)



Page 51 of 56

RADIATED RF MEASUREMENT SETUP (ABOVE 1 GHz)




Page 52 of 56

RADIATED RF MEASUREMENT SETUP FOR PORTABLE CONFIGURATION

X-AXIS PHOTO




Y-AXIS PHOTO




Page 53 of 56

Z-AXIS PHOTO



Page 54 of 56
UL LLC FORM NO: 03-EM-F00858
12 Laboratory Dr., RTP, NC 27709 TEL: (919) 549-1400
This report shall not be reproduced except in full, without the written approval of UL LLC.

POWERLINE CONDUCTED EMISSIONS MEASUREMENT SETUP





Page 55 of 56

END OF REPORT

UL LLC FORM NO: 03-EM-F00858 12 Laboratory Dr., RTP, NC 27709 TEL: (919) 549-1400 *This report shall not be reproduced except in full, without the written approval of UL LLC.*

Page 56 of 56